

APPLICATION FOR OSHPD PREAPPROVAL

OFFICE OF STATEWIDE HEALTH PLANNING AND DEVELOPMENT FACILITIES DEVELOPMENT DIVISION

OF MANUFACTURER'S CERTIFICATION (OPM) APPLICATION #: OPM-0199-13										
OSHPD Preapproval of Manufacturer's Certification (OPM)										
Type: ☐ New ☐ Renewal ☐ Update to Pre-CBC 2013 OPA Number:										
Manufacturer Information										
Manufacturer: Pentair Equipment Protection										
Manufacturer's Technical Representative: Nate Westby										
Mailing Address: 2100 Hoffman Way, Anoka, MN. 55303										
Telephone: _(763) 422-2660										
Product Information										
Product Name: 4-Post Rack OS 1 2 DO										
Product Type: Communication Equipment OPM-0199-13										
Product Model Number: E4SDR19FM45U										
Hoffman Pentair 4-Post open frame LAN rack is designed to hold electronic equipment in communication data centers and telecommunication rooms.										
DATE: 07/15/2015										
Applicant Information										
Applicant Company Name: EASE Co.										
Contact Person: Jonathan Roberson, S.E.										
Mailing Address: 5877 Pine Ave. Suite 210, Chino Hills, CA. 91709										
Telephone: (909) 606-7622 Email: J.Roberson@EASECo.com I hereby agree to reimburse the Office of Statewide Health Planning and Development review fees in accordance with the California Administrative Code, 2013.										
Signature of Applicant: Date: 3/12/15										
Title: Principal Engineer Company Name: EASE Co.										

"Access to Safe, Quality Healthcare Environments that Meet California's Diverse and Dynamic Needs"





OFFICE USE ONLY



OFFICE OF STATEWIDE HEALTH PLANNING AND DEVELOPMENT FACILITIES DEVELOPMENT DIVISION

Registered Design Professional Preparing Engineering Recommendations									
Company Name: EASE Co.									
Name: Jonathan Roberson, S.E. California License Number: S4197									
Mailing Address: 5877 Pine Ave. Suite 210, Chino Hills, CA. 91709									
Telephone: 909-606-7667 Email: J.Roberson@EASECo.com									
OSHPD Special Seismic Certification Preapproval (OSP)									
 Special Seismic Certification is preapproved under OSP- (Separate application for OSP is required) ✓ Special Seismic Certification is not preapproved 									
Certification Method(s)									
Testing in accordance with: Other* (Please Specify):									
*Use of test criteria other than those adopted by the California Building Standards Code, 2013 (CBSC 2013) for component supports and attachments are not permitted. For distribution system, interior partition wall, and suspended ceiling seismic bracings, test criteria other than those adopted in the CBSC 2013 may be used when approved by OSHPD prior to testing. Analysis Experience Data DATE: 07/15/2015 Combination of Testing, Analysis, and/or Experience Data (Please Specify):									
List of Attachments Supporting the Manufacturer's Certification									
 ☐ Test Report ☐ Drawings ☐ Calculations ☐ Manufacturer's Catalog ☐ Other(s) (Please Specify): 									
OFFICE USE ONLY - OSHPD APPROVAL VALID FOR CBC 2013 ONLY									
Signature: Date: 07-15-15 Print Name: William Staehlin Title: SSE Condition of Approval (if applicable):									

"Access to Safe, Quality Healthcare Environments that Meet California's Diverse and Dynamic Needs"

osDpo

STATE OF CALIFORNIA – HEALTH AND HUMAN SERVICES AGENCY OSH-FD-700 (REV 1/24/13)

Page 2 of 2



EQUIPMENT ANCHORAGE & SEISMIC ENGINEERING

5877 Pine Ave, Ste. 210 Chino Hills, CA. 91709 Phn: (909) 606-7622

Office of Statewide Health Planning and Development

PREAPPROVAL OF MANUFACTURER'S CERTIFICATION OPM-0199-13

THIS PREAPPROVAL CONFORMS TO THE 2013 CALIFORNIA BUILDING CODE

MANUFACTURER:

PENTAIR

Sheet: 1 of 9

EQUIPMENT NAME:

4-POST RACK

Date: 6/24/15

GENERAL NOTES

- 1. THIS OSHPD PREAPPROVAL OF MANUFACTURER'S CERTIFICATION (OPM) IS BASED ON THE 2013 CBC. THE DEMANDS (DESIGN FORCES) FOR USE WITH THIS OPM SHALL BE BASED ON THE 2013 CBC
- 2. THIS DOCUMENT MAY ONLY BE USED WITH THE EXPRESS WRITTEN CONSENT OF THE MANUFACTURER LISTED ABOVE FOR THE SPECIFIC PROJECT SITE AND INSTALLATION LOCATION. THIS DOCUMENT IS INVALID WITHOUT SUCH CONSENT.
- 3. THIS PREAPPROVAL CONFORMS TO THE 2013 CALIFORNIA BUILDING CODE WHERE SDS IS NOT GREATER THAN 1.50 & 2.20: SEE DETAILS FOR APPLICABILITY.
- 4. FORCES PER ASCE 7-10 SECTION 13.3.1, EQUATIONS 13.3-1, 13.3-2 & 13.3-3, WHERE SDS = 1.50, a_p = 2.5, I_p = 1.5, R_p = 6.0, z/h = 0 AT CONCRETE SLAB. SEE FOLLOWING SHEETS FOR Ω_0 WHERE SDS = 2.20, a_p = 2.5, I_p = 1.5, R_p = 6.0, z/h <1 AT CONCRETE SLAB ON METAL DECK. SEE FOLLOWING SHEETS FOR Ω_0
- 5. THIS PREAPPROVAL COVERS ONLY THE SUPPORTS AND ATTACHMENTS OF THE EQUIPMENT TO THE STRUCTURE.
- 6. ALL DESIGN FORCES SHOWN ON THE DRAWINGS ARE FACTORED LOADS THAT SHALL BE USED FOR STRENGTH DESIGN.
- 7. CONCRETE SLAB ON METAL DECK DETAIL VALID FOR DEMANDS SHOWN AT ANY ELEVATION IN THE BUILDING. (i.e. z/h < 1)
- 8. CONCRETE SLAB ON GRADE DETAIL VALID FOR DEMANDS SHOWN AT ANY ELEVATION BELOW GRADE. (i.e. z/h = 0)

9. RESPONSIBILITIES OF THE STRUCTURAL ENGINEER OF RECORD OF THE BUILDING

- A. PROVIDE SUPPORTING STRUCTURE TO SUPPORT WEIGHTS AND FORCES SHOWN IN ADDITION TO ALL OTHER LOADS.
- B. VERIFY THAT THE INSTALLATION IS IN CONFORMANCE WITH THE 2013 CBC AND WITH THE DETAILS, MATERIAL AND GAGE OF THE UNIT WHERE ATTACHMENTS ARE MADE AGREE WITH THE INFORMATION SHOWN ON THE PREAPPROVAL DOCUMENTS.
- C. VERIFY THAT PROJECT SPECIFIC VALUES OF SDS & z/h RESULT IN SEISMIC FORCES (Eh, Ev) THAT DO NOT EXCEED THE VALUES ON THE DETAILS.
- D. VERIFY THAT THE CONCRETE SLAB TO WHICH THE EQUIPMENT IS ANCHORED MEETS THE REQUIREMENTS OF THE APPLICABLE ICC ESR.
- E. VERIFY THAT THE ANCHORS ARE AN ADEQUATE DISTANCE FROM ANY SLAB EDGES OR OPENINGS (SEE TYPICAL DETAIL ON SHEET 2).
- F. VERIFY THAT ALL NEW OR EXISTING ANCHORS ARE AN ADEQUATE DISTANCE FROM THE UNIT ATTACHMENTS AND CHECK FOR INTERACTION WHERE OTHER ANCHORS ARE WITHIN 18" OR 6hef FROM THIS UNIT'S ANCHORS.
- G. EQUIPMENT MANUFACTURER MUST DESIGN UNIT TO MAKE C.G. <= THAN THE C.G. HEIGHT DIMENSION SHOWN ON DRAWINGS.
- H. ALL HOLES THRU STEEL FOR BOLTS SHALL BE STANDARD HOLE SIZE PER ANSI/AISC 360-10 TABLE J3.3.



PENTAIR

4-POST RACK

EQUIPMENT ANCHORAGE & SEISMIC ENGINEERING

www.EquipmentAnchorage.com

JOB NO. 11-1461

2

DATE 6/24/15

9 SHEETS

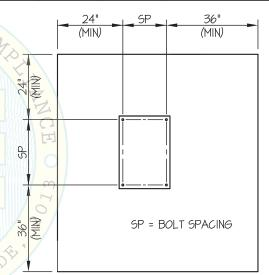
10. EXPANSION ANCHORS:

A. ATTACHMENT IS TO BE MADE WITH THE ANCHORS LISTED BELOW AND INSTALLED AS DESCRIBED IN THE CORRESPONDING ICC REPORT.

Anchor Diameter	Concrete Type	Min. f'c (psi)	Anchor Type	ICC Report No.	Min. Embed.	Min. Spacing	Min. Edge Dist.	Min. Conc. Thickness	Torque Test	Direct Tension
3/8"	Sand Light Weight	3000	Hilti Kwik Bolt TZ	ESR-1917	2"	N/A	N/A	See Sheet 8 of 9	25 FT-LB	1186 lb
5/8"	Normal Weight	3000	Hilti Kwik Bolt TZ	ESR-1917	3-1/8"	12"	24"	5"	60 FT-LB	3135 lb
5/8"	Normal Weight	3000	Hilti Kwik Bolt TZ	ESR-1917	4"	12"	24"	6"	60 FT-LB	4540 lb

- 1.) MAINTAIN FULL THREAD ENGAGEMENT FOR NUT & WASHER.
- B. THIS PREAPPROVAL ALLOWS FOR UP TO A MAXIMUM OF 2 ADJACENT CONCRETE SLAB EDGES, 24" AWAY MINIMUM (i.e. CORNER). SEE ADJACENT DETAIL FOR ADDITIONAL MINIMUM ALLOWABLE CONCRETE EDGE DISTANCES.
- C. TESTING OF EXPANSION ANCHORS PER 2013 CBC, 1913A.7: 13

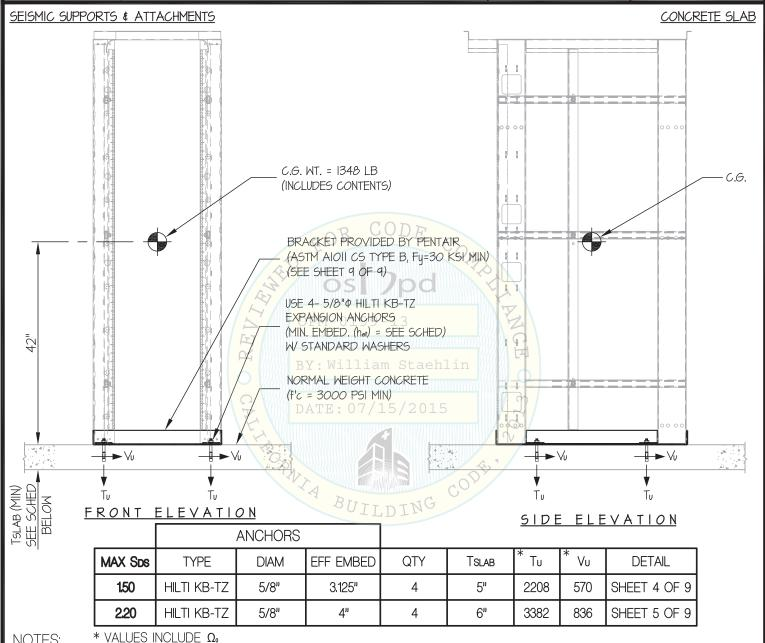
 TESTING SHALL BE DONE IN THE PRESENCE OF THE SPECIAL INSPECTOR AND A REPORT OF THE TEST RESULTS SHALL BE SUBMITTED TO OSHPD
 - (i) AFTER AT LEAST 24 HOURS HAVE ELAPSED SINCE INSTALLATION, DIRECT PULL TENSION TEST OR TORQUE TEST AT LEAST 50% OF THE ANCHORS.
 - (ii) ACCEPTANCE CRITERIA:
 - DIRECT TENSION TEST: THE ANCHOR SHOULD HAVE NO
 OBSERVABLE MOVEMENT AT THE TEST LOAD, A PRACTICAL WAY
 TO DETERMINE OBSERVABLE MOVEMENT IS THAT THE WASHER
 BECOMES LOOSE.
 - TORQUE TEST: THE APPLICABLE TORQUE MUST BE ACHIEVED WITHIN THE FOLLOWING LIMITS: WEDGE TYPE: 1/2 TURN OF THE NUT
 - (iii) IF ANY ANCHOR FAILS, TEST ALL ANCHORS.
- 11. BOLTS THROUGH CONCRETE ON METAL DECK
 - A. BOLTS SHALL BE TORQUED BY 3/4 TURN OF THE NUTS AFTER THE SNUG TIGHT (THE SNUG-TIGHT CONDITION IS DEFINED AS THE TIGHTNESS REQUIRED TO BRING THE CONNECTED PLIES INTO FIRM CONTACT) CONDITION IS ACHIEVED. UNLESS OTHERWISE NOTED.
 - B. THROUGH BOLT HOLES SHALL BE 1/16" LARGER THAN BOLT SIZE (HOLE SIZE = BOLT SIZE + 1/16) FOR CONCRETE.
 - C. THROUGH-BOLTS IN CONCRETE SHALL RECEIVE SPECIAL INSPECTION AND TESTING (THROUGH BOLTS WITH STEEL TO STEEL CONNECTION IN TENSION DO NOT REQUIRE TENSION TESTING) IN ACCORDANCE WITH REQUIREMENTS FOR POST-INSTALLED ANCHORS.



TYPICAL CONCRETE EDGE DETAIL



EQUIPMENT ANCHORAGE & SEISMIC ENGINEERING www.EquipmentAnchorage.com DES. J. ROBERSON **PENTAIR** 11-1461 JOB NO. 4-POST RACK 6/24/15 DATE OF SHEETS



NOTES:

1. FORCES ARE DETERMINED PER 2013 CALIFORNIA BUILDING CODE AND ASCE 7-10 STRENGTH DESIGN IS USED. (ap = 2.5, lp = 1.5, Rp = 6.0, Ω_0 = 2.5, z/h = 0)

2. CENTER OF GRAVITY (C.G.) AND WEIGHT ARE THE GOVERNING PARAMETERS FOR DESIGN. THIS PREAPPROVAL ENCOMPASSES ALL WEIGHTS UP TO THE MAXIMUM WEIGHT SHOWN.

3. STRUCTURAL ENGINEER OF RECORD FOR THE BUILDING SHALL PROVIDE. SUPPORT STRUCTURE DESIGNED TO SUPPORT WEIGHTS AND FORCES SHOWN IN COMBINATION WITH ALL OTHER LOADS THAT MAY BE PRESENT.

SEE GENERAL NOTES: SHEETS 1 AND 2

EQUIPMENT ANCHORAGE & SEISMIC ENGINEERING

www.EquipmentAnchorage.com

PENTAIR

DES. J. ROBERSON

11-1461

4

4-POST RACK

DATE 6/24/15

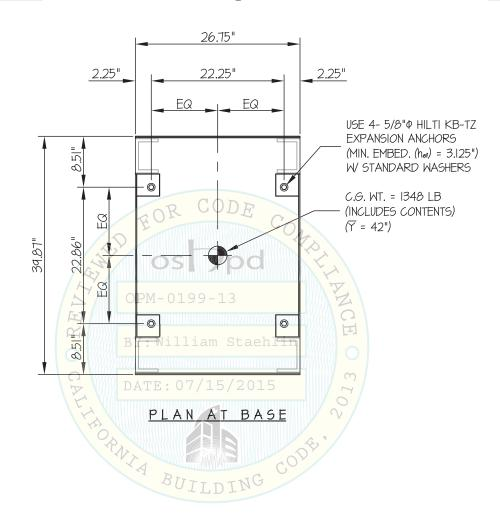
JOB NO.


of 9 sheets

SEISMIC SUPPORTS & ATTACHMENTS

MAX Sps ≤ 1.50

CONCRETE SLAB





EQUIPMENT ANCHORAGE & SEISMIC ENGINEERING

JOB NO.

www.EquipmentAnchorage.com

PENTAIR

DES. J. ROBERSON 11-1461

4-POST RACK

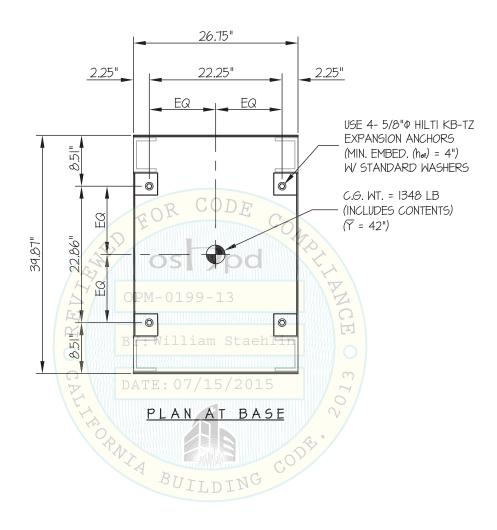
6/24/15 DATE


OF SHEETS

SEISMIC SUPPORTS & ATTACHMENTS

1.50 < MAX Sps < 2.20

CONCRETE SLAB





EQUIPMENT ANCHORAGE & SEISMIC ENGINEERING www.EquipmentAnchorage.com DES. J. ROBERSON **PENTAIR** 11-1461 JOB NO. 4-POST RACK 6/24/15 DATE SHEETS SEISMIC SUPPORTS & ATTACHMENTS CONCRETE SLAB ON METAL DECK C.G. WT. = 1348 LB (INCLUDES CONTENTS) BRACKET PROVIDED BY PENTAIR (ASTM AIOII CS TYPE B, Fy=30 KSI MIN) 1 (SEE SHEET 9 OF 9) OSI /DO USE 4-5/8" (A36) THREADED RODS THRU FLOOR W STANDARD WASHERS (DI N.W. OR SAND L.W. CONC. (3000 PSI MIN.) REFER TO SHEET 8 OF 9 FOR ADDITIONAL DETAILS Tu = 2198 LB/BOLT (MAX)Vu = 556 LB/BOLT (MAX)SIDE ELEVATION FRONT ELEVATION (VALUES DO NOT INCLUDE Ω_0) NOTES: 1. FORCES ARE DETERMINED PER 2013 CALIFORNIA BUILDING CODE AND ASCE 7-10 STRENGTH DESIGN IS USED. (SDS = 2.20, Δp = 2.5, |p| = 1.5, Rp = 6.0, Ω_0 = 2.5, z/h < 1) HORIZONTAL FORCE (En) = 1.65 Wp HORIZONTAL FORCE (Emh) = 4.13 Wp (FOR CONCRETE ANCHORAGE) VERTICAL FORCE (Ev) = 0.44 Wp 2. CENTER OF GRAVITY (C.G.) AND WEIGHT ARE THE GOVERNING PARAMETERS FOR DESIGN. THIS PREAPPROVAL ENCOMPASSES ALL WEIGHTS UP TO THE MAXIMUM WEIGHT SHOWN. No. 4197 3. STRUCTURAL ENGINEER OF RECORD FOR THE BUILDING SHALL PROVIDE EXP. 6-30-2016 SUPPORT STRUCTURE DESIGNED TO SUPPORT WEIGHTS AND FORCES SHOWN IN COMBINATION WITH ALL OTHER LOADS THAT MAY BE PRESENT.

SEE GENERAL NOTES: SHEETS 1 AND 2

EQUIPMENT ANCHORAGE & SEISMIC ENGINEERING

www.EquipmentAnchorage.com

PENTAIR

4-POST RACK

JOB NO. 11-1461

DES. J. ROBERSON

7

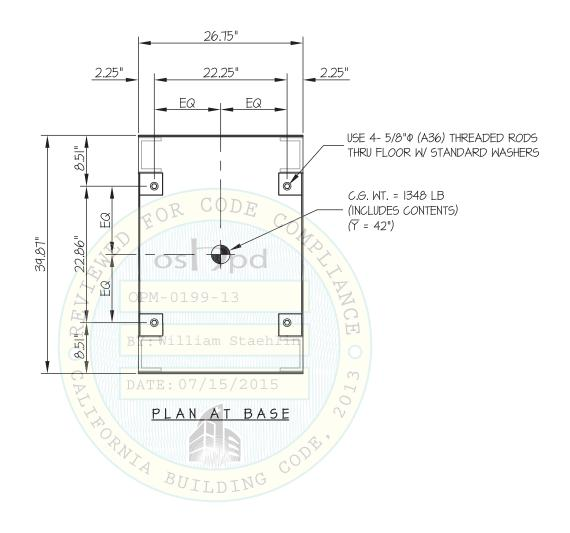
DATE 6/24/15


9 SHEETS

SEISMIC SUPPORTS & ATTACHMENTS

CONCRETE SLAB ON METAL DECK

OF





EQUIPMENT ANCHORAGE & SEISMIC ENGINEERING

www.EquipmentAnchorage.com

PENTAIR

DES. J. ROBERSON

11-1461

8

4-POST RACK

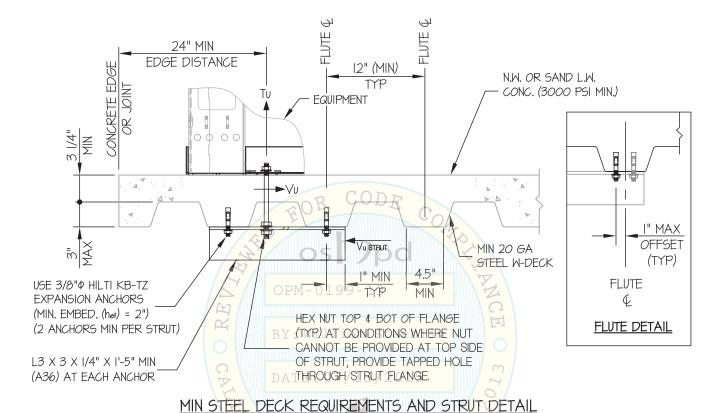
DATE 6/24/15

JOB NO.

of 9 sheets

SEISMIC SUPPORTS & ATTACHMENTS

CONCRETE DETAILS



PNIA BUILDING

No. 4197

EXP. 6-30-2016

S. 6/24/15

PUCTURE

OF CALLEGE

MAN ROBINST

EXP. 6-30-2016

CALLEGE

OF CALLEGE

CA

EQUIPMENT ANCHORAGE & SEISMIC ENGINEERING www.EquipmentAnchorage.com DES. J. ROBERSON **PENTAIR** 11-1461 JOB NO. **4-POST RACK** 6/24/15 DATE OF SHEETS SEISMIC SUPPORTS & ATTACHMENTS BRACKET DETAILS BRACKET PROVIDED BY PENTAIR (ASTM AIOII CS TYPE B, Fy=30 KSI MIN) 4"X4"XI/4" THK (A36) MOUNTING PLATE (PROVIDED BY PENTAIR) (4 PLACES) 22.25" 22.86" SIDE ELEVATION 26.75" 2.25" 22.25" 8.51 WELD WASHER 39.87" 22.86" (4)- 11/16" HOLES 8.51 PLAN No. 4197 EXP. 6-30-2016