

OFFICE OF STATEWIDE HEALTH PLANNING AND DEVELOPMENT **FACILITIES DEVELOPMENT DIVISION**

MAIDAL									
APPLICATION FOR OSHPD PREAPPROVAL OF	OFFICE USE ONLY								
MANUFACTURER'S CERTIFICATION (OPM)	APPLICATION #: OPM-0211								
OSHPD Preapproval of Manufacturer's Certification (OPM)									
Type: New X Renewal/Update									
Manufacturer Information									
Manufacturer: Peerless Industries, Inc.									
Manufacturer's Technical Representative: John Poremba									
Mailing Address: 2300 White Oak Circle, Aurora, IL 60502									
Telephone: (630) 375-6471 Email: JPoremba@peerless-	av.com								
FOR CODE COM									
Product Information OSHPD									
Product Name: UNIVERSAL FLAT & TIL <mark>T W</mark> ALL MOUNTS FOR FLAT TV WEIG	HT UP to 200LBS (37"-75" Displays)								
Product Type: Computer OPM-0211	CH								
Product Model Number: ST650									
General Description: Wall Mount for V <mark>ideo</mark> Monitor									
DATE: 04/02/2021	201								
Applicant Information									
Applicant Company Name: EASE LLC.									
Contact Person: Tiffany Tonn									

Mailing Address: 1515 FAIRVIEW AVE, STE 205, MISSOULA, MT 59801

Telephone: (406) 541-3273 Email: tiffany@easeco.com

Title: Office Manager



"Access to Safe. Quality Healthcare Environments that Meet California's Diverse and Dynamic Needs"

STATE OF CALIFORNIA - HEALTH AND HUMAN SERVICES AGENCY



OFFICE OF STATEWIDE HEALTH PLANNING AND DEVELOPMENT FACILITIES DEVELOPMENT DIVISION

Registered Design Professonal Preparing Engineering Recommendations									
Company Name: EASE									
Name: Jonathan Roberson California License Number: S4197									
Mailing Address: 5877 Pine Ave., Suite 210, Chino Hills, CA 91709									
Telephone: (951) 295-1892 Email: jon@EASECo.com									
OSHPD Special Seismic Certification Preapproval (OSP)									
Special Seismic Certification is preapproved under OSP OSP Number:									
O W CODE									
Certification Method									
Testing in accordance with:									
Other(s) (Please Specify):									
*Use of criteria other than those adopted by the California Building Standards Code, 2019 (CBSC 2019) for component supports and attachments are not permitted. For distribution system, interior partition wall, and suspended ceiling seismic bracings, test criteria other than those adopted in the CBSC 2019 may be used when approved by OSHPD prior to testing.									
X Analysis									
Experience Data DATE: 04/02/2021									
Combination of Testing, Analysis, and/or Experience Data (Please Specify):									
COTÉ COTÉ DE COTE DE COTE DE COTÉ DE COTE DE C									
OSHPD Approval BUILDING									
Date: 4/2/2021									
Name: George Chu Title: Senior Structural Engineer									
Condition of Approval (if applicable):									

"Access to Safe. Quality Healthcare Environments that Meet California's Diverse and Dynamic Needs"





STATE OF CALIFORNIA – HEALTH AND HUMAN SERVICES AGENCY



5877 Pine Ave, Ste. 210 Chino Hills, CA. 91709 Phn: (909) 606-7622

Office of Statewide Health Planning and Development
PREAPPROVAL OF MANUFACTURER'S CERTIFICATION
OPM-0211

THIS PREAPPROVAL CONFORMS TO THE 2019 CALIFORNIA BUILDING CODE

MANUFACTURER:

PEERLESS INDUSTRIES, INC.

Sheet: 1 of 8 Date: 4/2/21

EQUIPMENT NAME:


UNIVERSAL FLAT AND TILT WALL MOUNT

GENERAL NOTES

- 1. THIS OSHPD PREAPPROVAL OF MANUFACTURER'S CERTIFICATION (OPM) IS BASED ON THE 2019 CBC. THE DEMANDS (DESIGN FORCES) FOR USE WITH THIS OPM SHALL BE BASED ON THE 2019 CBC
- 2. THIS DOCUMENT MAY ONLY BE USED WITH THE EXPRESS WRITTEN CONSENT OF THE MANUFACTURER LISTED ABOVE FOR THE SPECIFIC PROJECT SITE AND INSTALLATION LOCATION. THIS DOCUMENT IS INVALID WITHOUT SUCH CONSENT.
- 3. THIS PREAPPROVAL CONFORMS TO THE 2019 CALIFORNIA BUILDING CODE WHERE SDS IS NOT GREATER THAN 1.80 & 2.00.
- 4. FORCES PER ASCE 7-16 SECTION 13.3.1, EQUATIONS 13.3-1, 13.3-2 & 13.3-3,
 - WHERE SDS = 1.80 a_p = 1.0, I_p = 1.5, R_p = 1.5, z/h < 1 CONCRETE WALL. SEE FOLLOWING SHEETS FOR Ω_0
 - WHERE SDS = 2.00 a_p = 1.0, l_p = 1.5, R_p = 1.5, z/h < 1 CONCRETE WALL. SEE FOLLOWING SHEETS FOR Ω_0
- 5. THIS PREAPPROVAL COVERS ONLY THE SUPPORTS AND ATTACHMENTS OF THE EQUIPMENT TO THE STRUCTURE.
- ALL DESIGN FORCES SHOWN ON THE DRAWINGS ARE FACTORED LOADS THAT SHALL BE USED FOR STRENGTH DESIGN.
- 7. SHEET METAL SCREWS SHALL BE TEKS SCREWS BY ITW BUILDEX (ICC ESR-1976).
- 8. CONCRETE WALL DETAIL VALID FOR DEMANDS SHOWN AT ANY ELEVATION. (i.e. z/h < 1)

9. RESPONSIBILITIES OF THE STRUCTURAL ENGINEER OF RECORD OF THE BUILDING

- A. PROVIDE SUPPORTING STRUCTURE TO SUPPORT WEIGHTS AND FORCES SHOWN IN ADDITION TO ALL OTHER LOADS.
- B. VERIFY THAT THE INSTALLATION IS IN CONFORMANCE WITH THE 2019 CBC AND WITH THE DETAILS, MATERIAL AND GAGE OF THE UNIT WHERE ATTACHMENTS ARE MADE AGREE WITH THE INFORMATION SHOWN ON THE PREAPPROVAL DOCUMENTS.
- C. VERIFY THAT PROJECT SPECIFIC VALUES OF SDS & z/h RESULT IN SEISMIC FORCES (Eh, Ev) THAT DO NOT EXCEED THE VALUES ON THE DETAILS.
- D. VERIFY THAT THE CONCRETE WALL TO WHICH THE EQUIPMENT IS ANCHORED MEETS THE REQUIREMENTS OF THE APPLICABLE ICC ESR REPORT AND THIS OPM.
- E. VERIFY THAT THE ANCHORS ARE AN ADEQUATE DISTANCE FROM ANY CONCRETE WALL EDGES OR OPENINGS (SEE TYPICAL DETAIL ON SHEET 2).
- F. VERIFY THAT ALL NEW OR EXISTING ANCHORS ARE AN ADEQUATE DISTANCE FROM THE UNIT ATTACHMENTS AND CHECK FOR INTERACTION WHERE OTHER ANCHORS ARE WITHIN 18" OR 6hef FROM THIS UNIT'S ANCHORS.
- G. DESIGN BACKING BARS, STUDS, ETC. WHICH THE UNITS ARE ATTACHED TO AS NOTED ON THE DRAWINGS.



www.EquipmentAnchorage.com

OF

PÉERLESS INDUSTRIES, INC.

UNIVERSAL FLAT AND TILT WALL MOUNT FOR FLAT TV WEIGHT UP TO 175 LB

DES. J. ROBERSON

JOB NO. 11-2035

DATE 4/2/21

2

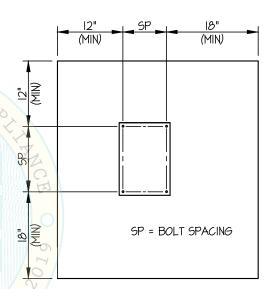
SHEETS

10. SCREW ANCHORS:

A. ATTACHMENT IS TO BE MADE WITH THE ANCHORS LISTED BELOW AND INSTALLED AS DESCRIBED IN THE CORRESPONDING ICC REPORT.

Anchor Diameter	Concrete Type	Min. f'c (psi)	Anchor Type	ICC Report No.	Min. Embed.	Min. Spacing	Min. Edge Dist.	Min. Conc. Thickness	Torque Test	Direct Tension
1/4"	Normal Weight	3000	Hilti Kwik HUS	ESR-3027	1.92"	3,5"	12"	6"	N/A	779 lb

- B. THIS PREAPPROVAL ALLOWS FOR UP TO A MAXIMUM OF 2 ADJACENT CONCRETE SLAB EDGES, 12" AWAY MINIMUM (i.e. CORNER). SEE ADJACENT DETAIL FOR ADDITIONAL MINIMUM ALLOWABLE CONCRETE EDGE DISTANCES.
- C. TESTING AND SPECIAL INSPECTION OF SCREW ANCHORS SHALL
 BE PERFORMED BY AN APPROVED INDEPENDENT AGENCY
 EMPLOYED BY THE FACILITY OWNER PER CBC 1704A & 1910A.5
 AND CAC 7-149. ALL REPORTS SHALL BE SENT TO THE INSPECTOR
 OF RECORD, OWNER AND THE ARCHITECT OR ENGINEER IN
 RESPONSIBLE CHARGE.
 - (i) AFTER AT LEAST 24 HOURS HAVE ELAPSED SINCE INSTALLATION, DIRECT PULL TENSION TEST AT LEAST 50% OF THE ANCHORS.
 - (ii) ACCEPTANCE CRITERIA:
 - DIRECT TENSION TEST: THE ANCHOR SHOULD HAVE NO
 OBSERVABLE MOVEMENT AT THE TEST LOAD. A PRACTICAL WAY
 TO DETERMINE OBSERVABLE MOVEMENT IS THAT THE WASHER
 BECOMES LOOSE.
 - (iii) IF ANY ANCHOR FAILS, TEST ALL ANCHORS.
- D. AVOID DAMAGING EXISTING STEEL REINFORCING IN CONCRETE WALL WHEN INSTALLING CONCRETE SCREW ANCHORS



TYPICAL CONCRETE EDGE DETAIL



www.EquipmentAnchorage.com

OF

PÉERLESS INDUSTRIES, INC.

UNIVERSAL FLAT AND TILT WALL MOUNT FOR FLAT TV WEIGHT UP TO 175 LB

DES. J. ROBERSON
JOB NO. 11-2035

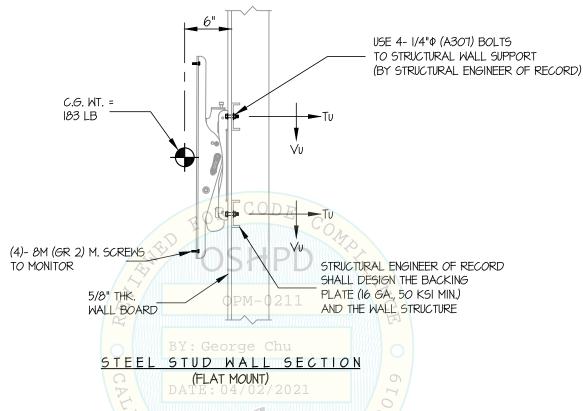
DATE 4/2/21

3

8 SHEETS

SEISMIC SUPPORTS & ATTACHMENTS

<u>MALL MOUNTED</u>



NOTES:

1. FORCES ARE DETERMINED PER 2019 CALIFORNIA BUILDING CODE AND ASCE 7-16

STRENGTH DESIGN IS USED. (SDS = 2.00, 2p = 1.0, 1p = 1.5, 2p = 1.5, 2p

HORIZONTAL FORCE (Eh) = 2.40 WpUII.DING HORIZONTAL FORCE (Emh) = 4.80 Wp (FOR CONCRETE ANCHORAGE) VERTICAL FORCE (Ev) = 0.40 Wp

- 2. CENTER OF GRAVITY (C.G.) AND WEIGHT ARE THE GOVERNING PARAMETERS FOR DESIGN. THIS PREAPPROVAL ENCOMPASSES ALL WEIGHTS UP TO THE MAXIMUM WEIGHT SHOWN.
- 3. STRUCTURAL ENGINEER OF RECORD FOR THE BUILDING SHALL PROVIDE SUPPORT STRUCTURE DESIGNED TO SUPPORT WEIGHTS AND FORCES SHOWN IN COMBINATION WITH ALL OTHER LOADS THAT MAY BE PRESENT.
- 4. MODEL NUMBERS: SF640, SF650, SF660, ST640, ST650 & ST660.
- 5. SEE GENERAL NOTES: SHEETS 1 AND 2.



www.EquipmentAnchorage.com

PÉFRLESS INDUSTRIES, INC.

UNIVERSAL FLAT AND TILT WALL MOUNT FOR FLAT TV WEIGHT UP TO 175 LB

DES. J. ROBERSON

JOB NO. 11-2035

DATE 4/2/21

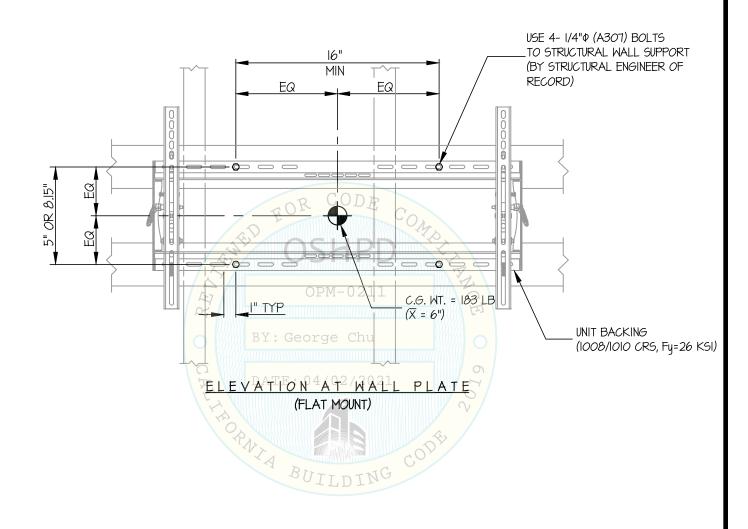
SHEET

4

of 8 SHEETS

SEISMIC SUPPORTS & ATTACHMENTS

WALL MOUNTED





EQUIPMENT ANCHORAGE & SEISMIC ENGINEERING www.EquipmentAnchorage.com

PÉERLESS INDUSTRIES, INC.

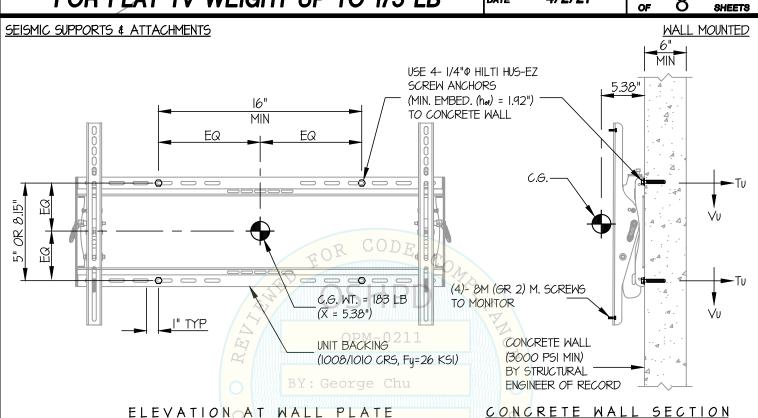
UNIVERSAL FLAT AND TILT WALL MOUNT FOR FLAT TV WEIGHT UP TO 175 LB

SHEET DES. J. ROBERSON

11-2035 JOB NO.

DATE

4/2/21



(FLAT MOUNT CONCRETE OPTION) 02/2021

CONCRETE WALL SECTION



www.EquipmentAnchorage.com

PÉFRLE\$S INDUSTRIES, INC.

UNIVERSAL FLAT AND TILT WALL MOUNT FOR FLAT TV WEIGHT UP TO 175 LB

DES. J. ROBERSON

JOB NO. 11-2035

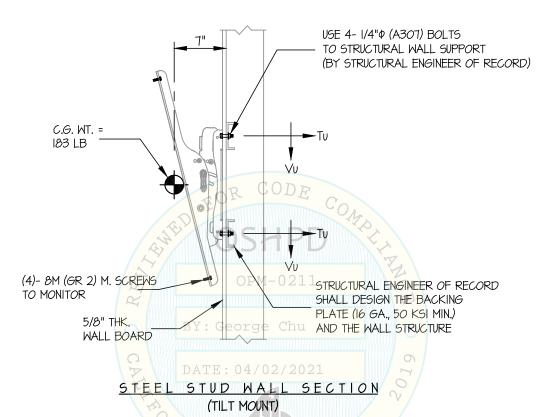
DATE 4/2/21

SHEET 6

8 SHEETS

SEISMIC SUPPORTS & ATTACHMENTS

<u>MALL MOUNTED</u>



NOTES:

1. FORCES ARE DETERMINED PER 2019 CALIFORNIA BUILDING CODE AND ASCE 7-16.

STRENGTH DESIGN IS USED. (SDS = 1.80, Δp = 1.0, |p| = 1.5, Rp = 1.5, Ω_0 = 2.0, $z/h \le 1$)

HORIZONTAL FORCE (En) = 2.16 Wp

HORIZONTAL FORCE (Emh) = 4.32 Wp (FOR CONCRETE ANCHORAGE)

VERTICAL FORCE (Ev) = 0.36 Wp

- 2. CENTER OF GRAVITY (C.G.) AND WEIGHT ARE THE GOVERNING PARAMETERS FOR DESIGN. THIS PREAPPROVAL ENCOMPASSES ALL WEIGHTS UP TO THE MAXIMUM WEIGHT SHOWN.
- 3. STRUCTURAL ENGINEER OF RECORD FOR THE BUILDING SHALL PROVIDE SUPPORT STRUCTURE DESIGNED TO SUPPORT WEIGHTS AND FORCES SHOWN IN COMBINATION WITH ALL OTHER LOADS THAT MAY BE PRESENT.
- 4. MODEL NUMBERS: SF640, SF650, SF660, ST640, ST650 & ST660.
- 5. SEE GENERAL NOTES: SHEETS 1 AND 2.



www.EquipmentAnchorage.com

OF

PÉFRLESS INDUSTRIES, INC.

UNIVERSAL FLAT AND TILT WALL MOUNT FOR FLAT TV WEIGHT UP TO 175 LB

DES. J. ROBERSON

JOB NO. 11-2035

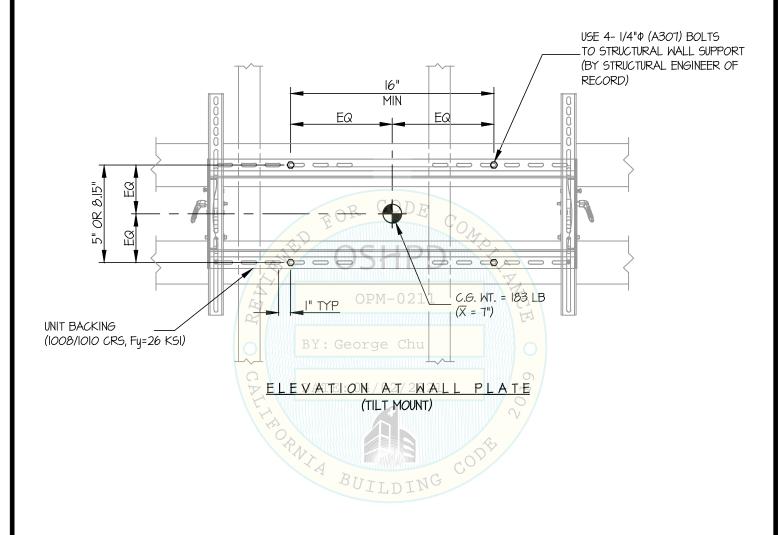
DATE 4/2/21


SHEET

8 SHEETS

SEISMIC SUPPORTS & ATTACHMENTS

WALL MOUNTED





www.EquipmentAnchorage.com

PÉERLESS INDUSTRIES, INC.

UNIVERSAL FLAT AND TILT WALL MOUNT FOR FLAT TV WEIGHT UP TO 175 LB

DES. J. ROBERSON

11-2035 JOB NO.

4/2/21 DATE

SHEET

SHEETS

