

## DEPARTMENT OF HEALTH CARE ACCESS AND INFORMATION FACILITIES DEVELOPMENT DIVISION

APPLICATION FOR HCAI PREAPPROVAL OF	OFFICE USE ONLY APPLICATION #: OPM-0338						
MANUFACTURER'S CERTIFICATION (OPM)							
HCAI Preapproval of Manufacturer's Certification (OPM)							
Type: New X Renewal/Update							
Manufacturer Information							
Manufacturer: Advanced Sterilization Products							
Manufacturer's Technical Representative: Curtis Felt							
Mailing Address: 33 Technology Drive, Irvne, CA 92618							
Telephone: (949) 507-6186 Email: curtis.felt@asp.com							
Product Information	Z						
Product Name: STERRAD 100NX STERILIZER OPM-0338							
Product Type: Other Mechanical and Electrical Components							
Product Model Number: STERRAD 100NX BY: Mohammad Aliaari	0						
General Description: Low temperature sterilizer for medical instruments							
PATE. 07/01/2022	2010						
Applicant Information	<u> </u>						
Applicant Company Name: EASE LLC.							
Contact Person: Tiffany Tonn							
Mailing Address: 1515 FAIRVIEW AVE, STE 205, MISSOULA, MT 59801							

"Access to Safe, Quality Healthcare Environments that Meet California's Diverse and Dynamic Needs"





Telephone: (406) 541-3273

Title: Office Manager

Email: tiffany@easeco.com



## DEPARTMENT OF HEALTH CARE ACCESS AND INFORMATION FACILITIES DEVELOPMENT DIVISION

Registered Design Professonal Preparing Engineering Recommendations					
Company Name: EASE					
Name: Jonathan Roberson California License Number: S4197					
Mailing Address: 5877 Pine Ave., Suite 210, Chino Hills, CA 91709					
Telephone:         (951) 295-1892         Email:         jon@EASECo.com					
HCAI Special Seismic Certification Preapproval (OSP)					
Special Seismic Certification is preapproved under OSP OSP Number:					
an CODE a					
Certification Method					
Testing in accordance with: ICC-ES AC156 FM 1950-16					
Other(s) (Please Specify):					
*Use of criteria other than those adopted by the California Building Standards Code, 2019 (CBSC 2019) for component supports and attachments are not permitted. For distribution system, interior partition wall, and suspended ceiling seismic bracings, test criteria other than those adopted in the CBSC 2019 may be used when approved by HCAI prior to testing.					
X Analysis					
Experience Data  CDATE: 07/01/2022					
Combination of Testing, Analysis, and/or Experience Data (Please Specify):					
COSE.					
HCAI Approval					
Date: 7/1/2022					
Name: Mohammad Aliaari Title: Senior Structural Engineer					
Condition of Approval (if applicable):					

"Access to Safe, Quality Healthcare Environments that Meet California's Diverse and Dynamic Needs"







5877 Pine Ave. Ste. 210 Chino Hills, CA. 91709 Phn: (909) 606-7622

The Department of Health Care Access and Information PREAPPROVAL OF MANUFACTURER'S CERTIFICATION **OPM-0338** 

THIS PREAPPROVAL CONFORMS TO THE 2019 CALIFORNIA BUILDING CODE

MANUFACTURER:

ADVANCED STERILIZATION PRODUCTS

STERRAD 100NX STERILIZER **EQUIPMENT NAME:** 

Sheet: 1 of 11

Date: 6/16/22

#### **GENERAL NOTES**

- 1. THIS HCAI PREAPPROVAL OF MANUFACTURER'S CERTIFICATION (OPM) IS BASED ON THE 2019 CBC. THE DEMANDS (DESIGN FORCES) FOR USE WITH THIS OPM SHALL BE BASED ON THE 2019 CBC
- 2. THIS DOCUMENT MAY ONLY BE USED WITH THE EXPRESS WRITTEN CONSENT OF THE MANUFACTURER LISTED ABOVE FOR THE SPECIFIC PROJECT SITE AND INSTALLATION LOCATION. THIS DOCUMENT IS INVALID WITHOUT SUCH CONSENT.
- 3. THIS PREAPPROVAL CONFORMS TO THE 2019 CALIFORNIA BUILDING CODE WHERE SDS IS NOT GREATER THAN 1.00 & 2.20. OPM-0338 SEE DETAIL FOR APPLICABILITY / >
- 4. FORCES PER ASCE 7-16 SECTION 13.3.1, EQUATIONS 13.3-1, 13.3-2 & 13.3-3,


WHERE SDS = 1.00  $a_D$  = 1.0,  $I_D$  = 1.5,  $R_D$  = 1.5, Z/h = 0 AT CONCRETE SLAB & Z/h < 1 AT CONCRETE SLAB ON METAL DECK. SEE FOLLOWING SHEETS FOR  $\Omega_0$ 

WHERE SDS = 2.20,  $\mathbf{a}_p$  = 1.0,  $\mathbf{I}_p$  = 1.5,  $\mathbf{z}_p$  = 1.5,  $\mathbf{z}_p$  = 1.5,  $\mathbf{z}_p$  = 0 AT CONCRETE SLAB &  $\mathbf{z}_p$  < 1 AT CONCRETE SLAB ON METAL DECK. SEE FOLLOWING SHEETS FOR  $\Omega_0$ 

- THIS PREAPPROVAL COVERS ONLY THE SUPPORTS AND ATTACHMENTS OF THE EQUIPMENT TO THE STRUCTURE.
- 6. ALL DESIGN FORCES SHOWN ON THE DRAWINGS ARE FACTORED LOADS THAT SHALL BE USED FOR STRENGTH DESIGN.
- 7. CONCRETE SLAB ON METAL DECK DETAIL VALID FOR DEMANDS SHOWN AT ANY ELEVATION IN THE BUILDING. (i.e. z/h < 1)
- 8. CONCRETE SLAB DETAIL VALID FOR DEMANDS SHOWN AT OR BELOW GRADE. (i.e. z/h = 0)

#### 9. RESPONSIBILITIES OF THE STRUCTURAL ENGINEER OF RECORD OF THE BUILDING

- A. PROVIDE SUPPORTING STRUCTURE TO SUPPORT WEIGHTS AND FORCES SHOWN IN ADDITION TO ALL OTHER LOADS.
- B. VERIFY THAT THE INSTALLATION IS IN CONFORMANCE WITH THE 2019 CBC AND WITH THE DETAILS. MATERIAL AND GAGE OF THE UNIT WHERE ATTACHMENTS ARE MADE AGREE WITH THE INFORMATION SHOWN ON THE PREAPPROVAL DOCUMENTS.
- C. VERIFY THAT PROJECT SPECIFIC VALUES OF SDS & Z/h RESULT IN SEISMIC FORCES (Eh, Ev ) THAT DO NOT EXCEED THE VALUES ON THE DETAILS.
- D. VERIFY THAT THE CONCRETE SLAB TO WHICH THE EQUIPMENT IS ANCHORED MEETS THI REQUIREMENTS OF THE APPLICABLE ICC ESR REPORT, AND THIS OPM.
- E. VERIFY THAT THE ANCHORS ARE AN ADEQUATE DISTANCE FROM ANY SLAB EDGES OR OPENINGS (SEE TYPICAL DETAIL ON SHEET 2).
- F. VERIFY THAT ALL NEW OR EXISTING ANCHORS ARE AN ADEQUATE DISTANCE FROM THE UNIT ATTACHMENTS AND CHECK FOR INTERACTION WHERE OTHER ANCHORS ARE WITHIN 18" OR 6hef FROM THIS UNIT'S ANCHORS.



www.EquipmentAnchorage.com

### ADVANCED STERILIZATION PRODUCTS

### STERRAD 100NX STERILIZER

DES. J. ROBERSON

**JOB NO.** 11-2206

DATE 6/16/22

SHEET 2

11 <sub>SHEETS</sub>

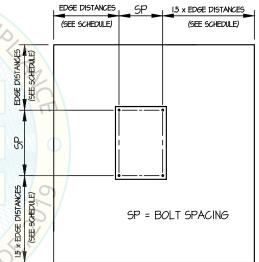
#### 10. EXPANSION ANCHORS:

A. ATTACHMENT IS TO BE MADE WITH THE ANCHORS LISTED BELOW AND INSTALLED AS DESCRIBED IN THE CORRESPONDING ICC REPORT.

Anchor Diameter	Concrete Type	Min. f'c (psi)	Anchor Type	ICC Report No.	Min. Embed.	Min. Spacing	Min. Edge Dist.	Min. Conc. Thickness	Torque Test	Direct Tension Test
3/8"	Sand Light Weight	3000	Hilti Kwik Bolt TZ2	ESR-4266	2"	6.75"	12"	See Detail "A"	30 FT-LB	N/A
1/2"	Normal Weight	3000	Hilti Kwik Bolt TZ2	ESR-4266	2"	8"	14"	4"	50 FT-LB	1983 lb
1/2"	Normal Weight	3000	Hilti Kwik Bolt TZ2	ESR-4266	3.25"	12"	21"	6"	50 FT-LB	3325 lb

- B. THIS PREAPPROVAL ALLOWS FOR UP TO A MAXIMUM OF 2 ADJACENT CONCRETE SLAB EDGES, 14" & 21" AWAY MINIMUM (i.e. CORNER).

  SEE ADJACENT DETAIL FOR ADDITIONAL MINIMUM ALLOWABLE CONCRETE EDGE DISTANCES.
- C. TESTING AND SPECIAL INSPECTION OF EXPANSION ANCHORS SHALL
  BE PERFORMED BY AN APPROVED INDEPENDENT AGENCY
  EMPLOYED BY THE FACILITY OWNER PER CBC 1704A & 1910A.5
  AND CAC 7-149. ALL REPORTS SHALL BE SENT TO THE INSPECTOR
  OF RECORD, OWNER AND THE ARCHITECT OR ENGINEER IN
  RESPONSIBLE CHARGE.
  - (i) AFTER AT LEAST 24 HOURS HAVE ELAPSED SINCE INSTALLATION, 2022 DIRECT PULL TENSION TEST OR TORQUE TEST AT LEAST 50% OF THE ANCHORS.
  - (ii) ACCEPTANCE CRITERIA:
    - DIRECT TENSION TEST: THE ANCHOR SHOULD HAVE NO
       OBSERVABLE MOVEMENT AT THE TEST LOAD. A PRACTICAL WAY
       TO DETERMINE OBSERVABLE MOVEMENT IS THAT THE WASHER
       BECOMES LOOSE.
    - TORQUE TEST: THE APPLICABLE TORQUE MUST BE ACHIEVED WITHIN THE FOLLOWING LIMITS: WEDGE TYPE: 1/2 TURN OF THE NUT
  - (iii) IF ANY ANCHOR FAILS, TEST ALL ANCHORS.
- D. AVOID DAMAGING EXISTING STEEL REINFORCING IN CONCRETE SLAB WHEN INSTALLING CONCRETE EXPANSION ANCHORS.
- E. PROVIDE FOR FULL THREAD ENGAGEMENT OF NUT & WASHER.
- 11. BOLTS THROUGH CONCRETE ON METAL DECK
  - A. BOLTS SHALL BE TORQUED BY 3/4 TURN OF THE NUTS AFTER THE SNUG TIGHT (THE SNUG-TIGHT CONDITION IS DEFINED AS THE TIGHTNESS REQUIRED TO BRING THE CONNECTED PLIES INTO FIRM CONTACT) CONDITION IS ACHIEVED, UNLESS OTHERWISE NOTED.
  - B. THROUGH BOLT HOLES SHALL BE 1/16" LARGER THAN BOLT SIZE (HOLE SIZE = BOLT SIZE + 1/16) FOR CONCRETE.
  - C. THROUGH-BOLTS IN CONCRETE SHALL RECEIVE SPECIAL INSPECTION AND TESTING (THROUGH BOLTS WITH STEEL TO STEEL CONNECTION IN TENSION DO NOT REQUIRE TENSION TESTING) IN ACCORDANCE WITH REQUIREMENTS FOR POST-INSTALLED ANCHORS.



TYPICAL CONCRETE EDGE DETAIL (SLAB ON GRADE ONLY)



www.EquipmentAnchorage.com

### ADVANCED STERILIZATION PRODUCTS

### STERRAD 100NX STERILIZER

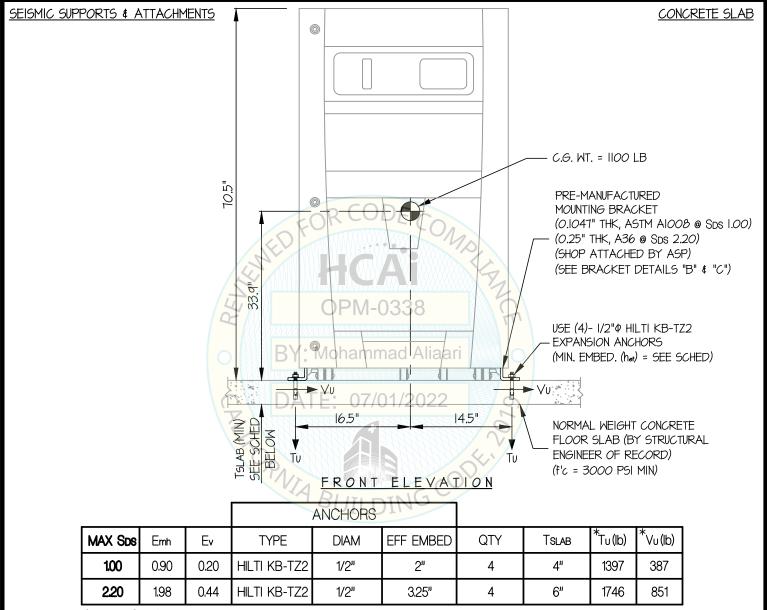
DES. J. ROBERSON

**JOB NO.** 11-2206

DATE 6/16/22

SHEET 3

OF 11 SHEETS



\* VALUES INCLUDE  $\Omega_{0}$ 

#### NOTES:

1. FORCES ARE DETERMINED PER 2019 CALIFORNIA BUILDING CODE AND ASCE 7-16.

STRENGTH DESIGN IS USED. (ap = 1.0, lp = 1.5, Rp = 1.5,  $\Omega_0$  = 2.0, z/h = 0)

2. CENTER OF GRAVITY (C.G.) AND WEIGHT ARE THE GOVERNING PARAMETERS FOR DESIGN, THIS PREAPPROVAL ENCOMPASSES ALL WEIGHTS UP TO THE MAXIMUM WEIGHT SHOWN.

3. STRUCTURAL ENGINEER OF RECORD FOR THE BUILDING SHALL PROVIDE SUPPORT STRUCTURE DESIGNED TO SUPPORT WEIGHTS AND FORCES SHOWN IN COMBINATION WITH ALL OTHER LOADS THAT MAY BE PRESENT.

1. SEE GENERAL NOTES: SHEETS 1 AND 2.



# EASE

#### **EQUIPMENT ANCHORAGE & SEISMIC ENGINEERING**

www.EquipmentAnchorage.com

## ADVANCED STERILIZATION PRODUCTS

DES. J. ROBERSON

11-2206

4

SHEET

STERRAD 100NX STERILIZER

DATE 6/16/22

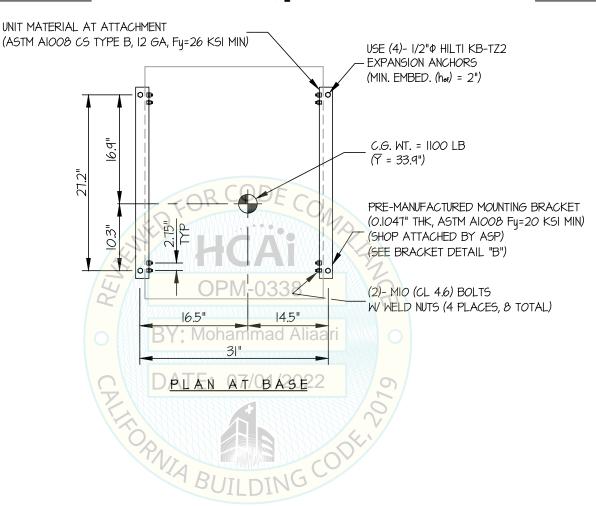
JOB NO.

OF 11 SHEETS

SEISMIC SUPPORTS & ATTACHMENTS

MAX Sps ≤ I.OO

CONCRETE SLAB





www.EquipmentAnchorage.com

## ADVANCED STERILIZATION PRODUCTS

DES. J. ROBERSON

11-2206 JOB NO.

DATE

6/16/22

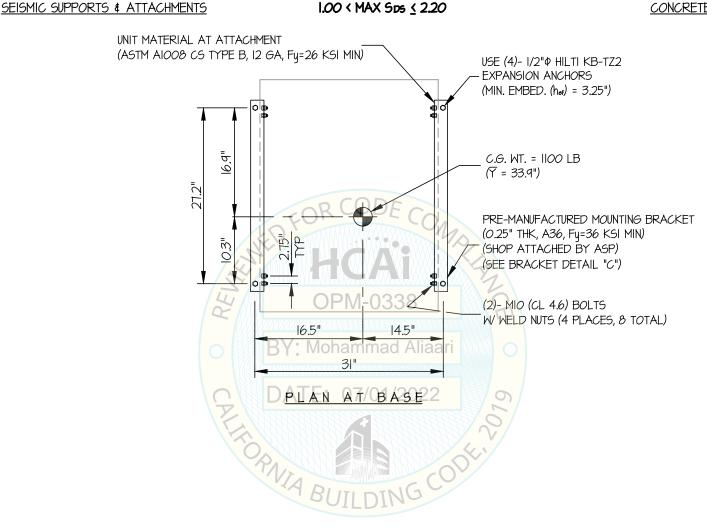
OF SHEETS

SHEET

STERRAD 100NX STERILIZER

1.00 < MAX Sps < 2.20

CONCRETE SLAB





www.EquipmentAnchorage.com

### ADVANCED STERILIZATION PRODUCTS

STERRAD 100NX STERILIZER

DES. J. ROBERSON

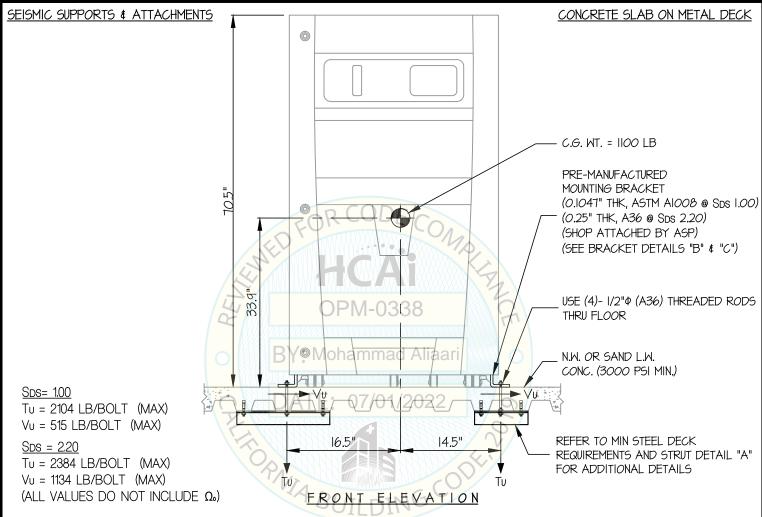
**JOB NO.** 11-2206

DATE 6/16/22

SHEET

O

OF 11 SHEETS



#### NOTES:

1. FORCES ARE DETERMINED PER 2019 CALIFORNIA BUILDING CODE AND ASCE 7-16.

STRENGTH DESIGN IS USED. (ap = 1.0, lp = 1.5, Rp = 1.5,  $\Omega_0$  = 2.0, z/h  $\leq$  1)

Sds	1.00	2.20
HORIZONTAL FORCE (Eh)	1.20 Wp	2.64 Wp
HORIZONTAL FORCE (Emh)	2.40 Wp	5.28 Wp
VERTICAL FORCE (Ev)	0.20 Wp	0.44 Wp

(Emh = Eh x  $\Omega_0$ ; FOR CONCRETE ANCHORAGE)

2. CENTER OF GRAVITY (C.G.) AND WEIGHT ARE THE GOVERNING PARAMETERS FOR DESIGN. THIS PREAPPROVAL ENCOMPASSES ALL WEIGHTS UP TO THE MAXIMUM WEIGHT SHOWN.

3. STRUCTURAL ENGINEER OF RECORD FOR THE BUILDING SHALL PROVIDE SUPPORT STRUCTURE DESIGNED TO SUPPORT WEIGHTS AND FORCES SHOWN IN COMBINATION WITH ALL OTHER LOADS THAT MAY BE PRESENT.

4. SEE GENERAL NOTES: SHEETS 1 AND 2.



www.EquipmentAnchorage.com

## ADVANCED STERILIZATION PRODUCTS

DES. J. ROBERSON

6/16/22

11-2206 JOB NO.

DATE

SHEET

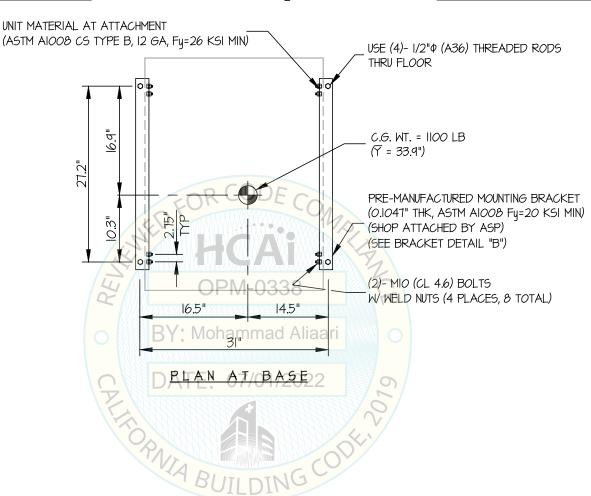
SHEETS

### STERRAD 100NX STERILIZER

SEISMIC SUPPORTS & ATTACHMENTS

MAX Sps ≤ 1.00

CONCRETE SLAB ON METAL DECK





www.EquipmentAnchorage.com

### ADVANCED STERILIZATION PRODUCTS

DES. J. ROBERSON

6/16/22

JOB NO.

DATE

11-2206

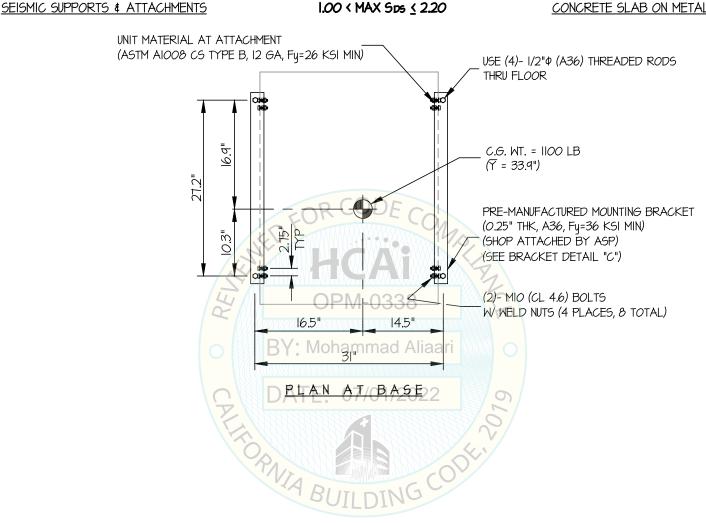
SHEET


SHEETS

### STERRAD 100NX STERILIZER

1.00 < MAX Sps ≤ 2.20

CONCRETE SLAB ON METAL DECK





# EASE

### **EQUIPMENT ANCHORAGE & SEISMIC ENGINEERING**

www.EquipmentAnchorage.com

## ADVANCED STERILIZATION PRODUCTS

DES. J. ROBERSON

11-2206

9

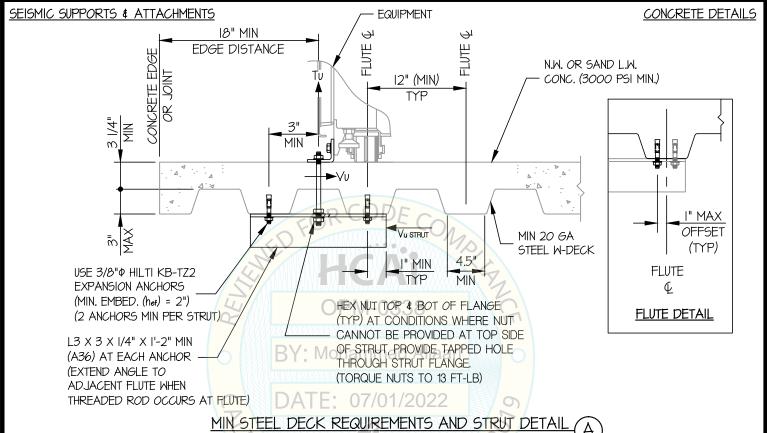
SHEET


STERRAD 100NX STERILIZER

DATE 6/16/22

JOB NO.

OF 11 SHEETS





www.EquipmentAnchorage.com

## ADVANCED STERILIZATION PRODUCTS

DES. J. ROBERSON

11-2206 JOB NO.

SHEET

STERRAD 100NX STERILIZER

6/16/22 DATE SHEETS SEISMIC SUPPORTS & ATTACHMENTS MAX Sps ≤ 1.00 BRACKET DETAILS 0.51" 1.38" <u>|</u>.44" 27.2" FRONT SIDE 0.512"Φ HOLE BRACKET DETAILS (B BRACKET BY ASP 0.1047" THK, ASTM A1008 (Fy=20 KSI MIN) PLAN No. 4197 EXP. 6-30-2024

www.EquipmentAnchorage.com

## ADVANCED STERILIZATION PRODUCTS

JOB NO. STERRAD 100NX STERILIZER

DES. J. ROBERSON

11-2206

6/16/22 DATE

SHEET

