

DEPARTMENT OF HEALTH CARE ACCESS AND INFORMATION OFFICE OF STATEWIDE HOSPITAL PLANNING AND DEVELOPMENT

	APPLICATION FOR HCAI PREAPPROVAL OF MANUFACTURER'S CERTIFICATION (OPM)
Ì	

OFFICE USE ONLY

APPLICATION #: OPM-0498

,
HCAI Preapproval of Manufacturer's Certification (OPM)
Type: New X Renewal/Update
Manufacturer Information
Manufacturer: Belimed, Inc
Manufacturer's Technical Representative: Jay Upchurch
Mailing Address: 8351 Palmetto Commerce Parkway, Suite 10, Ladson, SC 29456
Telephone: (843) 216-7424 Email: jay.upchurch@belimed.com
Product Information
Product Name: WD 750 WASHER/DISINFECTOR OPM-0498
Product Type: Washer/Disinfector
Product Model Number: WD 750 O BY: Timothy Piland
General Description: Washer/Disinfector for the cleaning and disinfection of medical devices and accessories.
P DATE: 04/02/2024
Applicant Information
Applicant Company Name: Belimed, Inc
Contact Person: Jay Upchurch
Mailing Address: 8351 Palmetto Commerce Parkway, Suite 10, Ladson, SC 29456
Telephone: (843) 216-7424 Email: jay.upchurch@belimed.com
Title: Product Manager

"A healthier California where all receive equitable, affordable, and quality health care"



STATE OF CALIFORNIA - HEALTH AND HUMAN SERVICES AGENCY



DEPARTMENT OF HEALTH CARE ACCESS AND INFORMATION OFFICE OF STATEWIDE HOSPITAL PLANNING AND DEVELOPMENT

Registered Design Professonal Preparing Engineering Recommendations
Company Name: ISAT SEISMIC BRACING
Name: Deep Shah California License Number: S5867
Mailing Address: 14848 Northam Street, La Mirada, CA 90638
Telephone: (714) 523-1771 Email: dshah@isatsb.com
HOALOwer's Losiansia Cartification Programment (OCP)
HCAI Special Seismic Certification Preapproval (OSP)
Special Seismic Certification is preapproved under OSP OSP Number:
FOR CODE CO
Certification Method
Testing in accordance with:
Other(s) (Please Specify):
*Use of criteria other than those adopted by the California Building Standards Code, 2019 (CBSC 2019) for component supports and attachments are not permitted. For distribution system, interior partition wall, and suspended ceiling seismic bracings, test criteria other than those adopted in the CBSC 2019 may be used when approved by HCAI prior to testing.
X Analysis
Experience Data DATE: 04/02/2024
Combination of Testing, Analysis, and/or Experience Data (Please Specify):
CODE.
HCAI Approval
Date: 4/2/2024
Name: Timothy Piland Title: Senior Structural Engineer
Condition of Approval (if applicable):

"A healthier California where all receive equitable, affordable, and quality health care"

HCAi

STATE OF CALIFORNIA - HEALTH AND HUMAN SERVICES AGENCY



Submittal Documents

OSHPD OPM-0498

OPM-0498

ATTACHMENT OPM DRAWINGS WD750 STERILIZERS

BELIMED

ISAT 14848 Northam Street, La Mirada, CA 90638 877-999-4728

FILE NO.: CLT-0618-045

FILE NO.. CL1-0010-043

REV 2

03/22/2024

S 5867



OSHPD OPM-0498

DRAWING INDEX

INDEX

Cover Page	BY: Timothy Piland	рi
Index Page		p ii
General Notes	P DATE: 04/02/2024	p 1
Attachment Notes		p 2
Attachment Layout Plar	1 WD 750L	р3
Attachment Layout Plar	1 WD 750M	p 4
Attachment Layout Plar	1 WD 750S	p 5
Equipment Anchorage a	at Grade	p 6
Equipment Anchorage a	at Elevated Slabs	p 7
Dimensions and Attach	ment Forces	p 8
Brackets		p 9

FILE NO.: CLT-0618-045 "Empowered by Experience" Index Rev 2

OSHPD OPM-0498

MANUFACTURE: BELIMED EQUIPMENT TYPE: STERILIZER

GENERAL NOTES

- 1. THIS OSHPD PREAPPROVAL OF MANUFACTURER'S CERTIFICATION (OPM) IS BASED ON THE CBC 2019.) THE DEMAND (DESIGN FORCES) FOR USE WITH THIS OPM SHALL BE BASED ON THE CBC 2019.)
- 2. SEISMIC CRITERIA USED: $S_{DS} = 2.50 I_P = 1.5 ap = 1.0 Rp = 1.5$ (OTHER EQUIPMENT) FOR z/h = 0.0 FpH = 1.13 AND FOR z/h <= 1.0 FpH = 3.00 AND FpV = 0.50.
- 3. SUPPORT AND ATTACHMENT FORCES ARE DETERMINED USING ASCL(7-16) CHAPTER 13 "SEISMIC DESIGN REQUIREMENTS FOR NONSTRUCTURAL COMPONENTS". AN OVERSTRENGTH FACTOR $\Omega 0 = 1.5$ IS USED FOR CONCRETE ANCHORAGE FORCES PER CBC 2019 SECTION 1617A, 1.23.) LOADS SHOWN ARE STRENGTH DESIGN LOADS PER CBC 2019 SECTION 1605A.2.)
- 4. THIS PREAPPROVAL COVERS ONLY THE SUPPORTS AND ATTACHMENTS OF THE EQUIPMENT TO THE STRUCTURE.
- 5. STEEL MATERIALS: PLATE 304 STAINLESS STEEL BY MANUFACTURER (Fy=30.0 KSI PER ASTM A240 TYPE 304), ALL THREAD ROD ASTM F593 CW1 304 STAINLESS STEEL FOR BOLTS AT ELEVATED FLOORS, ANGLE ASTM A35 (Fu=58KSI) HOT DIPPED GALVANIZED.
- 6. CONCRETE SLABS:
 - a. FOR ELEVATED SOLID CONCRETE SLABS: 6" MINIMUM THICKNESS OF NORMAL WEIGHT CONCRETE WITH 3000 PSI MINIMUM STRENGTH.
 - b. METAL DECK: 3" DEEP COMPOSITE STEEL DECK, 20 GAGE MINIMUM, 4 1/2" MINIMUM BOTTOM FLUTE WIDTH AND MINIMUM FLUTE SPACING OF 12", WITH 3 1/4" SAND LIGHT WEIGHT OR NORMAL WEIGHT CONCRETE COVER AT 3000 PSI MINIMUM STRENGTH.
 - c. FOR SLAB ON GRADE: 6" THICKNESS NORMAL WEIGHT CONCRETE AT 3000 PSI MINIMUM STRENGTH.
- 7. (POST-ĬNSTĂLLED ČONČREŤE ĂNCHORS: HILŤI KWIK BOLŤ TŽ2 (ESŘ-4266) SŤAĬNLESS ŠTĚEĽ 5/8" ĎIĂMĚTĚŘ X 4" ĚFFEČTÍVE (EMBEDMENT. DRILL 11/16" DIAMETER X 4 3/4" MINIMUM DEEP HOLE; CLEAN HOLE PER MANUFACTURER'S INSTRUCTIONS. FOR (ANCHORS INTO THE SOFFIT OF THE METAL DECK USE HILTI KWIK BOLT TZ2 (ESR-4266) 1/2" DIAMETER X 4" HOLE DEPTH, 3 1/4" (EFFECTIVE EMBEDMENT WITH 1" MAXIMUM OFFSET FROM THE CENTER OF THE METAL DECK FLUTE. BOTH ARE SUPPLIED BY (INSTALLATION CONTRACTOR.
- 8. EXERCISE DUE CARE WHEN DRILLING POST-INSTALLED ANCHORS TO AVOID DAMAGING CONCRETE REINFORCEMENT OR TENDONS.

OPM-0498 BELIMED WD750 STERILIZER GENERAL NOTES



A Division of Tomarco Contractor Specialties

International Seismic Application Technology
14848 Northam Street, La Mirada, CA 90638

877-999-4728 www.isatsb.com



DRAWN BY: WVJ **DATE:** 06/26/18

REVISED BY: ML DATE: 03/20/24 REV NO: 2

SCALE N.T.S.

PAGE GEN NOTES

OSHPD OPM-0498

MANUFACTURE: BELIMED **EQUIPMENT TYPE: STERILIZER**

ATTACHMENT NOTES:

- 1. THIS OSHPD PREAPPROVAL OF MANUFACTURER'S CERTIFICATION (OPM) IS BASED ON THE CBC (2019. THE DEMAND (DESIGN FORCES) FOR USE WITH THIS OPM SHALL BE BASED ON THE CBC 2019.
- 2. PERIODIC SPECIAL INSPECTION PER CB6 2019 SECTION 1705A AND TABLE 1705A.3 INCLUDING VERIFICATION OF ANCHOR TYPE, ANCHOR DIMENSIONS, CONCRETE TYPE, CONCRETE COMPRESSIVE STRENGTH, ANCHOR SPACING, EDGE DISTANCES, CONCRETE MEMBER THICKNESS, HOLE DIMENSIONS, ANCHOR EMBEDMENT AND ADHERENCE TO THE MANUFACTURER'S PRINTED INSTALLATION INSTRUCTIONS. IN ADDITION, FOLLOW THE PROVISIONS OF THE 2019 CALIFORNIA BUILDING CODE SECTION 1910A.5.5 TORQUE CONTROLLED POST-INSTALLED ANCHORS - TEST USING A CALIBRATED TORQUE WRENCH; 60 FOOT-POUNDS TORQUE FOR 5/8" ANCHORS AND 40 FOOT-POUNDS FOR 1/2" ANCHORS SHALL BE ACHIEVED WITHIN ONE-HALF TURN OF THE NUT. TEST 50% OF THE ANCHORS FOR EACH PIECE OF EQUIPMENT. IF ANY ANCHOR FAILS TEST ALL ANCHORS. REPORT OF TEST RESULTS ARE TO BE SUBMITTED TO THE ENFORCEMENT AGENCY. THE SEOR SHALL PROVIDE REMEDIAL ANCHORAGE DETAILS IN THE EVENT THAT AN ANCHOR FAILS TO MEET THE TEST REQUIREMENTS. FOR THROUGH BOLTS MARK THE NUT LOCATION AT SNUG TIGHT CONDITION. INSPECTOR IS TO VERIFY 3/4 TURN.
- 3. Strength design was used for anchor force calculations including Ω 0 per aci 318-14 where required for ATTACHMENT TO CONCRETE.
- 4. PROVIDE FOR FULL THREAD ENGAGEMENT OF THE NUT AND WASHER.

RESPONSIBILITIES OF THE STRUCTURAL ENGINEER OF RECORD

- 1. CONFIRM THE MATERIAL PROPERTIES AND THICKNESS OF THE CONCRETE SLAB TO WHICH THE EQUIPMENT IS ATTACHED MEETS THE REQUIREMENTS OF THIS OPM. PV-0498
- 2. PROVIDE A PLAN FOR INSPECTION OF SUPPORTS AND ATTACHMENTS AND VERIFY ITS IMPLEMENTATION.
- 3. CONFIRM THE SPECIFIED MINIMUM CONCRETE EDGE DISTANCES ARE MAINTAINED BASED ON THE ACTUAL EQUIPMENT LOCATION. VERIFY THAT EXISTING OR NEW ANCHORS ARE AN ADEQUATE DISTANCE FROM THIS UNIT'S ATTACHMENT.
- 4. VERIFY THAT THE EXISTING STRUCTURE IS ADEQUATE FOR THE IMPOSED DEAD, LATERAL AND TENSION FORCES SHOWN IN ADDITION TO ALL OTHER LOADS.
- 5. VERIFY THAT THE INSTALLATION IS IN CONFORMANCE WITH CBC 2019 AND WITH THE OPM-0498 DETAILS INCLUDING MATERIALS AND DIMENSIONS OF THE SUPPORT WHERE THE ATTACHMENTS ARE MADE AGREE WITH THE INFORMATION SHOWN.
- 6. VERIFY THAT THE PROJECT SPECIFIC Sps AND z/h VALUES RESULT IN SEISMIC FORCES (Eh AND EV) DO NOT EXCEED THE VALUES SHOWN IN THESE DETAILS.

OPM-0498 BELIMED WD750 STERILIZER ATTACHMENT NOTES



International Seismic Application Technology 14848 Northam Street, La Mirada, CA 90638 877-999-4728 www.isatsb.com




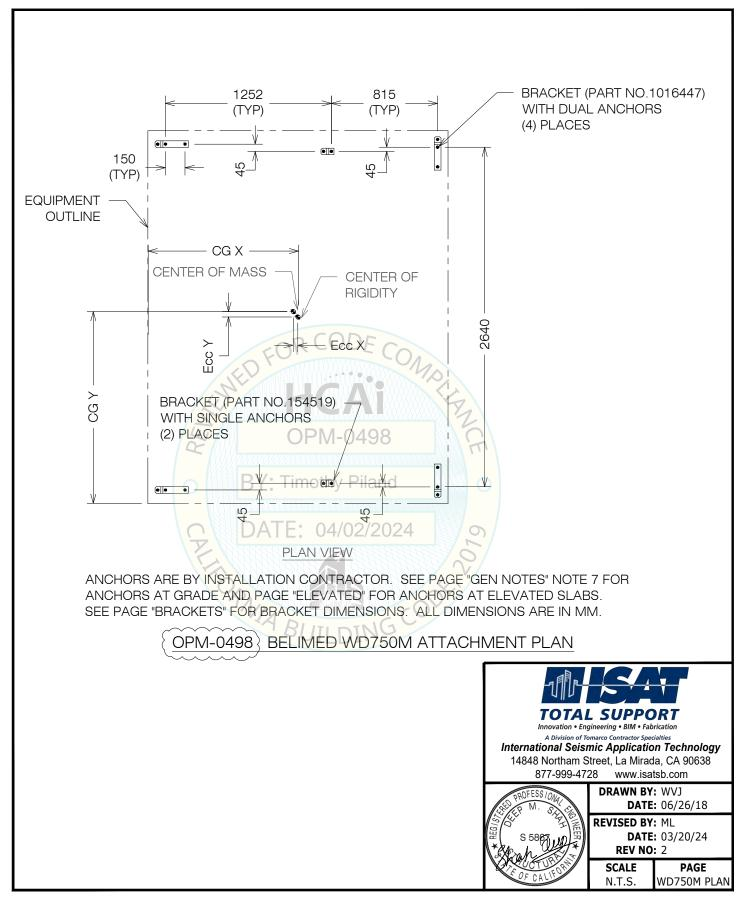
DRAWN BY: WV] **DATE:** 06/26/18


REVISED BY: ML **DATE:** 03/20/24 REV NO: 2


SCALE N.T.S.

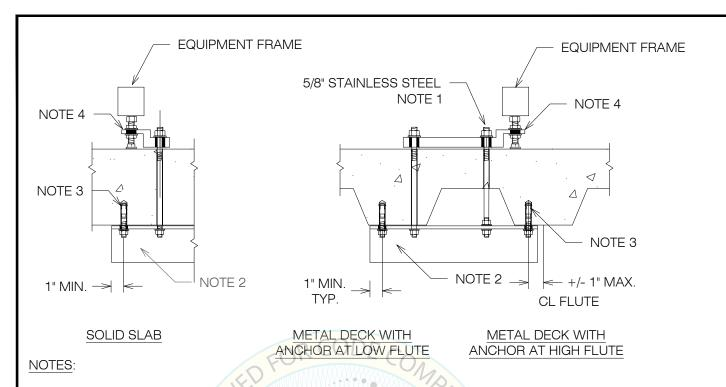
PAGE ATTACHMENT











- 1. DRILL 11/16" HOLE IN THE CONCRETE SLAB TO RECEIVE THE 5/8" ASTM F593 CW1 304 STAINLESS STEEL RODS WITH MATCHING WASHERS AND NUTS. BOLT SHALL BE TORQUED BY 3/4 TURN OF THE NUTS AFTER SNUG TIGHT (THE SNUG TIGHT CONDITION DEFINED AS THE TIGHTNESS REQUIRED TO BRING THE CONNECTED PLIES INTO FIRM CONTACT) CONDITION IS ACHIEVED, UNLESS NOTED OTHERWISE. THROUGH BOLTS IN CONCRETE SHALL RECEIVE SPECIAL INSPECTION AND TESTING (THROUGH BOLTS WITH STEEL TO STEEL CONNECTION IN TENSION DO NOT REQUIRE TENSION TESTING) IN ACCORDANCE WITH REQUIREMENTS FOR POST-INSTALLED ANCHORS!
- 2. SUPPLEMENTAL ANGLE SHALL BE L3x3x1/4 ASTM A36. DRILL 11/16" HOLES IN ANGLE FOR EQUIPMENT BOLTS. FOR LOCATIONS WHERE A TOP NUT CANNOT BE INSTALLED, DRILL AND TAP THE ANGLE TO RECEIVE THE 5/8" EQUIPMENT ANCHORAGE BOLT.
- 3. ANCHOR INTO BOTTOM OF SLAB SHALL BE HILTI KWIK BOLT TZ2 1/2", SEE NOTE 7 ON PAGE "GEN NOTES".
- 4. BRACKET BY BELIMED WHERE SHOWN SEE LAYOUT PLANS FOR PART NUMBER SEE PAGE "BRACKET" FOR DIMENSIONS ASTM A240 GRADE 304 STAINLESS STEEL. ADJUSTABLE LEG BY BELIMED SHALL BE 20 mm F593 CW1 WITH 20 mm MAXIMUM BETWEEN NUTS.

OPM-0498 BELIMED WD750L, WD750M, WD750S STERILIZER ATTACHMENT DETAILS AT ELEVATED SLABS



DRAWN BY: WVJ

DATE: 06/26/18

REVISED BY: ML

DATE: 03/20/24

REV NO: 2

SCALE

N.T.S.

PAGE ELEVATED

BELIMED WD750 STERILIZERS DIMENSIONS AND WEIGHTS													
Sterilizer	Sterilizer WD750L-1ST WD750M-1ST		WD750S-1ST		WD750L-2ST		WD750M-2ST		WD750S-2ST				
Operating Wt	kg [lbs]	2794	[1270]	2440	[1109]	2095	[952]	2794	[1270]	2440	[1109]	2095	[952]
CG X1	mm [in]	1178	[46]	1154	[45]	1094	[43]	1178	[46]	1154	[45]	1094	[43]
Ecc X1	mm [in]	2794	[110]	95.5	[4]	35.2	[1]	87.5	[3]	95.5	[4]	35.2	[1]
CG Y1	mm [in]	1872	[74]	1470	[58]	979	[39]	1872	[74]	1470	[58]	1021	[40]
Ecc Y1	mm [in]	202	[8]	170	[7]	134	[5]	202	[8]	170	[7]	134	[5]
CG Z1	mm [in]	1154	[45]	1164	[46]	1195	[47]	1154	[45]	1164	[46]	1195	[47]

NOTES:

1. CG Z IS THE VERTICAL CENTER OF GRAVITY MEASURED FROM THE FLOOR. CG X AND CG Y ARE THE CENTER OF GRAVITY MEASURED FROM THE CORNER OF THE EQUIPMENT. Ecc X AND Ecc Y IS THE DISTANCE FROM THE CENTER OF MASS TO THE CENTER OF RIGIDITY OF THE BOLT GROUP.

an CODE

	Attachment at Grad	Attachment at Elevated Slab								
	Anchor Type		orces	at Grade	9		Forces at Elevated Slab			
Model	AllCliot Type		Tu		'u	Anchor Type	Tu		Vu	
	See Page "GEN NOTES" - Note 7	LBF	kN	LBF	kN	Note 3	LBF	kN	LBF	kN
WD750L-1ST	HILTI KB TZ2 SS 0.625" x 4" EFF. EMBED.	0	0	1236	5.5	0.625" SS ROD	3619	16.1	3867	17.2
WD750M-1ST	HILTI KBTZ2 \$S 0.625" x 4" EFF, EMBED.	-67	0.3	1169	5,2	0.625" SS ROD	3619	16.1	3867	17.2
WD750S-1ST	HILTI KB TZ2 SS 0.625" x 4" EFF. EMBED.	832	3.7	1034	4.6	0.625" SS ROD	3619	16.1	3867	17.2
WD750L-2ST	HILTI KB TZ2 SS 0.625" x 4" EFF. EMBED.	0	0	1236	5.5	0.625" SS ROD	3619	16.1	3867	17.2
WD750M-2ST	HILTI KB TZ2 SS 0.625" x 4" EFF. EMBED.	267 C	0.3	1169	5.2	0.625" SS ROD	3619	16.1	3867	17.2
WD750S-2ST	HILTI KK TZ2 SS 0.625" x 4" EFF. EMBED.	832	3.7	1034	4.6	0.625" SS ROD	3619	16.1	3867	17.2

- 1. Tu AND Vu VALUES INCLUDE AN OVERSTRENGTH FACTOR OF 1.5 PER NOTE 3 OF GENERAL NOTES.)
- 2. FOR INTERACTION CHECKS THE CALCULATED ANCHOR CAPACITY HAS BEEN MULTIPLIED BY 0.75 TO ACCOUNT FOR THE CONCRETE ANCHORAGE CAPACITY REDUCTION FROM ACI 318-14 SECTION 17.2.3.4.4.
- 3. SEE NOTE 6 ON PAGE "GEN NOTES".

OPM-0498 BELIMED WD750L, WD750M, WD750S STERILIZER DIMENSIONS AND ANCHORAGE FORCES



A Division of Tomarco Contractor Specialties

International Seismic Application Technology
14848 Northam Street, La Mirada, CA 90638

877-999-4728 www.isatsb.com



DRAWN BY: WVJ DATE: 06/26/18 REVISED BY: ML

DATE: 03/20/24 REV NO: 2

SCALE N.T.S.

PAGE DIMENSIONS

