

DEPARTMENT OF HEALTH CARE ACCESS AND INFORMATION FACILITIES DEVELOPMENT DIVISION

all did had				
APPLICATION FOR HO	OFFICE USE ONLY APPLICATION #: OPM-0552			
MANUFACTURER'S C				
HCAI Preapproval of Manufa	cturer's Certification (OPM)			
Type: New X Renew	al/Update			
Manufacturer Information				
Manufacturer: Steris Corporation	n			
Manufacturer's Technical Repres	entative: Wael Abdul-Hadi			
Mailing Address: 490 Boul. Arma	nd-Paris, Quebec, QC G1C8A3			
Telephone: (418) 664-1549	Email: Wael_Absul-Hadi@st	eris.com		
Product Information	FORMATION	Z		
Product Name: ATLAS WAV	OPM-0552			
Product Type: Other Mechanica	l o <mark>r Elec</mark> trical Component			
Product Model Number: N/A	BY: William Staehlin			
	rage Table Assembly & Double Storage Table Arisinfecting of Medical Equipment	ssembly - Racks & Conveyors that are used in		
		2		
Applicant Information	Op. S	4		
Applicant Company Name: EASI	ELLC. A BLUE DING			
Contact Person: Tiffany Tonn	COTFDIME			

Email: tiffany@easeco.com

"A healthier California where all receive equitable, affordable, and quality health care"

STATE OF CALIFORNIA - HEALTH AND HUMAN SERVICES AGENCY

Mailing Address: 1515 FAIRVIEW AVE, STE 205, MISSOULA, MT 59801

Telephone: (406) 541-3273

Title: Office Manager



DEPARTMENT OF HEALTH CARE ACCESS AND INFORMATION FACILITIES DEVELOPMENT DIVISION

Registered Design Professonal Preparing Engineering Recommendations								
Company Name: EASE LLC								
Name: Jonathan Roberson California License Number: S4197								
Mailing Address: 5877 Pine Ave., Suite 210, Chino Hills, CA 91709								
elephone: (951) 295-1892								
HCAI Special Seismic Certification Preapproval (OSP)								
Special Seismic Certification is preapproved under OSP OSP Number:								
ORCODE								
Certification Method								
Certification Method								
Testing in accordance with: ICC-ES AC156 FM 1950-16								
Other(s) (Please Specify):								
*Use of criteria other than those adopted by the California Building Standards Code, 2022 (CBSC 2022) for component supports and attachments are not permitted. For distribution system, interior partition wall, and suspended ceiling seismic bracings, test criteria other than those adopted in the CBSC 2022 may be used when approved by HCAI prior to testing.								
X Analysis (IIIIIIIIIIIIIIIIIIIIIIIIIIIIIIIIIII								
Experience Data DATE: 10/23/2023								
Combination of Testing, Analysis, and/or Experience Data (Please Specify):								
CODE.								
HCAI Approval								
Date: 10/23/2023								
Name: William Staehlin Title: Senior Structural Engineer								
Condition of Approval (if applicable):								

"A healthier California where all receive equitable, affordable, and quality health care"

HCAi

STATE OF CALIFORNIA - HEALTH AND HUMAN SERVICES AGENCY



5877 Pine Ave, Ste. 210 Chino Hills, CA. 91709 Phn: (909) 606-7622

Office of Statewide Health Planning and Development

PREAPPROVAL OF MANUFACTURER'S CERTIFICATION OPM-0552

THIS PREAPPROVAL CONFORMS TO THE 2022 CALIFORNIA BUILDING CODE

MANUFACTURER:

STERIS CORPORATION

Sheet: 1 of 15

EQUIPMENT NAME:

SINGLE STORAGE TABLE ASSY / DOUBLE STORAGE TABLE ASSY

Date: 10/5/23

GENERAL NOTES

- 1. THIS HCAI PREAPPROVAL OF MANUFACTURER'S CERTIFICATION (OPM) IS BASED ON THE 2022 CBC. THE DEMANDS (DESIGN FORCES) FOR USE WITH THIS OPM SHALL BE BASED ON THE 2022 CBC
- 2. THIS DOCUMENT MAY ONLY BE USED WITH THE EXPRESS WRITTEN CONSENT OF THE MANUFACTURER LISTED ABOVE FOR THE SPECIFIC PROJECT SITE AND INSTALLATION LOCATION. THIS DOCUMENT IS INVALID WITHOUT SUCH CONSENT.
- 3. THIS PREAPPROVAL CONFORMS TO THE 2022 CALIFORNIA BUILDING CODE WHERE SDS IS NOT GREATER THAN 1.00 & 2.30. SEE DETAIL FOR APPLICABILITY
- 4. FORCES PER ASCE 7-16 SECTION 13.3.1, EQUATIONS 13.3-1, 13.3-2 & 13.3-3, WHERE SDS = 1.00, \mathbf{a}_P = 1.0, \mathbf{I}_P = 1.5, \mathbf{R}_P = 1.5, $\mathbf{z}/h \leq$ 1.AT CONCRETE SLAB ON METAL DECK. SEE FOLLOWING SHEETS FOR Ω_0 WHERE SDS = 2.30, \mathbf{a}_P = 1.0, \mathbf{I}_P = 1.5, \mathbf{R}_P = 1.5, \mathbf{z}/h = 0 AT CONCRETE SLAB. SEE FOLLOWING SHEETS FOR Ω_0
- 5. THIS PREAPPROVAL COVERS ONLY THE SUPPORTS AND ATTACHMENTS OF THE EQUIPMENT TO THE STRUCTURE.
- ALL DESIGN FORCES SHOWN ON THE DRAWINGS ARE FACTORED LOADS THAT SHALL BE USED FOR STRENGTH DESIGN.
- 7. CONCRETE SLAB ON METAL DECK DETAIL VALID FOR DEMANDS SHOWN AT ANY ELEVATION IN THE BUILDING. (i.e. z/h < 1)
- 8. CONCRETE SLAB DETAIL VALID FOR DEMANDS SHOWN AT OR BELOW GRADE. (i.e. z/h = 0)

9. RESPONSIBILITIES OF THE STRUCTURAL ENGINEER OF RECORD OF THE BUILDING

- A. PROVIDE SUPPORTING STRUCTURE TO SUPPORT WEIGHTS AND FORCES SHOWN IN ADDITION TO ALL OTHER LOADS.
- B. VERIFY THAT THE INSTALLATION IS IN CONFORMANCE WITH THE 2022 CBC AND WITH THE DETAILS, MATERIAL AND GAGE OF THE UNIT WHERE ATTACHMENTS ARE MADE AGREE WITH THE INFORMATION SHOWN ON THE PREAPPROVAL DOCUMENTS.
- C. VERIFY THAT PROJECT SPECIFIC VALUES OF SDS & z/h RESULT IN SEISMIC FORCES (Eh, Ev) THAT DO NOT EXCEED THE VALUES ON THE DETAILS.
- D. VERIFY THAT THE CONCRETE SLAB TO WHICH THE EQUIPMENT IS ANCHORED MEETS THE REQUIREMENTS OF THE APPLICABLE ICC ESR REPORT. AND THIS OPM.
- E. VERIFY THAT THE ANCHORS ARE AN ADEQUATE DISTANCE FROM ANY SLAB EDGES OR OPENINGS (SEE TYPICAL DETAIL ON SHEET 2).
- F. VERIFY THAT ALL NEW OR EXISTING ANCHORS ARE AN ADEQUATE DISTANCE FROM THE UNIT ATTACHMENTS AND CHECK FOR INTERACTION WHERE OTHER ANCHORS ARE WITHIN 18" OR 6hef FROM THIS UNIT'S ANCHORS.



www.EquipmentAnchorage.com

STERIS CORPORATION

DES. J. ROBERSON

JOB NO.

14-2307

2 2

DATE 10/5/23

of 15 SHEETS

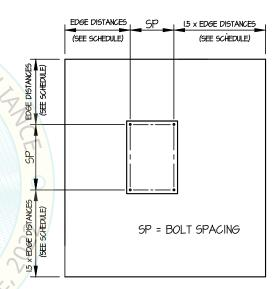
ATLAS WAV SINGLE / DOUBLE STORAGE TABLE ASSY

10. EXPANSION ANCHORS:


A. ATTACHMENT IS TO BE MADE WITH THE ANCHORS LISTED BELOW AND INSTALLED AS DESCRIBED IN THE CORRESPONDING ICC REPORT.

Anchor Diameter	Concrete Type	Min. f'c (psi)	Anchor Type	ICC Report No.	Eff. Embed.	Min. Spacing	Min. Edge Dist.	Min. Conc. Thickness	Torque Test	Direct Tension Test
3/8"	Normal Weight	3000	Hilti Kwik Bolt TZ2 (STAINLESS STEEL)	ESR-4266	2"	3"	18"	4"	30 FT-LB	1486 lb
3/8"	Sand Light Weight	3000	Simpson Strong Bolt 2 (STAINLESS STEEL)	ESR-3037	1.5"	3"	12"	3.25"	30 FT-LB	590 lb

- B. THIS PREAPPROVAL ALLOWS FOR UP TO A MAXIMUM OF 2 ADJACENT CONCRETE SLAB EDGES, 12" & 18" AWAY MINIMUM (i.e. - CORNER).
 SEE ADJACENT DETAIL FOR ADDITIONAL MINIMUM ALLOWABLE CONCRETE
 EDGE DISTANCES.
- C. TESTING AND SPECIAL INSPECTION OF EXPANSION ANCHORS SHALL
 BE PERFORMED BY AN APPROVED INDEPENDENT AGENCY
 EMPLOYED BY THE FACILITY OWNER PER CBC 1704A & 1910A.5
 AND CAC 7-149. ALL REPORTS SHALL BE SENT TO THE INSPECTOR 0.5.52
 OF RECORD, OWNER AND THE ARCHITECT OR ENGINEER IN
 RESPONSIBLE CHARGE.
 - (i) AFTER AT LEAST 24 HOURS HAVE ELAPSED SINCE INSTALLATION,
 DIRECT PULL TENSION TEST OR TORQUE TEST AT LEAST 50% OF
 THE ANCHORS.
 - (ii) ACCEPTANCE CRITERIA:
 - DIRECT TENSION TEST: THE ANCHOR SHOULD HAVE NO OBSERVABLE MOVEMENT AT THE TEST LOAD. A PRACTICAL WAY TO DETERMINE OBSERVABLE MOVEMENT IS THAT THE WASHER BECOMES LOOSE.
 - TORQUE TEST: THE APPLICABLE TORQUE MUST BE ACHIEVED WITHIN THE FOLLOWING LIMITS: WEDGE TYPE: 1/2 TURN OF THE NUT
 - (iii) IF ANY ANCHOR FAILS, TEST ALL ANCHORS.
- D. AVOID DAMAGING EXISTING STEEL REINFORCING IN CONCRETE SLAB WHEN INSTALLING CONCRETE EXPANSION ANCHORS.
- E. PROVIDE FOR FULL THREAD ENGAGEMENT OF NUT & WASHER.



TYPICAL CONCRETE EDGE DETAIL



www.EquipmentAnchorage.com

STERIS CORPORATION

ATLAS WAV SINGLE STORAGE TABLE ASSY W/ TWO LOADED RACKS DES. J. ROBERSON

10/5/23

JOB NO. 14-2307

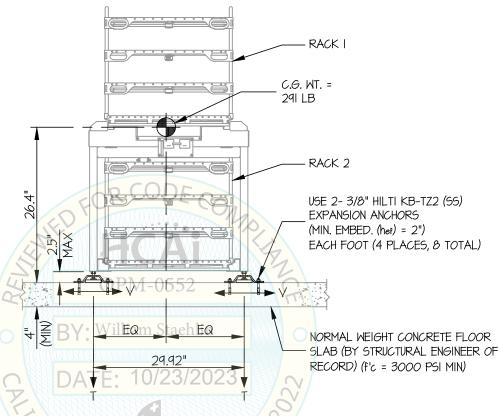
DATE

of 15 SHEETS

SHEET

SEISMIC SUPPORTS & ATTACHMENTS

CONCRETE SLAB



Tu = 171 LB/BOLT (MAX) Vu = 98 LB/BOLT (MAX)(VALUES INCLUDE Ω_0)

NOTES:

1. FORCES ARE DETERMINED PER 2022 CALIFORNIA BUILDING CODE AND ASCE 7-16. STRENGTH DESIGN IS USED. (EXAMPLE: SDS = 2.30, Δ_p = 1.0, I_p = 1.5, R_p = 1.5, Ω_0 = 2.0, z/h = 0)

FRONT ELEVATION

HORIZONTAL FORCE (Eh) = 1.035 Wp


HORIZONTAL FORCE (Emh) = 2.07 Wp (FOR CONCRETE ANCHORAGE)

VERTICAL FORCE (Ev) = 0.46 Wp

2. THIS PREAPPROVAL ENCOMPASSES WEIGHTS AND VERTICAL CG POSITIONS UP TO THE VALUES SHOWN.

3. THIS PREAPPROVAL WAS PREPARED WITHOUT KNOWLEDGE OF ANY SITE CONDITION. COMPATIBILITY FOR USE WITH A SITE SHALL BE EVALUATED BY THE STRUCTURAL ENGINEER OF RECORD OF THE INSTALLATION (SEOR). USE REQUIRES APPROVAL BY THE SEOR.

4. STRUCTURAL ENGINEER OF RECORD FOR THE INSTALLATION SHALL VERIFY ALL CONDITIONS, EVALUATE INTERACTION WITH ADJACENT EQUIPMENT AND ANCHORS, AND PROVIDE SUPPORT STRUCTURE DESIGNED TO SUPPORT WEIGHTS AND FORCES SHOWN IN COMBINATION WITH ALL OTHER LOADS THAT MAY BE PRESENT.



www.EquipmentAnchorage.com

STERIS CORPORATION

ATLAS WAV SINGLE STORAGE TABLE ASSY W/ TWO LOADED RACKS DES. J. ROBERSON

JOB NO. 14-2307

DATE 10/5/23

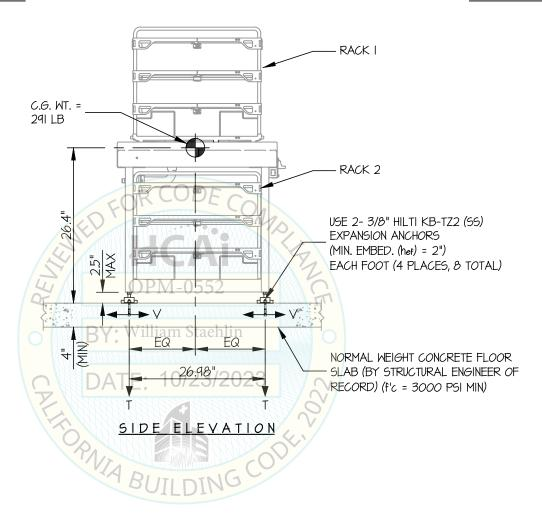
SHEET


4

of 15 SHEETS

SEISMIC SUPPORTS & ATTACHMENTS

CONCRETE SLAB





www.EquipmentAnchorage.com

STERIS CORPORATION

ATLAS WAV
DOUBLE STORAGE TABLE ASSY
W/ TWO LOADED (TOP) & ONE EMPTY (BOTTOM)

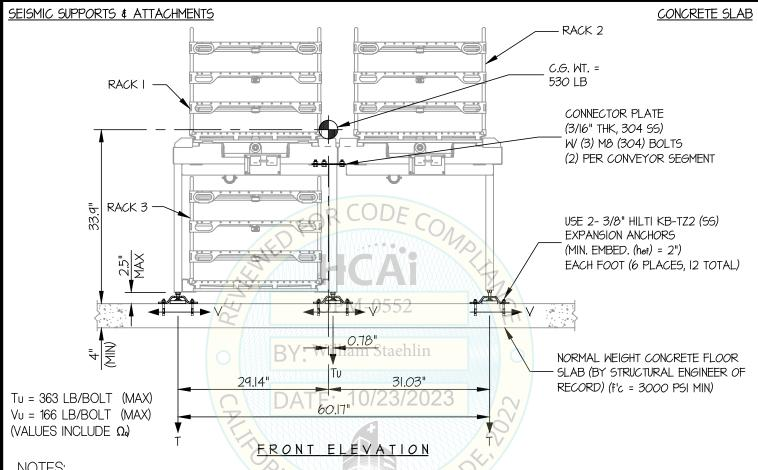
DES. J. ROBERSON

JOB NO. 14-2307

DATE 10/5/23

5

OF 15 SHEETS



NOTES:

1. FORCES ARE DETERMINED PER 2022 CALIFORNIA BUILDING CODE AND ASCE 7-16. STRENGTH DESIGN IS USED. (EXAMPLE: SDS = 2.30, 20 = 1.0, 10 = 1.5, 10 = 1.5, 10 = 2.0, 10 = 2.0, 10 = 0.

HORIZONTAL FORCE (En) = 1.035 Wp


HORIZONTAL FORCE (Emh) = 2.07 Wp (FOR CONCRETE ANCHORAGE)

VERTICAL FORCE (Ev) = 0.46 Wp

2. THIS PREAPPROVAL ENCOMPASSES WEIGHTS AND VERTICAL CG POSITIONS UP TO THE VALUES SHOWN.

3. THIS PREAPPROVAL WAS PREPARED WITHOUT KNOWLEDGE OF ANY SITE CONDITION. COMPATIBILITY FOR USE WITH A SITE SHALL BE EVALUATED BY THE STRUCTURAL ENGINEER OF RECORD OF THE INSTALLATION (SEOR). USE REQUIRES APPROVAL BY THE SEOR.

4. STRUCTURAL ENGINEER OF RECORD FOR THE INSTALLATION SHALL VERIFY ALL CONDITIONS, EVALUATE INTERACTION WITH ADJACENT EQUIPMENT AND ANCHORS, AND PROVIDE SUPPORT STRUCTURE DESIGNED TO SUPPORT WEIGHTS AND FORCES SHOWN IN COMBINATION WITH ALL OTHER LOADS THAT MAY BE PRESENT.



www.EquipmentAnchorage.com

STERIS CORPORATION

ATLAS WAV
DOUBLE STORAGE TABLE ASSY
W/ TWO LOADED (TOP) & ONE EMPTY (BOTTOM)

DES. J. ROBERSON

JOB NO. 14-2307

DATE 10/5/23

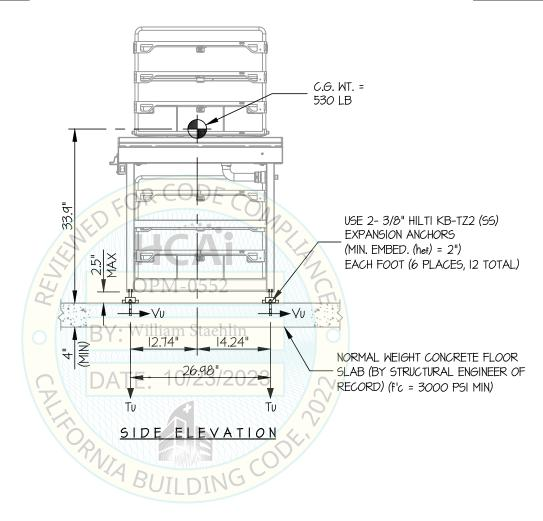
SHEET

6

15 SHEETS

SEISMIC SUPPORTS & ATTACHMENTS

CONCRETE SLAB





www.EquipmentAnchorage.com

STERIS CORPORATION

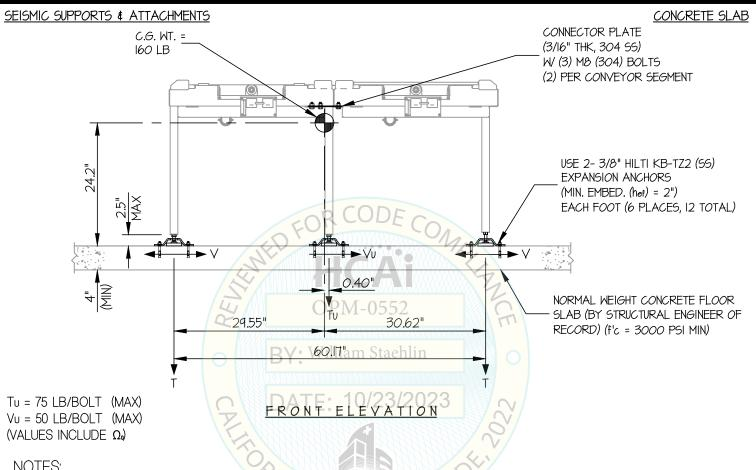
ATLAS WAV DOUBLE STORAGE TABLE ASSY (EMPTY) DES. J. ROBERSON

14-2307 JOB NO.

10/5/23 DATE

SHEET

SHEETS



NOTES:

1. FORCES ARE DETERMINED PER 2022 CALIFORNIA BUILDING CODE AND ASCE 7-16. STRENGTH DESIGN IS USED. (EXAMPLE: SDS = 2.30, $\Delta p = 1.0$, |p| = 1.5, Rp = 1.5, $\Omega_0 = 2.0$, z/h = 0)

> HORIZONTAL FORCE (Fh) = 1.035 W_D


HORIZONTAL FORCE (Emh) = 2.07 Wp (FOR CONCRETE ANCHORAGE)

VERTICAL FORCE (Ev) = 0.46 Wp

2. THIS PREAPPROVAL ENCOMPASSES WEIGHTS AND VERTICAL CG POSITIONS UP TO THE VALUES SHOWN.

3. THIS PREAPPROVAL WAS PREPARED WITHOUT KNOWLEDGE OF ANY SITE CONDITION. COMPATIBILITY FOR USE WITH A SITE SHALL BE EVALUATED. BY THE STRUCTURAL ENGINEER OF RECORD OF THE INSTALLATION (SEOR). USE REQUIRES APPROVAL BY THE SEOR.

4. STRUCTURAL ENGINEER OF RECORD FOR THE INSTALLATION SHALL VERIFY ALL CONDITIONS, EVALUATE INTERACTION WITH ADJACENT EQUIPMENT AND ANCHORS, AND PROVIDE SUPPORT STRUCTURE DESIGNED TO SUPPORT WEIGHTS AND FORCES SHOWN IN COMBINATION WITH ALL OTHER LOADS THAT MAY BE PRESENT.



www.EquipmentAnchorage.com

STERIS CORPORATION

ATLAS WAV
DOUBLE STORAGE TABLE ASSY (EMPTY)

DES. J. ROBERSON

JOB NO. 14-2307

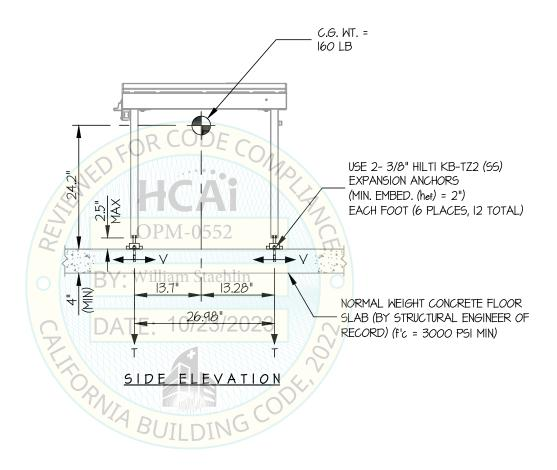
DATE 10/5/23


SHEET

F 15 SHEETS

SEISMIC SUPPORTS & ATTACHMENTS

CONCRETE SLAB





www.EquipmentAnchorage.com

STERIS CORPORATION

ATLAS WAV
SINGLE STORAGE TABLE ASSY
W/ TWO LOADED RACKS

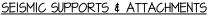
DES. J. ROBERSON

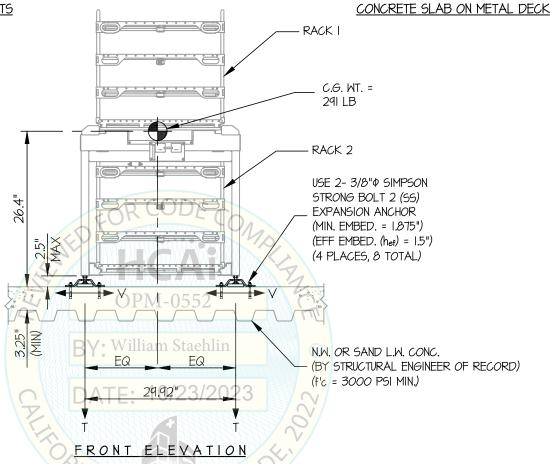
JOB NO. 14-2307

DATE 10/5/23

SHEET

_е 15 _{внеетв}





 $V_U = 113 \text{ LB/BOLT (MAX)}$ (VALUES INCLUDE Ω_0)

Tu = 192 LB/BOLT (MAX)

NOTES:

1. FORCES ARE DETERMINED PER 2022 CALIFORNIA BUILDING CODE AND ASCE 7-16. STRENGTH DESIGN IS USED. (EXAMPLE: SDS = 1.00, 20 = 1.0, 10 = 1.5, 10 = 1.5, 10 = 2.0, 10 z/h < 1)

HORIZONTAL FORCE (Eh) = 1,20 Wp

HORIZONTAL FORCE (Emh) = 2.40 Wp (FOR CONCRETE ANCHORAGE)

VERTICAL FORCE (Ev) = 0.20 Wp

2. THIS PREAPPROVAL ENCOMPASSES WEIGHTS AND VERTICAL CG POSITIONS UP TO THE VALUES SHOWN.

3. THIS PREAPPROVAL WAS PREPARED WITHOUT KNOWLEDGE OF ANY SITE CONDITION, COMPATIBILITY FOR USE WITH A SITE SHALL BE EVALUATED BY THE STRUCTURAL ENGINEER OF RECORD OF THE INSTALLATION (SEOR), USE REQUIRES APPROVAL BY THE SEOR.

4. STRUCTURAL ENGINEER OF RECORD FOR THE INSTALLATION SHALL VERIFY ALL CONDITIONS, EVALUATE INTERACTION WITH ADJACENT EQUIPMENT AND ANCHORS, AND PROVIDE SUPPORT STRUCTURE DESIGNED TO SUPPORT WEIGHTS AND FORCES SHOWN IN COMBINATION WITH ALL OTHER LOADS THAT MAY BE PRESENT.



www.EquipmentAnchorage.com

STERIS CORPORATION

ATLAS WAV
SINGLE STORAGE TABLE ASSY
W/ TWO LOADED RACKS

DES. J. ROBERSON

JOB NO. 14-2307

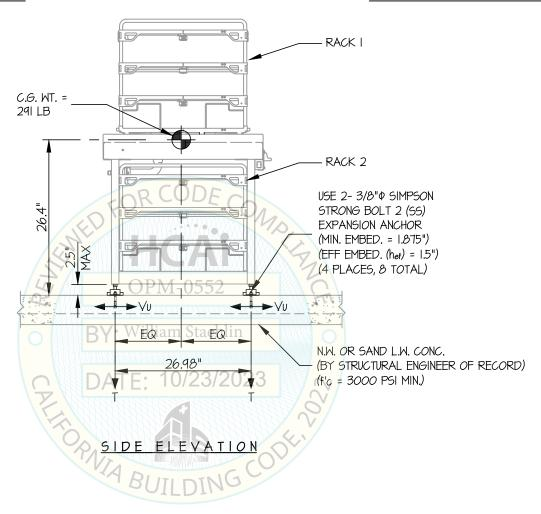
DATE 10/5/23

10

_F 15 _{внеетв}

SEISMIC SUPPORTS & ATTACHMENTS

CONCRETE SLAB ON METAL DECK





www.EquipmentAnchorage.com

STERIS CORPORATION

ATLAS WAV
DOUBLE STORAGE TABLE ASSY
W/ TWO LOADED (TOP) & ONE EMPTY (BOTTOM)

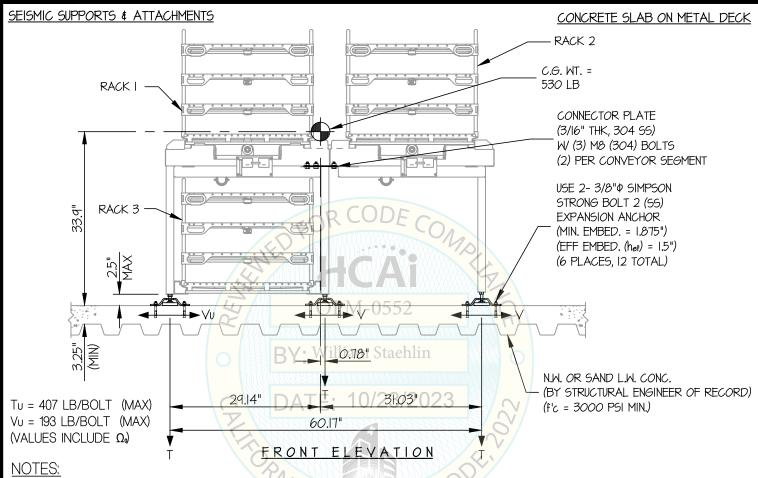
DES. J. ROBERSON

JOB NO. 14-2307

DATE 10/5/23

SHEET 1

of 15 SHEETS



1. FORCES ARE DETERMINED PER 2022 CALIFORNIA BUILDING CODE AND ASCE 7-16. STRENGTH DESIGN IS USED. (EXAMPLE: SDS = 1.00, 20 = 1.0, 20 = 1.5, 20 = 1.5, 20 = 2.0, 20 = 1.5, 20 = 2.0, 20 = 1.5, 20

HORIZONTAL FORCE (Eh) = 1.20 Wp


HORIZONTAL FORCE (Emh) = 2.40 Wp (FOR CONCRETE ANCHORAGE)

VERTICAL FORCE (Ev) = 0.20 Wp

2. THIS PREAPPROVAL ENCOMPASSES WEIGHTS AND VERTICAL CG POSITIONS UP TO THE VALUES SHOWN.

3. THIS PREAPPROVAL WAS PREPARED WITHOUT KNOWLEDGE OF ANY SITE CONDITION. COMPATIBILITY FOR USE WITH A SITE SHALL BE EVALUATED BY THE STRUCTURAL ENGINEER OF RECORD OF THE INSTALLATION (SEOR), USE REQUIRES APPROVAL BY THE SEOR.

4. STRUCTURAL ENGINEER OF RECORD FOR THE INSTALLATION SHALL VERIFY ALL CONDITIONS, EVALUATE INTERACTION WITH ADJACENT EQUIPMENT AND ANCHORS, AND PROVIDE SUPPORT STRUCTURE DESIGNED TO SUPPORT WEIGHTS AND FORCES SHOWN IN COMBINATION WITH ALL OTHER LOADS THAT MAY BE PRESENT.



www.EquipmentAnchorage.com

STERIS CORPORATION

ATLAS WAV
DOUBLE STORAGE TABLE ASSY
W/ TWO LOADED (TOP) & ONE EMPTY (BOTTOM)

DES. J. ROBERSON

JOB NO. 14-2307

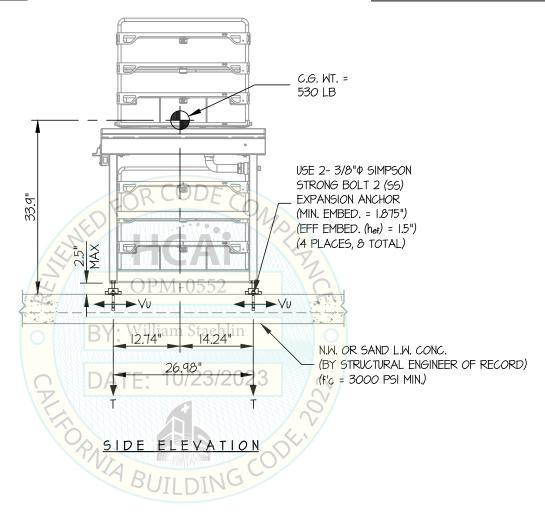
DATE 10/5/23

1 **2**

15 SHEETS

SEISMIC SUPPORTS & ATTACHMENTS

CONCRETE SLAB ON METAL DECK





www.EquipmentAnchorage.com

CONCRETE SLAB ON METAL DECK

STERIS CORPORATION

DES. J. ROBERSON

JOB NO. 14-2307

13

SHEET

DATE 10/5/23 of

ATLAS WAV
DOUBLE STORAGE TABLE ASSY (EMPTY)

SEISMIC SUPPORTS & ATTACHMENTS

CONNECTOR PLATE C.G. WT. = (3/16" THK, 304 SS) 160 LB W/ (3) M8 (304) BOLTS (2) PER CONVEYOR SEGMENT USE 2- 3/8"Φ SIMPSON STRONG BOLT 2 (SS) 24.2" EXPANSION ANCHOR (MIN. EMBED. = 1.875") (EFF EMBED. (het) = 1.5") (6 PLACES, I2 TOTAL) 0.40" N.W. OR SAND L.W. CONC. (BY STRUCTURAL ENGINEER OF RECORD) (f'c = 3000 PSI MIN.) 60.17" Tu = 84 LB/BOLT (MAX)Vu = 58 LB/BOLT (MAX)FRONT ELEVATION (VALUES INCLUDE Ω)

NOTES:

1. FORCES ARE DETERMINED PER 2022 CALIFORNIA BUILDING CODE AND ASCE 7-16. STRENGTH DESIGN IS USED. (EXAMPLE: SDS = 1.00, 2p = 1.0, 1p = 1.5, 2p = 1.5, 2p

HORIZONTAL FORCE (Eh) = 1,20 Wp


HORIZONTAL FORCE (Emh) = 2.40 Wp (FOR CONCRETE ANCHORAGE)

VERTICAL FORCE (Ev) = 0.20 Wp

2. THIS PREAPPROVAL ENCOMPASSES WEIGHTS AND VERTICAL CG POSITIONS UP TO THE VALUES SHOWN.

3. THIS PREAPPROVAL WAS PREPARED WITHOUT KNOWLEDGE OF ANY SITE CONDITION. COMPATIBILITY FOR USE WITH A SITE SHALL BE EVALUATED BY THE STRUCTURAL ENGINEER OF RECORD OF THE INSTALLATION (SEOR). USE REQUIRES APPROVAL BY THE SEOR.

4. STRUCTURAL ENGINEER OF RECORD FOR THE INSTALLATION SHALL VERIFY ALL CONDITIONS, EVALUATE INTERACTION WITH ADJACENT EQUIPMENT AND ANCHORS, AND PROVIDE SUPPORT STRUCTURE DESIGNED TO SUPPORT WEIGHTS AND FORCES SHOWN IN COMBINATION WITH ALL OTHER LOADS THAT MAY BE PRESENT.



www.EquipmentAnchorage.com

STERIS CORPORATION

ATLAS WAV DOUBLE STORAGE TABLE ASSY (EMPTY) DES. J. ROBERSON

JOB NO. 14-2307

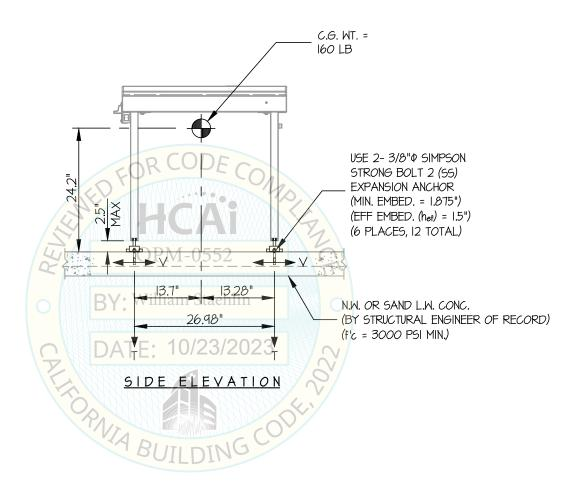
DATE 10/5/23

14

15 SHEETS

SEISMIC SUPPORTS & ATTACHMENTS

CONCRETE SLAB ON METAL DECK





www.EquipmentAnchorage.com

STERIS CORPORATION

DES. J. ROBERSON

10/5/23

14-2307 JOB NO.

DATE

SHEETS

BRACKET DETAILS

SHEET

ATLAS WAV SINGLE// DOUBLE STORAGE TABLE ASSY

SEISMIC SUPPORTS & ATTACHMENTS

3/16" THK FLOOR BRACKET

