

OFFICE OF STATEWIDE HEALTH PLANNING AND DEVELOPMENT FACILITIES DEVELOPMENT DIVISION

APPLICATION FOR OSHPD PREAPPROVAL OF MANUFACTURER'S CERTIFICATION (OPM)

OFFICE USE ONLY

APPLICATION #: OPM-0553

OSHPD	Preapproval	of Manuf	acturer's	Certification	(OPM)
					· · · · · · · · · · · · · · · · · · ·

Type: X New Renewal/Update

Manufacturer Information

Manufacturer: Cintas Corporation

Manufacturer's Technical Representative: Hopeton Skyers

Mailing Address: 1055 Progress Industrial Blvd, Lawrenceville, GA 30043

Telephone: (678) 476-5149

Email: SkyersH@cintas.com

Product Information

Product Name: D-Series Scrub Dispenser & R-Series Scrub Return Units

Product Type: Other Mechanical or Electrical Component

Product Model Number: Dispensers: D10/D10-I, D-16/D16-I, D20/D20-I, D300 - Returns: R110/110-I, R310/310-I

General Description: Dispensers & Returns for Medical Scrubs

Applicant Information

CODA								
BUILDING								
Mailing Address: 1515 FAIRVIEW AVE, STE 205, MISSOULA, MT 59801								
Email: tiffany@easeco.com								

Title:

"Access to Safe. Quality Healthcare Environments that Meet California's Diverse and Dynamic Needs"

STATE OF CALIFORNIA - HEALTH AND HUMAN SERVICES AGENCY

OSHP



OFFICE OF STATEWIDE HEALTH PLANNING AND DEVELOPMENT FACILITIES DEVELOPMENT DIVISION

Registered Design Professonal Preparing Engineering Recommendations Company Name: EASE Name: Jonathan Roberson California License Number: Strain Strain Mailing Address: 5877 Pine Ave., Suite 210, , Chino Hills, CA 91709 Telephone: 909-606-7622 Email: J.Roberson@EASECo.com

OSHPD Special Seismic Certification Preapproval (OSP)							
Special Seismic Certification is preapproved under OSP OSP Number:							
P CODE							
Certification Method							
Testing in accordance with: ICC-ES AC156 FM 1950-16							
Other(s) (Please Specify):							
*Use of criteria other than those adopted by the California Building Standards Code, 2019 (CBSC 2019) for component supports and attachments are not permitted. For distribution system, interior partition wall, and suspended ceiling seismic bracings, test criteria other than those adopted in the CBSC 2019 may be used when approved by OSHPD prior to testing.							
X Analysis							
Experience Data							
Combination of Testing, Analysis, and/or Experience Data (Please Specify):							
CODE CODE							
OSHPD Approval							
Date: 4/29/2021							
Name: Haeseong Lim Title: Senior Structural Engineer							
Condition of Approval (if applicable):							

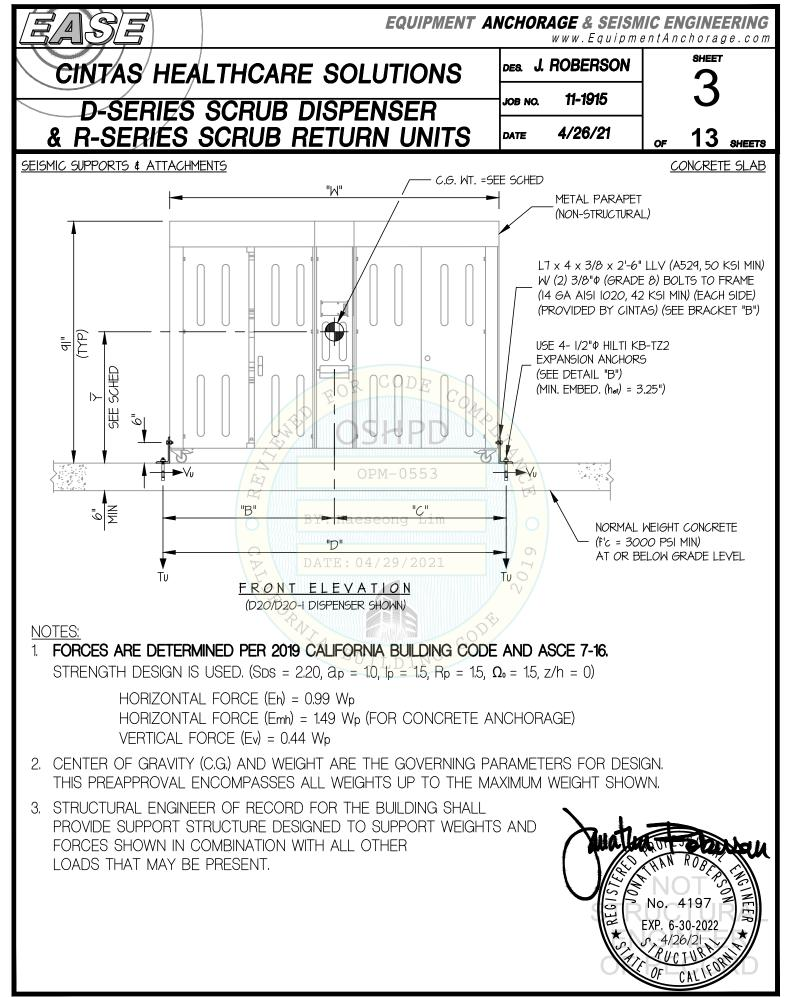


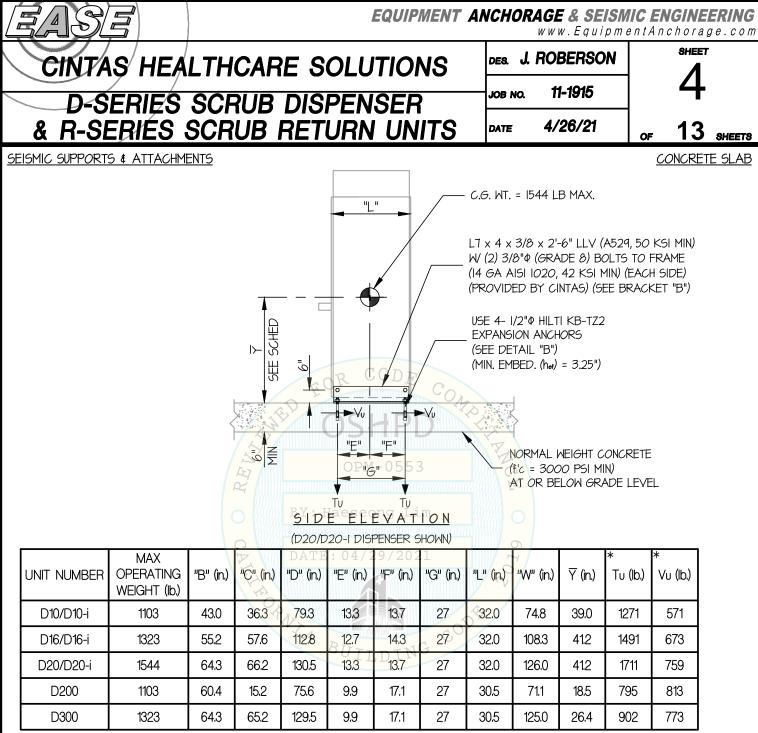
FQUIPMENT ANCHORAGE 5877 Pine Ave, Ste. 210 Chino Hills, CA. 91709 Phn: (909) 606-7622 Office of Statewide Health Planning and Development PREAPPROVAL OF MANUFACTURER'S CERTIFICATION DPM-05533 THIS PREAPPROVAL CONFORMS TO THE 2019 CALIFORNIA BUILDING CODE								
		FACTURER: CINTAS HEALTHCARE SOLUTIONS	Sheet: <u>1 of 13</u>					
EQU	JILI	MENT NAME: D-SERIES SCRUB DISPENSER & R-SERIES SCRUB RETURN UNITS	Date: 4/26/21					
GE	NE	RAL NOTES						
		IS OSHPD PREAPPROVAL OF MANUFACTURER'S CERTIFICATION (OPM) IS BASED ON THE 2019 CBC. THE DEM ESIGN FORCES) FOR USE WITH THIS OPM SHALL BE BASED ON THE 2019 CBC	IANDS					
2.	ROA							
	3. THIS PREAPPROVAL CONFORMS TO THE 2019 CALIFORNIA BUILDING CODE WHERE SDS IS NOT GREATER THAN 2.20.							
4.		E DETAIL FOR APPLICABILITY RCES PER ASCE 7-16 SECTION 13.3 ; EQUATIONS 13.3-1, 13.3-2 & 13.3-3,						
		HERE SDS = 2.20, \mathbf{a}_{p} = 1.0, \mathbf{l}_{p} = 1.5, \mathbf{R}_{p} = 1.5, \mathbf{z}/h = 0 AT CONCRETE SLAB. SEE FOLLOWING SHEETS FOR Ω_{0}						
		IERE SDS = 2.20, a p = 1.0, I p = 1.5, R p = 1.5, z/h = 0 AT CONCRETE SLAB & z/h < 1 AT CONCRETE SLAB ON METAL	DECK.					
		IS PREAPPROVAL COVERS ONLY THE SUPPORTS AND ATTACHMENTS OF THE EQUIPMENT TO THE STRUCTU L DESIGN FORCES SHOWN ON THE DRAWINGS ARE FACTORED LOADS THAT SHALL BE USED FOR STRENGTH						
		NCRETE SLAB ON METAL DECK DETAIL VALID FOR DEMANDS SHOWN AT ANY ELEVATION IN THE BUILDING. (i						
8.	8. CONCRETE SLAB DETAIL VALID FOR DEMANDS SHOWN AT OR BELOW GRADE, (i.e. z/h = 0)							
9.	9. RESPONSIBILITIES OF THE STRUCTURAL ENGINEER OF RECORD OF THE BUILDING							
	A.	PROVIDE SUPPORTING STRUCTURE TO SUPPORT WEIGHTS AND FORCES SHOWN IN ADDITION TO ALL OTH	HER LOADS.					
	В.	VERIFY THAT THE INSTALLATION IS IN CONFORMANCE WITH THE 2019 CBC AND WITH THE DETAILS, MATERIAL AND GAGE OF THE UNIT WHERE ATTACHMENTS ARE MADE AGREE WITH THE INFORMATION SHO PREAPPROVAL DOCUMENTS.	WN ON THE					
	C.	VERIFY THAT PROJECT SPECIFIC VALUES OF SDS & z/h RESULT IN SEISMIC FORCES (Eh, Ev) THAT DO NOT EXCEED THE VALUES ON THE DETAILS.						
	D.	VERIFY THAT THE CONCRETE SLAB TO WHICH THE EQUIPMENT IS ANCHORED MEETS THE REQUIREMENTS OF THE APPLICABLE ICC ESR REPORT AND THIS OPM.						
	E.	VERIFY THAT THE ANCHORS ARE AN ADEQUATE DISTANCE FROM ANY SLAB EDGES OR OPENINGS (SEE TYPICAL DETAIL ON SHEET 2).	TAN ROPY					
	F.	VERIFY THAT ALL NEW OR EXISTING ANCHORS ARE AN ADEQUATE DISTANCE FROM THE UNIT ATTACHMENTS AND CHECK FOR INTERACTION WHERE OTHER ANCHORS ARE WITHIN	No. 4197 EXP. 6-30-2022 r. 4/26/21 *					

CA

OF

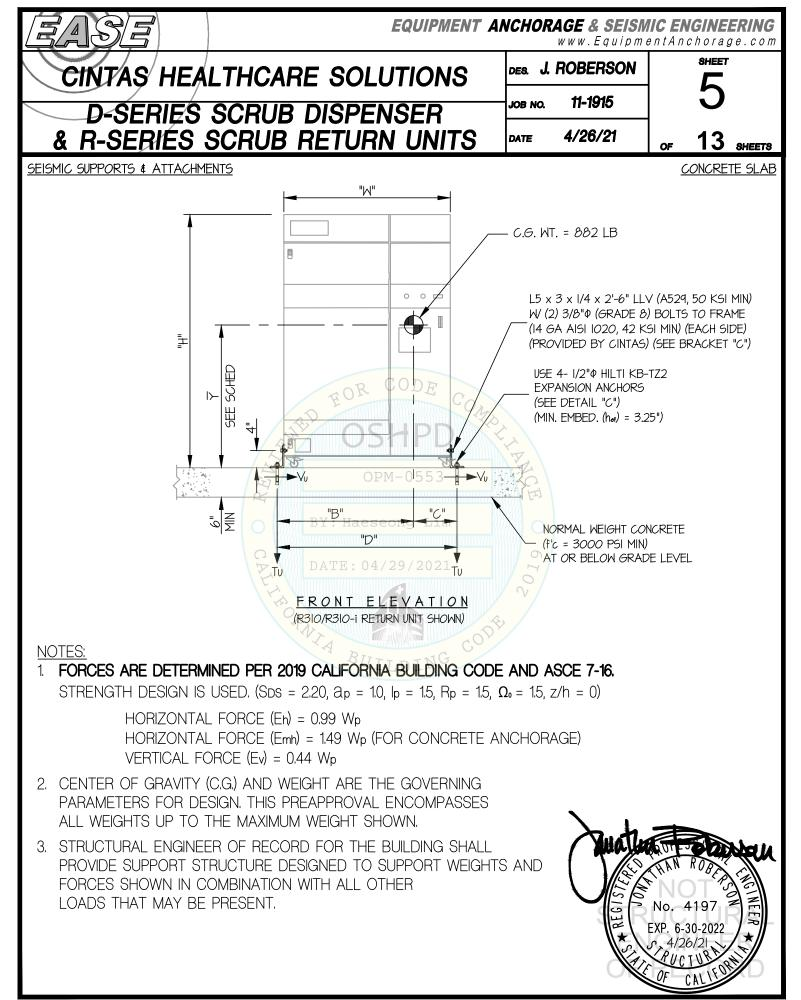
EQUIPMENT ANCHORAGE & SEISMIC ENGINEERING www.EquipmentAnchorage.com											
C	INT	as hi	EAL	THCARE	SOL	UTIC	ONS	DE8.	J. ROBE	RSON	
				CRUB D				ЈОВ И	vo. 11-18	915	2
				CRUB RE				DATE	4/26	5/21	OF 13 SHEETS
10. EXPA	NSION A	NCHORS:									
		IMENT IS TO		DE WITH THE AN C REPORT.	CHORS LIST	TED BELC)w and I	NSTALLED	AS DESCRI	BED	
	nchor ameter	Concrete Type	Min. f'c (psi)	Anchor Type	ICC Report No.	Min. Embed.	Min. Spacing	Min. Edge Dist.	Min. Conc. Thickness	Torque Test	Direct Tension Test
	3/8"	Sand Light Weight	3000	Hilti Kwik Bolt TZ2	ESR-4266	2"	6.75"	12"	See Detail "A"	25 FT-LB	N/A
	1/2"	Normal Weight	3000	Hilti Kwik Bolt TZ2	ESR-4266	3.25"	10"	24"	6"	40 FT-LB	3325 lb
	CONCRE ADJACE EDGE DI TESTING	ETE SLAB EI ENT DETAIL F ISTANCES. G OF EXPAN	DGES, 24 FOR ADD ISION AN	S FOR UP TO A MA " AWAY MINIMUM (ITIONAL MINIMUI CHORS PER 2019 ((i.e CORNE M ALLOWAB CBC, 1910A.!	ER). SEE LE CONC COD 5:	RETE	4		SP -	36" (MIN)
	INSPECT		REPORT	THE PRESENCE C			D	24" (MIN)			
	DIRE		ENSION T	JRS HAVE ELAPSE		AST 50% (DF		H		
	(ii) ACC	EPTANCE C	RITERIA:								
	DIRECT TENSION TEST: THE ANCHOR SHOULD HAVE NO OBSERVABLE MOVEMENT AT THE TEST LOAD. A PRACTICAL WAY TO DETERMINE OBSERVABLE MOVEMENT IS THAT THE WASHER BECOMES LOOSE.							OLT SPACING			
	TORQUE TEST: THE APPLICABLE TORQUE MUST BE ACHIEVED WITHIN THE FOLLOWING LIMITS: WEDGE TYPE : 1/2 TURN OF THEC NUT							<u>EDGE DETAIL</u>			
	()			EST ALL ANCHOR							
D.	D. AVOID DAMAGING EXISTING STEEL REINFORCING IN CONCRETE SLAB WHEN INSTALLING CONCRETE EXPANSION ANCHORS.										
				ENGAGEMENT OF	FNUT & WAS	SHER.					
11. BOLTS	S THROU	JGH CONCR	ETE ON N	METAL DECK							
	tight (1 Requiri	THE SNUG-T ED TO BRIN	right Co Ig the Co	BY 3/4 TURN OF TH NDITION IS DEFINI ONNECTED PLIES NLESS OTHERWISE	ED AS THE T INTO FIRM C	FIGHTNES	S		X	Anatha	
				LL BE 1/16" LARGE 16) FOR CONCRET		LT SIZE					AN ROBERT
C.	TESTING TENSION	G (THROUGH N DO NOT R	H BOLTS EQUIRE	ETE SHALL RECEI WITH STEEL TO S TENSION TESTING INSTALLED ANCHO	TEEL CONNE 6) IN ACCORI	ECTION IN	I				No. 4197 (P. 6-30-2022 4/26/21 PUCIVENE OF CALLED

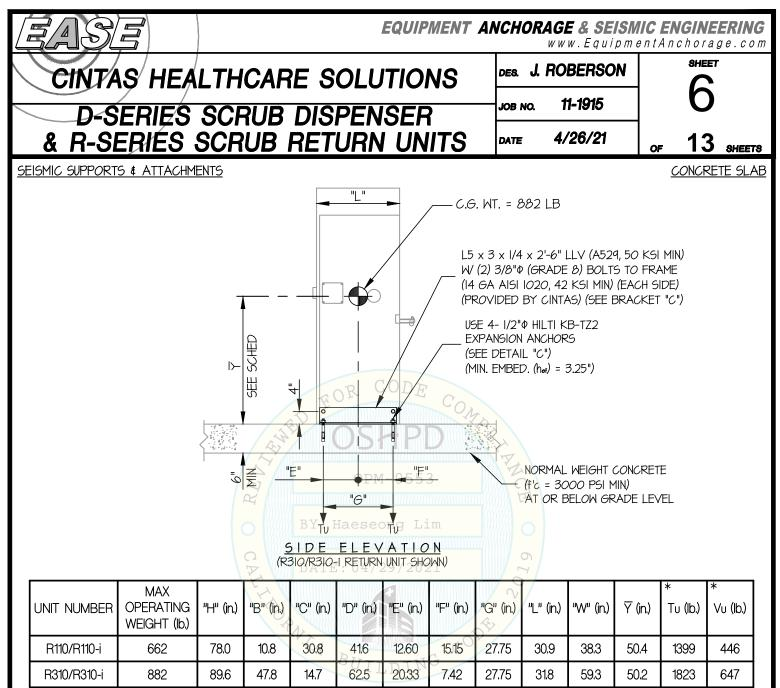




* VALUES INCLUDE Ω_0

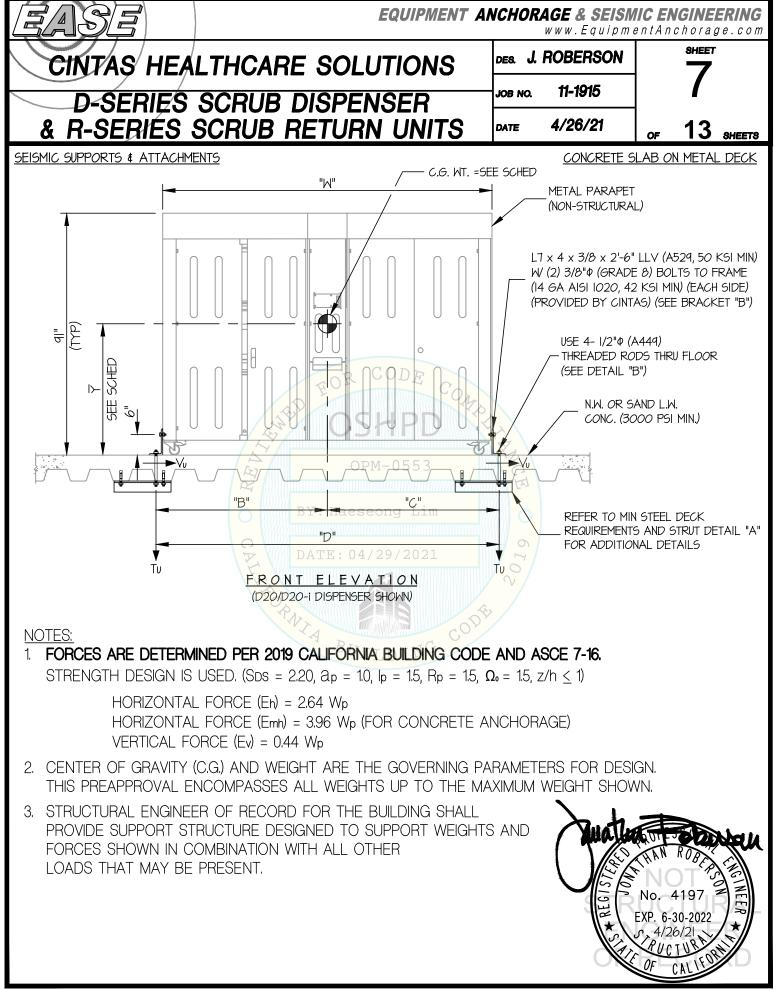


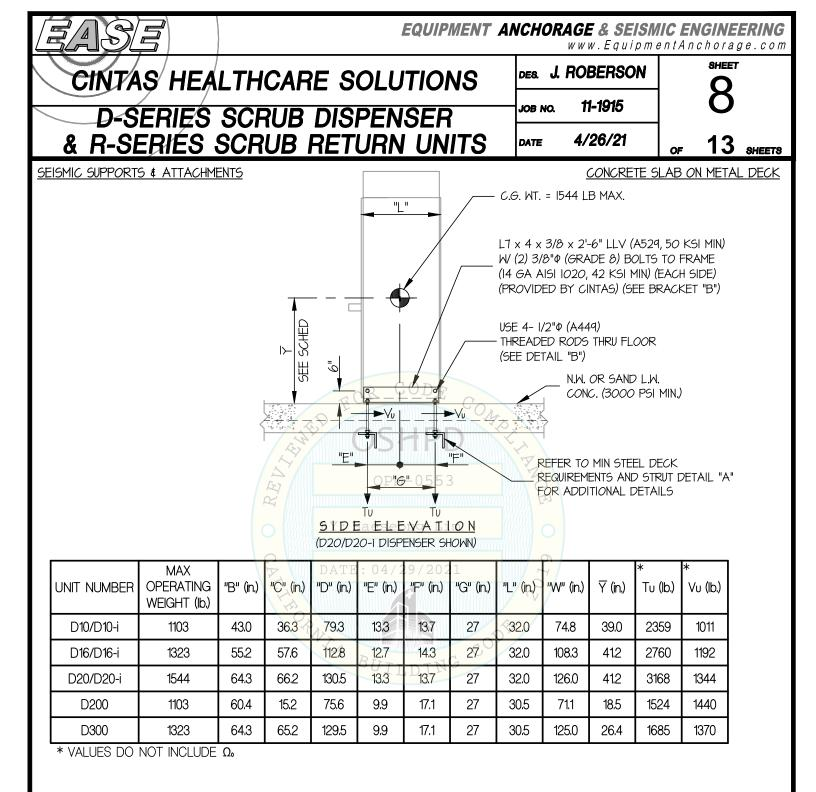





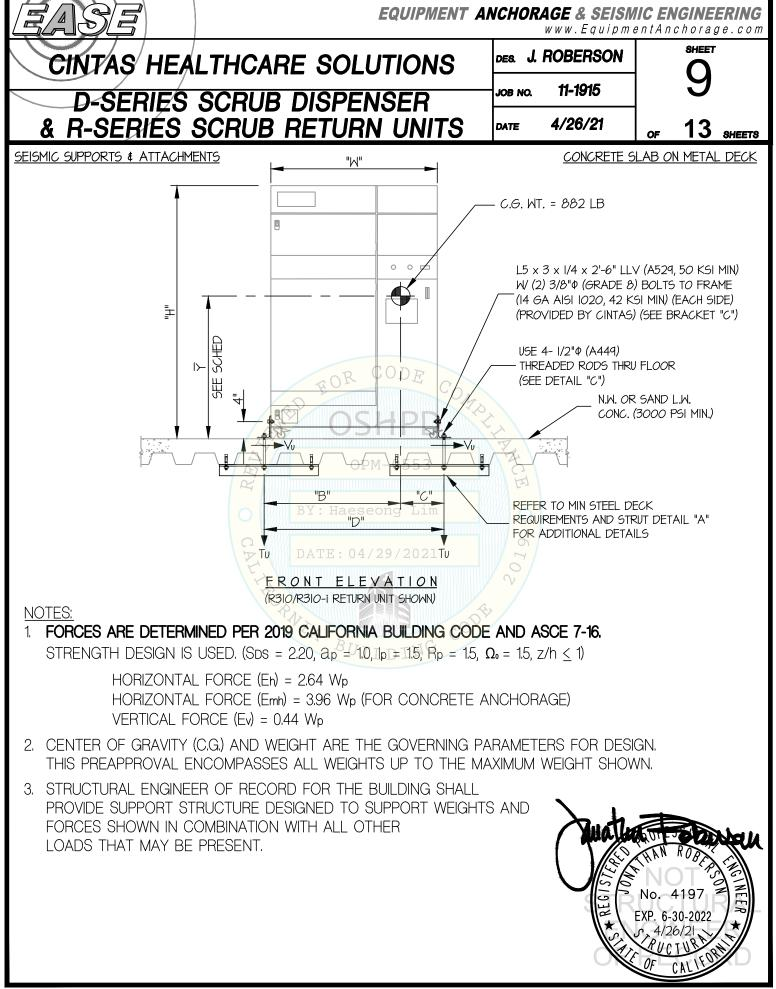
* VALUES INCLUDE Ω_0

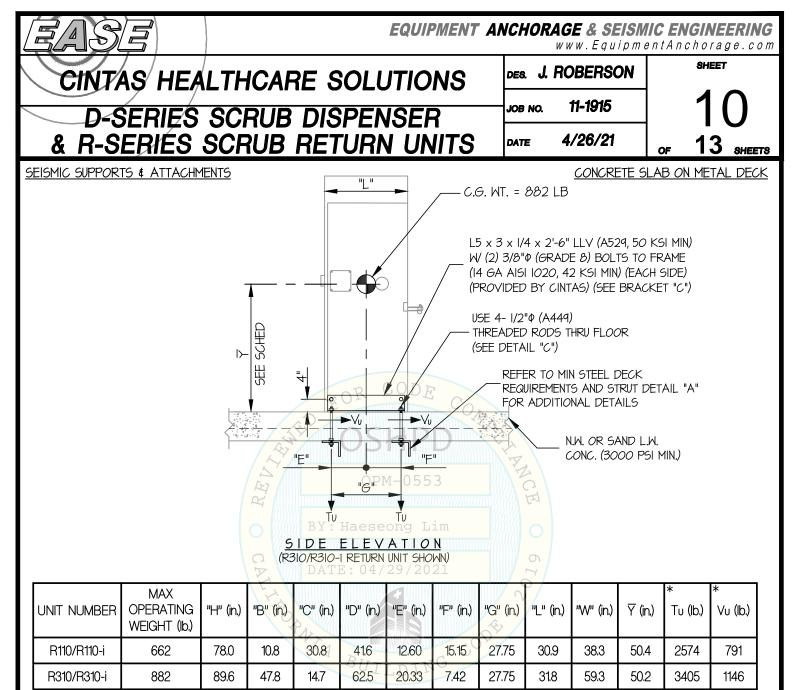












* VALUES DO NOT INCLUDE Ω_0



