

DEPARTMENT OF HEALTH CARE ACCESS AND INFORMATION FACILITIES DEVELOPMENT DIVISION

OFFICE USE ONLY
APPLICATION #: OPM-0636
nge.com
Z
0
202
<u> </u>

"A healthier California where all receive equitable, affordable, and quality healthcare"

MAMM



STATE OF CALIFORNIA - HEALTH AND HUMAN SERVICES AGENCY

Mailing Address: 1515 FAIRVIEW AVE, STE 205, MISSOULA, MT 59801

Telephone: (406) 541-3273

Title: Office Manager

Email: tiffany@easeco.com



DEPARTMENT OF HEALTH CARE ACCESS AND INFORMATION FACILITIES DEVELOPMENT DIVISION

Registered Design Professonal Preparing Engineering Recommendations									
Company Name: EASE LLC									
Name: Jonathan Roberson California License Number: S4197									
Mailing Address: 5877 Pine Ave., Suite 210, Chino Hills, CA 91709									
Telephone: (951) 295-1892									
HCAI Special Seismic Certification Preapproval (OSP)									
Special Seismic Certification is preapproved under OSP OSP Number:									
OR CODE C									
Certification Method									
Testing in accordance with:									
Other(s) (Please Specify):									
*Use of criteria other than those adopted by the California Building Standards Code, 2022 (CBSC 2022) for component supports and attachments are not permitted. For distribution system, interior partition wall, and suspended ceiling seismic bracings, test criteria other than those adopted in the CBSC 2022 may be used when approved by HCAI prior to testing.									
X Analysis									
Experience Data DATE: 07/06/2023									
Combination of Testing, Analysis, and/or Experience Data (Please Specify):									
HCAI Approval									
Date: <u>7/6/2023</u>									
Name: William Staehlin Title: Senior Structural Engineer									
Condition of Approval (if applicable):									

"A healthier California where all receive equitable, affordable, and quality healthcare"



STATE OF CALIFORNIA - HEALTH AND HUMAN SERVICES AGENCY



5877 Pine Ave, Ste. 210 Chino Hills, CA. 91709 Phn: (909) 606-7622

The Department of Health Care Access and Information
PREAPPROVAL OF MANUFACTURER'S CERTIFICATION
OPM-0636

THIS PREAPPROVAL CONFORMS TO THE 2019 CALIFORNIA BUILDING CODE

MANUFACTURER: GETINGE USA

Sheet: <u>1 of 10</u>

Date: 6/30/23

EQUIPMENT NAME:

GETINGE AQUADIS 56, WASHER/DISINFECTOR

GENERAL NOTES

- 1. THIS HCAI PREAPPROVAL OF MANUFACTURER'S CERTIFICATION (OPM) IS BASED ON THE 2022 CBC. THE DEMANDS (DESIGN FORCES) FOR USE WITH THIS OPM SHALL BE BASED ON THE 2022 CBC
- 2. THIS DOCUMENT MAY ONLY BE USED WITH THE EXPRESS WRITTEN CONSENT OF THE MANUFACTURER LISTED ABOVE FOR THE SPECIFIC PROJECT SITE AND INSTALLATION LOCATION. THIS DOCUMENT IS INVALID WITHOUT SUCH CONSENT.
- 3. THIS PREAPPROVAL CONFORMS TO THE 2022 CALIFORNIA BUILDING CODE WHERE SDS IS NOT GREATER THAN 2.30.
- 4. FORCES PER ASCE 7-16 SECTION 13.3.1, EQUATIONS 13.3-1, 13.3-2 & 13.3-3, WHERE SDS = 2.30, \mathbf{a}_p = 1.0, \mathbf{I}_p = 1.5, \mathbf{r}_p = 1.5,
- 5. THIS PREAPPROVAL COVERS ONLY THE SUPPORTS AND ATTACHMENTS OF THE EQUIPMENT TO THE STRUCTURE.
- ALL DESIGN FORCES SHOWN ON THE DRAWINGS ARE FACTORED LOADS THAT SHALL BE USED FOR STRENGTH DESIGN.
- 7. CONCRETE SLAB ON METAL DECK DETAIL VALID FOR DEMANDS SHOWN AT ANY ELEVATION IN THE BUILDING. (i.e. z/h < 1)
- 8. CONCRETE SLAB DETAIL VALID FOR DEMANDS SHOWN AT OR BELOW GRADE. (i.e. z/h = 0)

9. RESPONSIBILITIES OF THE STRUCTURAL ENGINEER OF RECORD OF THE BUILDING

- A. PROVIDE SUPPORTING STRUCTURE TO SUPPORT WEIGHTS AND FORCES SHOWN IN ADDITION TO ALL OTHER LOADS.
- B. VERIFY THAT THE INSTALLATION IS IN CONFORMANCE WITH THE 2022 CBC AND WITH THE DETAILS, MATERIAL AND GAGE OF THE UNIT WHERE ATTACHMENTS ARE MADE AGREE WITH THE INFORMATION SHOWN ON THE PREAPPROVAL DOCUMENTS.
- C. VERIFY THAT PROJECT SPECIFIC VALUES OF SDS & z/h RESULT IN SEISMIC FORCES (Eh, Ev) THAT DO NOT EXCEED THE VALUES ON THE DETAILS.
- D. VERIFY THAT THE CONCRETE SLAB TO WHICH THE EQUIPMENT IS ANCHORED MEETS THE REQUIREMENTS OF THE APPLICABLE ICC ESR REPORT. AND THIS OPM.
- E. VERIFY THAT THE ANCHORS ARE AN ADEQUATE DISTANCE FROM ANY SLAB EDGES OR OPENINGS (SEE TYPICAL DETAIL ON SHEET 2).
- F. VERIFY THAT ALL NEW OR EXISTING ANCHORS ARE AN ADEQUATE DISTANCE FROM THE UNIT ATTACHMENTS AND CHECK FOR INTERACTION WHERE OTHER ANCHORS ARE WITHIN 18" OR 6hef FROM THIS UNIT'S ANCHORS.



www.EquipmentAnchorage.com

GETINGE USA

GETINGE AQUADIS 56, WASHER/DISINFECTOR

DES. J. ROBERSON

JOB NO. 36-2304

DATE 6/30/23

SHEET

10 SHEETS

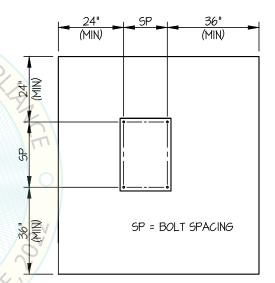
10. EXPANSION ANCHORS:

A. ATTACHMENT IS TO BE MADE WITH THE ANCHORS LISTED BELOW AND INSTALLED AS DESCRIBED IN THE CORRESPONDING ICC REPORT.

Anchor Diameter	Concrete Type	Min. f'c (psi)	Anchor Type	ICC Report No.	Min. Embed.	Min. Spacing	Min. Edge Dist.	Min. Conc. Thickness	Torque Test	Direct Tension Test
3/8"	Sand Light Weight	3000	Hilti Kwik Bolt TZ2	ESR-4266	2"	6.75"	12"	See Detail "A"	30 FT-LB	N/A
1/2"	Normal Weight	3000	Hilti Kwik Bolt TZ2	ESR-4266	3.25"	10"	24"	6"	50 FT-LB	3324 lb

- B. THIS PREAPPROVAL ALLOWS FOR UP TO A MAXIMUM OF 2 ADJACENT CONCRETE SLAB EDGES, 24" AWAY MINIMUM (i.e. CORNER).

 SEE ADJACENT DETAIL FOR ADDITIONAL MINIMUM ALLOWABLE CONCRETE EDGE DISTANCES.
- C. TESTING AND SPECIAL INSPECTION OF EXPANSION ANCHORS SHALL
 BE PERFORMED BY AN APPROVED INDEPENDENT AGENCY
 EMPLOYED BY THE FACILITY OWNER PER CBC 1704A & 1910A.5
 AND CAC 7-149. ALL REPORTS SHALL BE SENT TO THE INSPECTOR
 OF RECORD, OWNER AND THE ARCHITECT OR ENGINEER IN
 RESPONSIBLE CHARGE.
 - (i) AFTER AT LEAST 24 HOURS HAVE ELAPSED SINCE INSTALLATION,
 DIRECT PULL TENSION TEST OR TORQUE TEST AT LEAST 50% OF
 THE ANCHORS.
 - (ii) ACCEPTANCE CRITERIA:
 - DIRECT TENSION TEST: THE ANCHOR SHOULD HAVE NO OBSERVABLE MOVEMENT AT THE TEST LOAD. A PRACTICAL WAY TO DETERMINE OBSERVABLE MOVEMENT IS THAT THE WASHER BECOMES LOOSE.
 - TORQUE TEST: THE APPLICABLE TORQUE MUST BE ACHIEVED WITHIN THE FOLLOWING LIMITS: WEDGE TYPE: 1/2 TURN OF THE NUT
 - (iii) IF ANY ANCHOR FAILS, TEST ALL ANCHORS.
- D. AVOID DAMAGING EXISTING STEEL REINFORCING IN CONCRETE SLAB WHEN INSTALLING CONCRETE EXPANSION ANCHORS.
- E. PROVIDE FOR FULL THREAD ENGAGEMENT OF NUT & WASHER.
- 11. BOLTS THROUGH CONCRETE ON METAL DECK
 - A. BOLTS SHALL BE TORQUED BY 3/4 TURN OF THE NUTS AFTER THE SNUG TIGHT (THE SNUG-TIGHT CONDITION IS DEFINED AS THE TIGHTNESS REQUIRED TO BRING THE CONNECTED PLIES INTO FIRM CONTACT) CONDITION IS ACHIEVED, UNLESS OTHERWISE NOTED.
 - B. THROUGH BOLT HOLES SHALL BE 1/16" LARGER THAN BOLT SIZE (HOLE SIZE = BOLT SIZE + 1/16) FOR CONCRETE.
 - C. THROUGH-BOLTS IN CONCRETE SHALL RECEIVE SPECIAL INSPECTION AND TESTING (THROUGH BOLTS WITH STEEL TO STEEL CONNECTION IN TENSION DO NOT REQUIRE TENSION TESTING) IN ACCORDANCE WITH REQUIREMENTS FOR POST-INSTALLED ANCHORS.



TYPICAL CONCRETE EDGE DETAIL
(SLAB ON GRADE ONLY)



www.EquipmentAnchorage.com

GETINGE USA

GETINGE AQUADIS 56, WASHER/DISINFECTOR DES. J. ROBERSON

JOB NO. 36-2304

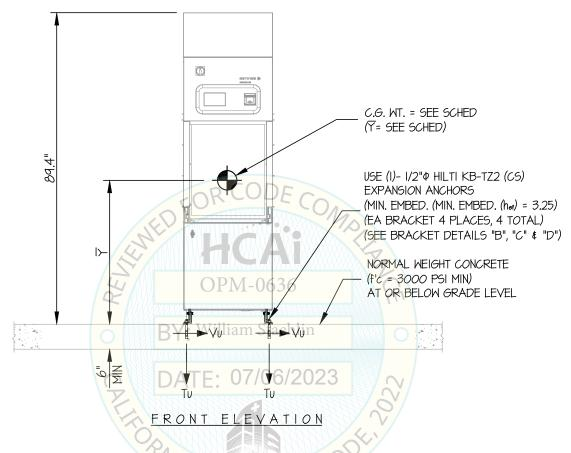
DATE 6/30/23

SHEET

F 10 SHEETS

SEISMIC SUPPORTS & ATTACHMENTS

CONCRETE SLAB



NOTES:

1. FORCES ARE DETERMINED PER 2022 CALIFORNIA BUILDING CODE AND ASCE 7-16. STRENGTH DESIGN IS USED. (EXAMPLE: SDS = 2.30, 2p = 1.0, 1p = 1.5, 2p = 1.5, 2p

HORIZONTAL FORCE (Eh) = 1.035 Wp

HORIZONTAL FORCE (Emh) = 2.07 Wp (FOR CONCRETE ANCHORAGE)

VERTICAL FORCE (E_V) = 0.46 W_p

- 2. THIS PREAPPROVAL ENCOMPASSES WEIGHTS AND VERTICAL C.G. POSITIONS NOT EXCEEDING VALUES SHOWN.
- 3. THIS CALCULATION WAS PREPARED WITHOUT KNOWLEDGE OF ANY SITE CONDITION. COMPATIBILITY FOR USE WITH A SITE SHALL BE EVALUATED BY THE STRUCTURAL ENGINEER OF RECORD OF THE INSTALLATION (SEOR), USE REQUIRES APPROVAL BY THE SEOR.
- 4. STRUCTURAL ENGINEER OF RECORD FOR THE INSTALLATION SHALL VERIFY ALL CONDITIONS, EVALUATE INTERACTION WITH ADJACENT EQUIPMENT AND ANCHORS, AND PROVIDE SUPPORT STRUCTURE DESIGNED TO SUPPORT WEIGHTS AND FORCES SHOWN IN COMBINATION WITH ALL OTHER LOADS THAT MAY BE PRESENT.





www.EquipmentAnchorage.com

GETINGE USA

GETINGE AQUADIS 56, WASHER/DISINFECTOR

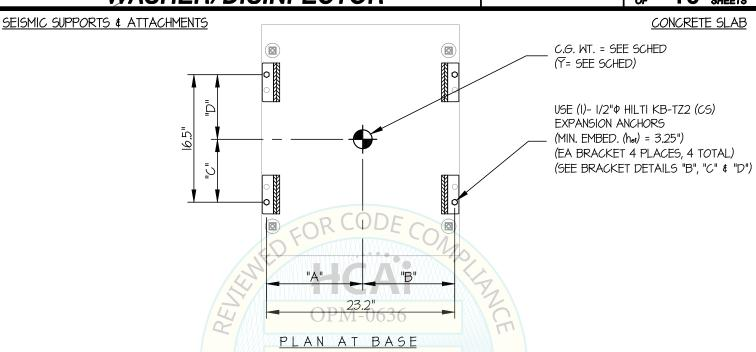
DES. J. ROBERSON

JOB NO. 36-2304

DATE 6/30/23


SHEET

10 SHEETS



UNIT SERIES BY:	WEIGHT (lb.)	lehlin Y (in.)	"A" (in.)	"B" (in.)	"C" (in.)	"D" (in.)	+ Tu (lb.)	+ Vu (lb.)
GETINGE AQUADIS 56, MANUAL DOOR	F: 5477/0	6/37.6	311.4	11.8	8.1	8.4	1530	375
GETINGE AQUADIS 56, AUTOMATIC DOOR	630	39.8	11.3	11.9	8.4	8.1	1929	434

OPINA BUILDING CODE!



⁺ VALUES INCLUDE Ω₀

www.EquipmentAnchorage.com

GETINGE USA

GETINGE AQUADIS 56, WASHER/DISINFECTOR

DES. J. ROBERSON

JOB NO. 36-2304

DATE

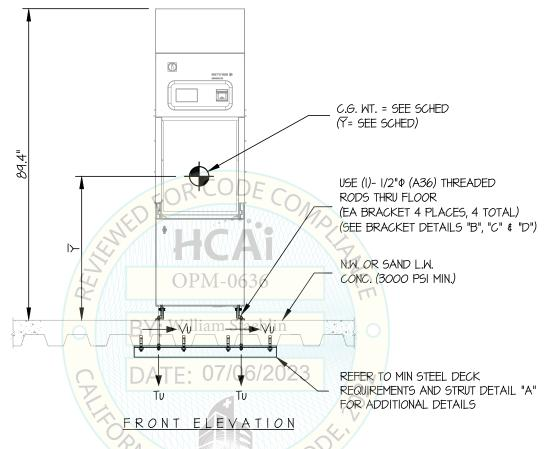
6/30/23

of 10 sheets

SHEET

SEISMIC SUPPORTS & ATTACHMENTS

CONCRETE SLAB ON METAL DECK



NOTES:

1. FORCES ARE DETERMINED PER 2022 CALIFORNIA BUILDING CODE AND ASCE 7-16. STRENGTH DESIGN IS USED. (EXAMPLE: SDS = 2.30, $2 \cdot p$ = 1.0, $1 \cdot p$ = 1.5, $1 \cdot p$ = 1.5, $1 \cdot p$ = 1.5, $1 \cdot p$ = 2.0, $1 \cdot p$ = 1.5, $1 \cdot$


HORIZONTAL FORCE (Eh) = 2.76 Wp

HORIZONTAL FORCE (Emh) = 5.52 Wp (FOR CONCRETE ANCHORAGE)

VERTICAL FORCE (Ev) = 0.46 Wp

- 2. THIS PREAPPROVAL ENCOMPASSES WEIGHTS AND VERTICAL C.G. POSITIONS NOT EXCEEDING VALUES SHOWN.
- 3. THIS CALCULATION WAS PREPARED WITHOUT KNOWLEDGE OF ANY SITE CONDITION. COMPATIBILITY FOR USE WITH A SITE SHALL BE EVALUATED BY THE STRUCTURAL ENGINEER OF RECORD OF THE INSTALLATION (SEOR). USE REQUIRES APPROVAL BY THE SEOR.
- 4. STRUCTURAL ENGINEER OF RECORD FOR THE INSTALLATION SHALL VERIFY ALL CONDITIONS, EVALUATE INTERACTION WITH ADJACENT EQUIPMENT AND ANCHORS, AND PROVIDE SUPPORT STRUCTURE DESIGNED TO SUPPORT WEIGHTS AND FORCES SHOWN IN COMBINATION WITH ALL OTHER LOADS THAT MAY BE PRESENT.





www.EquipmentAnchorage.com

GETINGE USA

GETINGE AQUADIS 56, WASHER/DISINFECTOR

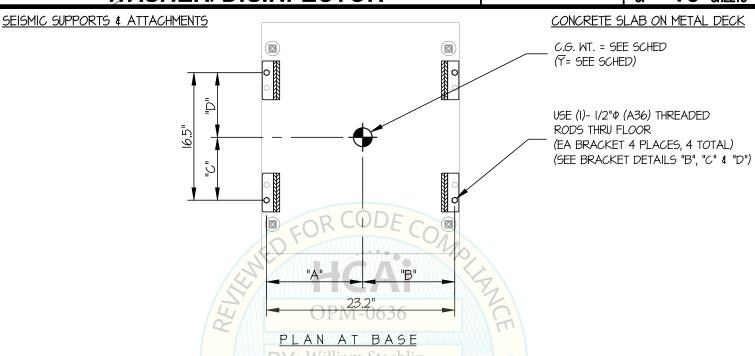
DES. J. ROBERSON

JOB NO. 36-2304

DATE 6/30/23


SHEET

10 SHEETS



UNIT SERIES	WEIGHT (lb.)	₹ (in.)	"A" (in.)	"B" (in.)	"C" (in.)	"D" (in.)	+ Tu (lb.)	+ Vu (lb.)
GETINGE AQUADIS 56, MANUAL DOOR	E: 547/06	37.62	3 11.4	11.8	8.1	8.4	2061	500
GETINGE AQUADIS 56, AUTOMATIC DOOR	630	39.8	11.3	11.9	8.4	8.1	2619	579

OPNIA BUILDING CODE



⁺ VALUES INCLUDE $\Omega_{\!\scriptscriptstyle 0}$

EASE

EQUIPMENT ANCHORAGE & SEISMIC ENGINEERING

www.EquipmentAnchorage.com

GETINGE USA

GETINGE AQUADIS 56, WASHER/DISINFECTOR

DES. J. ROBERSON

JOB NO. 36-2304

DATE 6/30/23

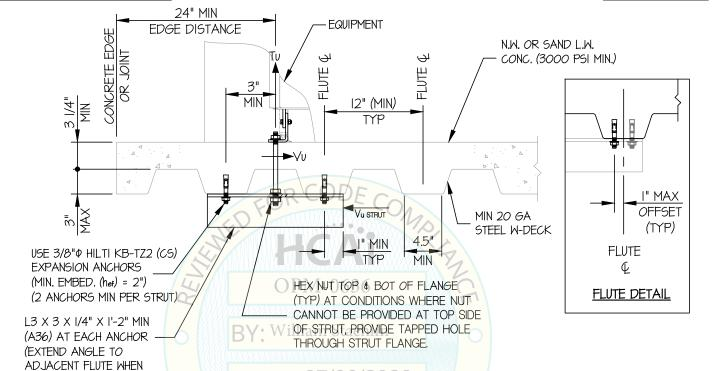
SHEET

10 SHEETS

SEISMIC SUPPORTS & ATTACHMENTS


THREADED ROD OCCURS AT FLUTE)

CONCRETE DETAIL



MIN STEEL DECK REQUIREMENTS AND STRUT DETAIL

07/06/2023



EQUIPMENT ANCHORAGE & SEISMIC ENGINEERING www.EquipmentAnchorage.com SHEET

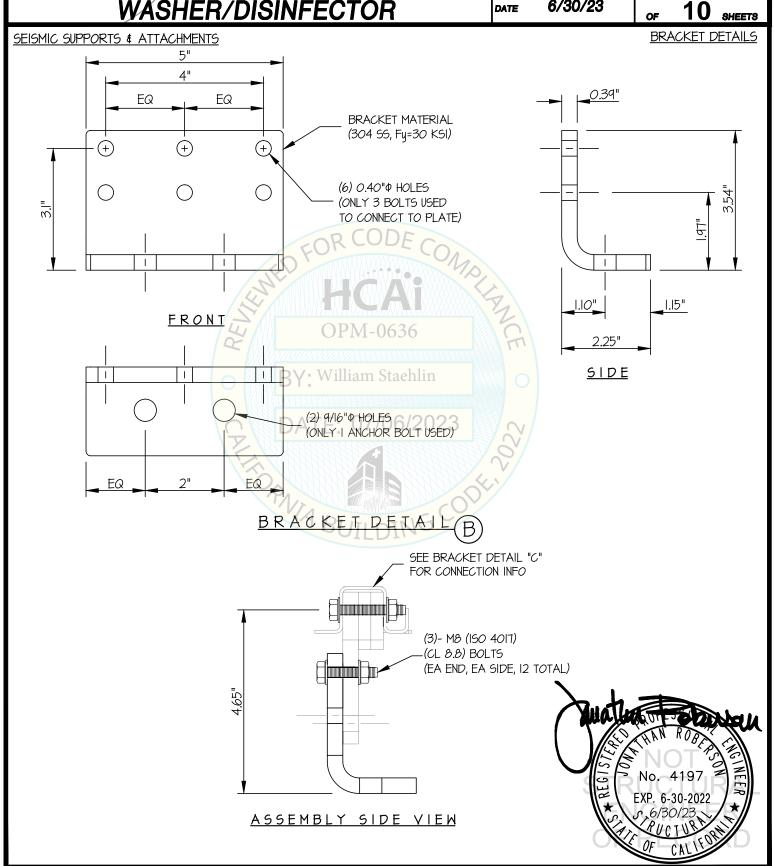
GETINGE USA

36-2304 JOB NO.

DES. J. ROBERSON

GETINGE AQUADIS 56, WASHER/DISINFECTOR

6/30/23 SHEETS



www.EquipmentAnchorage.com

GETINGE USA

GETINGE AQUADIS 56, WASHER/DISINFECTOR

DES. J. ROBERSON

36-2304 JOB NO.

6/30/23 DATE

BRACKET MATERIAL (304 SS, Fy=30 KSI)

(12) 0.40"Φ HOLES

SHEET

SHEETS BRACKET DETAILS

SEISMIC SUPPORTS & ATTACHMENTS

19.5" (5) 0.40"Φ HOLES (TOP ROW) 2.04<u>"</u> 8.44" 3.75" 4.65" 3.8 0 0 0 0 0 0

OPM-0636

BRACKET DETAIL


UNIT FRAME (5)- M8 (ISO 4017) (14 GA, A446, Fy=40 KSI) (CL 8.8) BOLTS

> FOR CONNECTION INFO SEE BRACKET DETAIL "B" FOR CONNECTION INFO

SEE BRACKET DETAIL "D"

BRACKET DETAIL "C"

ASSEMBLY SIDE VIEW



www.EquipmentAnchorage.com

GETINGE USA

GETINGE AQUADIS 56, WASHER/DISINFECTOR

DES. J. ROBERSON

JOB NO. 36-2304

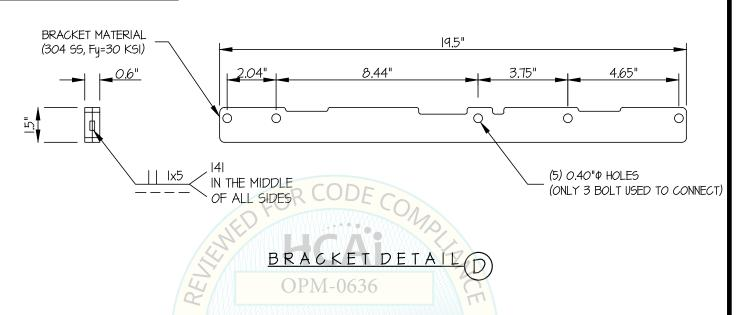
DATE 6/30/23

10

OF 10 SHEETS

SEISMIC SUPPORTS & ATTACHMENTS

BRACKET DETAILS



(5)- M8 (ISO 4017)

(CL 8.8) BOLTS

DATE:

BRACKET DETAIL "D"

SEE BRACKET DETAIL "B"
FOR CONNECTION INFO

BRACKET DETAIL "C"

ASSEMBLY SIDE VIEW

