

#### OFFICE OF STATEWIDE HEALTH PLANNING AND DEVELOPMENT **FACILITIES DEVELOPMENT DIVISION**

APPLICATION FOR OSHPD PREAPPROVAL OF	OFFICE USE ONLY APPLICATION #: OPM-0648								
MANUFACTURER'S CERTIFICATION (OPM)									
OSHPD Preapproval of Manufacturer's Certification (OPM)									
Type: X New Renewal/Update									
Manufacturer Information									
Manufacturer: Carestream Health									
Manufacturer's Technical Representative: Christopher Kralles									
Mailing Address: 1049 Ridge Road West, Rochester, NY 14615									
Telephone: (585) 506-2164 Email: christopher.kralles@carestreamhealth.com									
EOR CODE CO.									
Product Information OSHPD									
Product Name: DRX-Compass Generator	T.								
Product Type: Other Electrical & Mechanical Components Radiology Imaging Sy	ystem								
Product Model Number: N/A BY: William Staehlin									
General Description: Provides Electrical Power to Fluoroscopy & General									
DATE: 10/06/2021	2016								
Applicant Information									
Applicant Company Name: EASE LLC.									
Contact Person: Tiffany Tonn									

Mailing Address: 1515 FAIRVIEW AVE, STE 205, MISSOULA, MT 59801

Telephone: (406) 541-3273 Email: tiffany@easeco.com

Title: Office Manager

"Access to Safe. Quality Healthcare Environments that Meet California's Diverse and Dynamic Needs"

STATE OF CALIFORNIA - HEALTH AND HUMAN SERVICES AGENCY







## OFFICE OF STATEWIDE HEALTH PLANNING AND DEVELOPMENT FACILITIES DEVELOPMENT DIVISION

Registered Design Professonal Preparing Engineering Recommendations								
Company Name: EASE								
Name: Jonathan Roberson California License Number: S4197								
Mailing Address: 5877 Pine Ave., Suite 210, Chino Hills, CA 91709								
Telephone:         (951) 295-1892         Email:         jon@EASECo.com								
OSHPD Special Seismic Certification Preapproval (OSP)								
Special Seismic Certification is preapproved under OSP  OSP Number: OSP-0703								
OD GODE								
Certification Method								
Testing in accordance with:    ICC-ES AC156 FM 1950-16								
Other(s) (Please Specify):								
*Use of criteria other than those adopted by the California Building Standards Code, 2019 (CBSC 2019) for component supports and attachments are not permitted. For distribution system, interior partition wall, and suspended ceiling seismic bracings, test								
criteria other than those adopted in the CBSC 2019 may be used when applicable by OSHPD prior to testing.								
X Analysis								
Experience Data  DATE: 10/06/2021								
Combination of Testing, Analysis, and/or Experience Data (Please Specify):								
CODE								
OSHPD Approval  BUILDING								
Date: 10/6/2021								
Name: William Staehlin Title: Senior Structural Engineer								
Condition of Approval (if applicable):								

"Access to Safe. Quality Healthcare Environments that Meet California's Diverse and Dynamic Needs"









5877 Pine Ave, Ste. 210 Chino Hills, CA. 91709 Phn: (909) 606-7622

Office of Statewide Health Planning and Development

# PREAPPROVAL OF MANUFACTURER'S CERTIFICATION OPM-0648

THIS PREAPPROVAL CONFORMS TO THE 2019 CALIFORNIA BUILDING CODE

MANUFACTURER: EQUIPMENT NAME:

**CARESTREAM HEALTH, INC** 

**COMPASS SYSTEM GENERATOR** 

Sheet: <u>1 of 6</u> Date: 10/1/21

### **GENERAL NOTES**

- 1. THIS OSHPD PREAPPROVAL OF MANUFACTURER'S CERTIFICATION (OPM) IS BASED ON THE 2019 CBC. THE DEMANDS (DESIGN FORCES) FOR USE WITH THIS OPM SHALL BE BASED ON THE 2019 CBC
- 2. THIS DOCUMENT MAY ONLY BE USED WITH THE EXPRESS WRITTEN CONSENT OF THE MANUFACTURER LISTED ABOVE FOR THE SPECIFIC PROJECT SITE AND INSTALLATION LOCATION. THIS DOCUMENT IS INVALID WITHOUT SUCH CONSENT.
- 3. THIS PREAPPROVAL CONFORMS TO THE 2019 CALIFORNIA BUILDING CODE WHERE SDS IS NOT GREATER THAN 2.00 & 2.30. SEE DETAIL FOR APPLICABILITY
- 4. FORCES PER ASCE 7-16 SECTION 13.3.1, EQUATIONS 13.3-1, 13.3-2 & 13.3-3,
  - WHERE SDS = 2.30,  $a_p$  = 2.5,  $I_p$  = 1.5,  $R_p$  = 6.0, z/h = 0 AT CONCRETE SLAB. SEE FOLLOWING SHEETS FOR  $\Omega_o$  WHERE SDS = 2.00,  $a_p$  = 2.5,  $I_p$  = 1.5,  $R_p$  = 6.0, z/h = 0 AT CONCRETE SLAB &  $z/h \le 1$  AT CONCRETE SLAB ON METAL DECK. SEE FOLLOWING SHEETS FOR  $\Omega_o$
- 5. THIS PREAPPROVAL COVERS ONLY THE SUPPORTS AND ATTACHMENTS OF THE EQUIPMENT TO THE STRUCTURE.
- ALL DESIGN FORCES SHOWN ON THE DRAWINGS ARE FACTORED LOADS THAT SHALL BE USED FOR STRENGTH DESIGN.
- 7. CONCRETE SLAB ON METAL DECK DETAIL VALID FOR DEMANDS SHOWN AT ANY ELEVATION IN THE BUILDING. (i.e. z/h < 1)
- 8. CONCRETE SLAB DETAIL VALID FOR DEMANDS SHOWN AT OR BELOW GRADE. (i.e. z/h = 0)

#### 9. RESPONSIBILITIES OF THE STRUCTURAL ENGINEER OF RECORD OF THE BUILDING

- A. PROVIDE SUPPORTING STRUCTURE TO SUPPORT WEIGHTS AND FORCES SHOWN IN ADDITION TO ALL OTHER LOADS.
- B. VERIFY THAT THE INSTALLATION IS IN CONFORMANCE WITH THE 2019 CBC AND WITH THE DETAILS, MATERIAL AND GAGE OF THE UNIT WHERE ATTACHMENTS ARE MADE AGREE WITH THE INFORMATION SHOWN ON THE PREAPPROVAL DOCUMENTS.
- C. VERIFY THAT PROJECT SPECIFIC VALUES OF SDS & z/h RESULT IN SEISMIC FORCES (Eh, Ev ) THAT DO NOT EXCEED THE VALUES ON THE DETAILS.
- D. VERIFY THAT THE CONCRETE SLAB TO WHICH THE EQUIPMENT IS ANCHORED MEETS THE REQUIREMENTS OF THE APPLICABLE ICC ESR REPORT AND THIS OPM.
- E. VERIFY THAT THE ANCHORS ARE AN ADEQUATE DISTANCE FROM ANY SLAB EDGES OR OPENINGS (SEE TYPICAL DETAIL ON SHEET 2).
- F. VERIFY THAT ALL NEW OR EXISTING ANCHORS ARE AN ADEQUATE DISTANCE FROM THE UNIT ATTACHMENTS AND CHECK FOR INTERACTION WHERE OTHER ANCHORS ARE WITHIN 18" OR 6hef FROM THIS UNIT'S ANCHORS.



www.EquipmentAnchorage.com

### CARESTREAM HEALTH, INC

## COMPASS SYSTEM GENERATOR

DES. J. ROBERSON

**JOB NO.** 11-2104

DATE 10/1/21

SHEET 2

**6** знеетз

#### 10. EXPANSION ANCHORS:

A. ATTACHMENT IS TO BE MADE WITH THE ANCHORS LISTED BELOW AND INSTALLED AS DESCRIBED IN THE CORRESPONDING ICC REPORT.

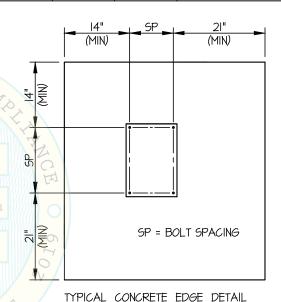
Anchor Diameter	Concrete Type	Min. f'c (psi)	Anchor Type	ICC Report No.	Min. Embed.	Min. Spacing	Min. Edge Dist.	Min. Conc. Thickness	Torque Test	Direct Tension Test
1/2"	Sand Light Weight	3000	Hilti Kwik Bolt TZ2	ESR-4266	2"	9"	16"	3.25"	50 FT-LB	1190 lb
1/2"	Normal Weight	3000	Hilti Kwik Bolt TZ2	ESR-4266	2"	8"	14"	4"	50 FT-LB	1983 lb

- B. THIS PREAPPROVAL ALLOWS FOR UP TO A MAXIMUM OF 2 ADJACENT CONCRETE SLAB EDGES, 14" OR 16" AWAY MINIMUM (i.e. CORNER).

  SEE ADJACENT DETAIL FOR ADDITIONAL MINIMUM ALLOWABLE CONCRETE EDGE DISTANCES.
- C. TESTING AND SPECIAL INSPECTION OF EXPANSION ANCHORS SHALL
  BE PERFORMED BY AN APPROVED INDEPENDENT AGENCY
  EMPLOYED BY THE FACILITY OWNER PER CBC 1704A & 1910A.5
  AND CAC 7-149. ALL REPORTS SHALL BE SENT TO THE INSPECTOR
  OF RECORD, OWNER AND THE ARCHITECT OR ENGINEER INO PM 0 6 4 8
  RESPONSIBLE CHARGE.
  - (i) AFTER AT LEAST 24 HOURS HAVE ELAPSED SINCE INSTALLATION, Staehlir DIRECT PULL TENSION TEST OR TORQUE TEST AT LEAST 50% OF THE ANCHORS.
  - (ii) ACCEPTANCE CRITERIA:
    - DIRECT TENSION TEST: THE ANCHOR SHOULD HAVE NO OBSERVABLE MOVEMENT AT THE TEST LOAD. A PRACTICAL WAY TO DETERMINE OBSERVABLE MOVEMENT IS THAT THE WASHER BECOMES LOOSE.
    - TORQUE TEST: THE APPLICABLE TORQUE MUST BE ACHIEVED WITHIN THE FOLLOWING LIMITS: WEDGE TYPE: 1/2 TURN OF THE NUT
  - (iii) IF ANY ANCHOR FAILS, TEST ALL ANCHORS.
- D. AVOID DAMAGING EXISTING STEEL REINFORCING IN CONCRETE SLAB WHEN INSTALLING CONCRETE EXPANSION ANCHORS.
- E. PROVIDE FOR FULL THREAD ENGAGEMENT OF NUT & WASHER.
- 11. BOLTS THROUGH CONCRETE ON METAL DECK

A. BOLTS SHALL BE TORQUED BY 3/4 TURN OF THE NUTS AFTER THE SNUG TIGHT (THE SNUG-TIGHT CONDITION IS DEFINED AS THE TIGHTNESS REQUIRED TO BRING THE CONNECTED PLIES INTO FIRM CONTACT) CONDITION IS ACHIEVED, UNLESS OTHERWISE NOTED.

- B. THROUGH BOLT HOLES SHALL BE 1/16" LARGER THAN BOLT SIZE
- C. (HOLE SIZE = BOLT SIZE + 1/16) FOR CONCRETE.
- D. THROUGH-BOLTS IN CONCRETE SHALL RECEIVE SPECIAL INSPECTION AND TESTING (THROUGH BOLTS WITH STEEL TO STEEL CONNECTION IN TENSION DO NOT REQUIRE TENSION TESTING) IN ACCORDANCE WITH REQUIREMENTS FOR POST-INSTALLED ANCHORS.



(SLAB ON GRADE ONLY)

No. 4197 EXP. 6-30-2022

www.EquipmentAnchorage.com

### CARESTREAM HEALTH, INC

## COMPASS SYSTEM GENERATOR

DES. J. ROBERSON

**JOB NO.** 11-2104

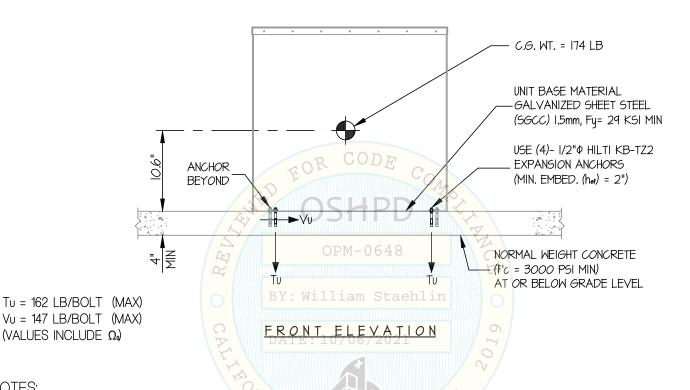
DATE 10/1/21

3

ғ **6 з**неетз

SEISMIC SUPPORTS & ATTACHMENTS

CONCRETE SLAB



#### NOTES:

1. FORCES ARE DETERMINED PER 2019 CALIFORNIA BUILDING CODE AND ASCE 7-16.

STRENGTH DESIGN IS USED. (SDS = 2.30, 2p = 2.5, p = 1.5, Rp = 6.0,  $\Omega_0 = 2.0$ , z/h = 0)

HORIZONTAL FORCE (Eh) = 1.035 Wp

HORIZONTAL FORCE (Emh) = 2.07 Wp (FOR CONCRETE ANCHORAGE)

VERTICAL FORCE (Ev) = 0.46 Wp

- 2. CENTER OF GRAVITY (C.G.) AND WEIGHT ARE THE GOVERNING PARAMETERS FOR DESIGN. THIS PREAPPROVAL ENCOMPASSES ALL WEIGHTS UP TO THE MAXIMUM WEIGHT SHOWN.
- 3. STRUCTURAL ENGINEER OF RECORD FOR THE BUILDING SHALL PROVIDE SUPPORT STRUCTURE DESIGNED TO SUPPORT WEIGHTS AND FORCES SHOWN IN COMBINATION WITH ALL OTHER LOADS THAT MAY BE PRESENT.
- 4. GENERATOR (UUT-2102-5) HAS OBTAINED SPECIAL SEISMIC CERTIFICATION REFER TO OSP-0703.
- 5. SEE GENERAL NOTES: SHEETS 1 AND 2



www.EquipmentAnchorage.com

### CARESTREAM HEALTH, INC

# COMPASS SYSTEM GENERATOR

DES. J. ROBERSON

**JOB NO.** 11-2104

DATE

10/1/21

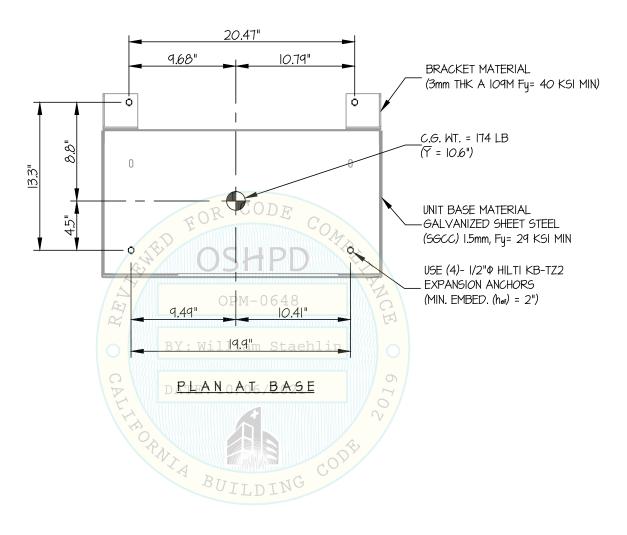
SHEET


4

ог 6 внеетв

SEISMIC SUPPORTS & ATTACHMENTS

CONCRETE SLAB





www.EquipmentAnchorage.com

### CARESTREAM HEALTH, INC

## COMPASS SYSTEM GENERATOR

DES. J. ROBERSON

**JOB NO.** 11-2104

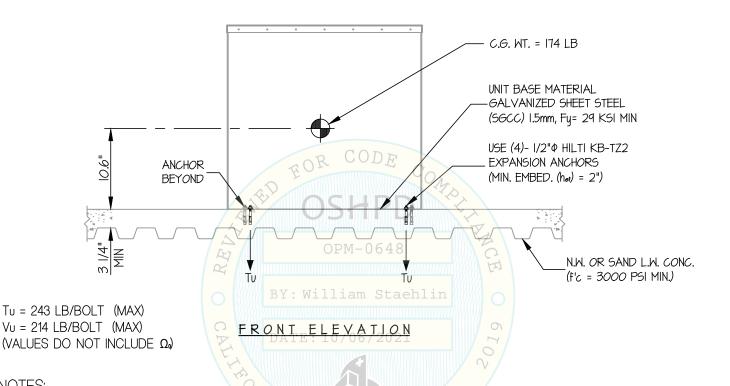
DATE 10/1/21

5

6 знеетз

SEISMIC SUPPORTS & ATTACHMENTS

CONCRETE SLAB ON METAL DECK



#### NOTES:

1. FORCES ARE DETERMINED PER 2019 CALIFORNIA BUILDING CODE AND ASCE 7-16

STRENGTH DESIGN IS USED. (SDS = 2.00 ap = 2.5, p = 1.5, Rp = 6.0,  $\Omega_0$  = 2.0,  $z/h \le 1$ )

HORIZONTAL FORCE (En) = 1.50 Wp

HORIZONTAL FORCE (Emh) = 3.00 Wp (FOR CONCRETE ANCHORAGE)

VERTICAL FORCE (Ev) = 0.40 Wp

2. CENTER OF GRAVITY (C.G.) AND WEIGHT ARE THE GOVERNING PARAMETERS FOR DESIGN. THIS PREAPPROVAL ENCOMPASSES ALL WEIGHTS UP TO THE MAXIMUM WEIGHT SHOWN.

3. STRUCTURAL ENGINEER OF RECORD FOR THE BUILDING SHALL PROVIDE SUPPORT STRUCTURE DESIGNED TO SUPPORT WEIGHTS AND FORCES SHOWN IN COMBINATION WITH ALL OTHER

LOADS THAT MAY BE PRESENT.

4. PATIENT TABLE (UUT-2102-5) HAS OBTAINED SPECIAL SEISMIC CERTIFICATION REFER TO OSP-0703.

5. SEE GENERAL NOTES: SHEETS 1 AND 2

www.EquipmentAnchorage.com

OF

### CARESTREAM HEALTH, INC

# COMPASS SYSTEM GENERATOR

DES. J. ROBERSON

JOB NO. 11-2104

DATE 10/1/21

8HEET

6 SHEETS

SEISMIC SUPPORTS & ATTACHMENTS

