

DEPARTMENT OF HEALTH CARE ACCESS AND INFORMATION FACILITIES DEVELOPMENT DIVISION

all del i lui					
APPLICATION FOR HCAI PREAPPROVAL OF MANUFACTURER'S CERTIFICATION (OPM)		OFFICE USE ONLY APPLICATION #: OPM-0658			
Type: X New Renewal/Update					
Manufacturer Information					
Manufacturer: nSight Surgical					
Manufacturer's Technical Representative: Nathaniel Sm	nith				
Mailing Address: 751 Clayton Street, San Francisco, Ca	\ 94117				
Telephone: () -	il: nsmith@nsightsurgica	al.ai			
ED FO	1/0				
Product Information					
Product Information		7			
Product Name: nSight Surgical Truss	PM-0658				
Product Type: Camera Truss and Cabling Apparatus					
Product Model Number: 01-110-00 BY: W	illiam Staehlin				
General Description: Camera wall mount system					
CIDATE	: 06/05/2022	0			
	+	20			
Applicant Information					
Applicant Company Name: Rutherford + Chekene	CO				
Contact Person: Angela Weng	UILDING				
Mailing Address: 375 Beale St Suite 310, San Francisco	o, CA 94105				

"Access to Safe, Quality Healthcare Environments that Meet California's Diverse and Dynamic Needs"





Telephone: (415) 568-4441

Title: Associate Principal

Email: aweng@ruthchek.com



DEPARTMENT OF HEALTH CARE ACCESS AND INFORMATION FACILITIES DEVELOPMENT DIVISION

Registered Design Professonal Preparing Engineering Recommendations						
Company Name: RUTHERFORD + CHEKENE						
Name: Angela Weng California License Number: S6212						
Mailing Address: 375 Beale Street, Suite 310, San Francisco, CA 94105						
Telephone: (415) 568-4441 Email: aweng@ruthchek.com						
HCAI Special Seismic Certification Preapproval (OSP)						
Special Seismic Certification is preapproved under OSP OSP Number:						
OR CODE CO						
Certification Method						
Testing in accordance with:						
Other(s) (Please Specify):						
*Use of criteria other than those adopted by the California Building Standards Code, 2019 (CBSC 2019) for component supports and attachments are not permitted. For distribution system, interior partition wall, and suspended ceiling seismic bracings, test criteria other than those adopted in the CBSC 2019 may be used when approved by HCAI prior to testing.						
X Analysis						
Experience Data DATE: 06/05/2022						
Combination of Testing, Analysis, and/or Experience Data (Please Specify):						
HCAI Approval						
Date: 6/5/2022						
Name: William Staehlin Title: Senior Structural Engineer						
Condition of Approval (if applicable):						

"Access to Safe, Quality Healthcare Environments that Meet California's Diverse and Dynamic Needs"





CALIFORNIA DEPARTMENT OF HEALTH CARE ACCESS AND INFORMATION HCAI PREAPPROVAL OF MANUFACTURER'S CERTIFICATION

OPM-0658

THIS PRE-APPROVAL CONFORMS TO THE 2019 CALIFORNIA BUILDING CODE

EQUIPMENT MANUFACTURER: nSight

EQUIPMENT TYPE: CAMERA TRUSS SYSTEM

GENERAL NOTES

- 1. THIS HCAI PREAPPROVAL OF MANUFACTURER'S CERTIFICATION (OPM) IS BASED ON THE CBC 2019. THE DEMAND (DESIGN FORCES) FOR USE WITH THIS OPM MUST BE BASED ON THE CBC 2019.
- 2. THIS PREAPPROVAL COVERS ONLY THE SUPPORTS AND ATTACHMENTS OF THE EQUIPMENT TO THE STRUCTURE.
- 3. FORCES PER ASCE 7-16 SECTION 13.3.1, EQUATIONS 13.3-1, 13.3-2, AND 13.3-3, WHERE

 $S_{DS} = 2.5$

 $a_P = 1.0$

l₀= 1.5

 $R_p = 1.5$

 $\Omega_0 = 2.0$

z/h = 1.0 MAXIMUM

- 4. ALL ANCHOR FORCES SHOWN ON THE DRAWINGS ARE FACTORED LOADS THAT SHALL BE USED OPM-0658 FOR STRENGTH DESIGN.
- 5. SHEET METAL SCREWS SHALL BE HILTI SELF-DRILLING AND SELF-PIERCING SCREWS PER

DATE: 06/05/2022

6. POWER ACTUTATED FASTENERS SHALL BE HILTI X-U PAFS PER ICC-ES ESR-2269.

SCREW ANCHORS

- 1. SCREW ANCHORS SHALL BE LIMITED TO SIMPSON TITEN HD (ICC ESR-2713), U.O.N. USE ONLY SCREW ANCHORS THAT HAVE BEEN ISSUED AN ICC-ES REPORT IN ACCORDANCE WITH THE PROVISIONS OF ICC-ES AC193. ANCHOR SYSTEMS SHOULD BE APPROVED FOR USE IN CRACKED CONCRETE AND SEISMIC DESIGN CATEGORIES A THROUGH F PER SECTION 2.0 OF THE ICC-ESR.
- 2. DRILLING: INSTALL EACH ANCHOR BY DRILLING A PILOT HOLE INTO THE CONCRETE USING A HANDHELD ELECTRO-PNEUMATIC ROTARY HAMMER DRILL WITH A CARBIDE-TIPPED DRILL BIT CONFORMING TO ANSI B212.15-1994. THE PILOT HOLE MUST HAVE THE SAME NOMINAL DIAMETER AS THE NOMINAL DIAMETER OF THE ANCHOR.
- 3. INSTALLATION: DUST AND DEBRIS IN THE HOLE MUST BE REMOVED USING OIL-FREE COMPRESSED COMPRESSED AIR. THE ANCHOR MUST BE INSTALLED INTO THE HOLE TO THE SPECIFIED EMBEDMENT DEPTH USING A SOCKET WRENCH OR POWERED IMPACT WRENCH. MAXIMUM INSTALLATION TORQUE AND MAXIMUM IMIPACT WRENCH TORQUE RATING REQUIREMENTS ARE GIVEN IN TABLE BELOW.

ANCHOR DIAMETER			MAX IMPACT WRENCH TORQUE RATING (FT-LBS)
1/4"	2 1/2"	24	125



Structural | Geotechnical 375 Beale Street, Suite 310 San Francisco CA 94105

T 415 568 4400 F 415 618 0684 www.ruthchek.com

nSight SURGICAL TRUSS

BY: ce by Will R+C JOB No.: DATE: M-0658: Reviev **AS NOTED** d for **05/24/202**2

m Staehlin 2021-066S

Sheets: 1 OF 6 Sheet No.: 3 of 8

5. TESTING: ANCHORS SHALL BE FIELD TESTED IN PLACE FOR INSTALLATION VERIFICATION IN ACCORDANCE WITH CBC 2019 SECTION 1910A.5. TESTING OF ANCHORS SHALL BE DONE IN THE PRESENCE OF THE SPECIAL INSPECTOR AND A REPORT OF THE TEST RESULTS SHALL BE SUBMITTED TO THE ENFORCEMENT AGENCY. IF ANCHORS FAIL THE TESTING REQUIREMENTS, THE ADDITIONAL TESTING REQUIREMENTS SHALL BE ACCEPTABLE TO THE ENFORCEMENT AGENCY.

THE SPECIAL INSPECTOR WILL TEST 10% OF ANCHORS IN THE PRESENCE OF THE INSPECTOR OF IF ANY ANCHOR FAILS TESTING, ALL ANCHORS OF THE SAME CATEGORY, NOT PREVIOUSLY TESTED, SHALL BE TESTED UNTIL 20 CONSECUTIVE ANCHORS PASS THE TEST REQUIREMENTS AT NO ADDITIONAL COST TO THE OWNER. THE INITIAL TESTING FREQUENCY SHALL THEN BE RESUMED.

ALL TEST EQUIPMENT (INCLUDING TORQUE WRENCHES) IS TO BE CALIBRATED BY AN APPROVED TESTING AGENCY IN ACCORDANCE WITH STANDARD RECOGNIZED PROCEDURES.

TESTING SHOULD OCCUR 24 HOURS MINIMUM AFTER INSTALLATION. REQUIRED TEST TENSION LOAD SHALL BE DETERMINED AS EITHER TWICE THE MAXIMUM ALLOWABLE TENSION LOAD OR ONE AND A QUARTER (1 1/4) TIMES THE MAXIMUM DESIGN STRENGTH OF ANCHOR AS PROVIDED IN THE ICC-ESR OR DETERMINED IN ACCORDANCE WITH CHAPTER 17 OF ACI 318.

FOR 1/4" DIAMETER SIMPSON TITEN HD, TENSION TEST LOAD IS 3810 LBS.

RESPONSIBILITIES OF THE STRUCTURAL ENGINEER OF RECORD (SEOR)

THE STRUCTURAL ENGINEER OF RECORD (SEOR) SHALL: 1658

- 1. VERIFY THAT THE PROJECT SPECIFIC VALUES OF S_{DS} AND Z/H RESULTS IN SEISMIC FORCES THAT DO NOT EXCEED THE VALUES ON THE DETAILS.
- 2. VERIFY THE ADEQUACY OF THE STRUCTURE WHICH SUPPORTS THE EQUIPMENT FOR THE LOADS AND FORCES SHOWN, IN ADDITION TO ALL OTHER LOADS.
- 3. PROVIDE AND DESIGN ANY SUPPORTING MEMBERS THAT ARE REQUIRED TO SUPPORT THE LOADS AND FORCES SHOWN, FROM THE EQUIPMENT.
- 4. VERIFY THAT ANY CONCRETE TO WHICH THE EQUIPMENT IS ANCHORED MEETS THE REQUIREMENTS OF THE ICC ESR.
- 5. VERIFY THAT THE INSTALLATION IS IN CONFORMANCE WITH THE CBC AND WITH THE DETAILS SHOWN IN THIS PREAPPROVAL.
- 6. VERIFY THAT THE ACTUAL EQUIPMENT'S WEIGHT, CENTER OF GRAVITY (CG) LOCATION, ATTACHMENT LOCATIONS, ATTACHMENT DETAILS, AND THE MATERIAL AND GAGE OF THE UNIT WHERE ATTACHMENTS ARE MADE AGREE WITH THE INFORMATION SHOWN ON THE PREAPPROVAL DOCUMENTS.



6

Sheet No.: 4 of 8

2



Structural | Geotechnical 375 Beale Street, Suite 310 San Francisco CA 94105 T 415 568 4400

F 415 618 0684

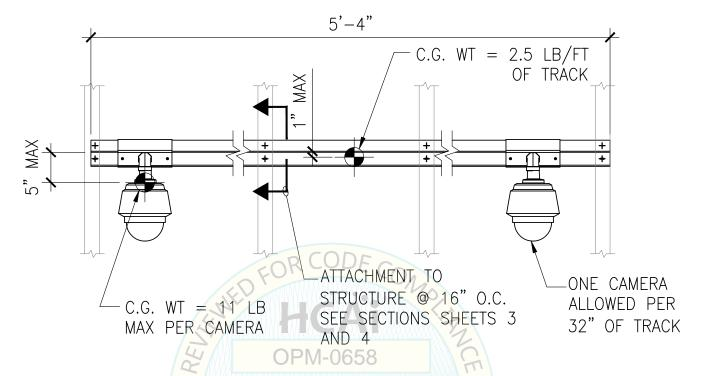
www.ruthchek.com

SCALE:
OPM-0658: Rev.
AS NOTE

nSight SURGICAL TRUSS

SCALE: DATE: BY: R+C JOB No.: Sheets: PM-0658: Reviewed for Code Complaince by William Staehlin 2021-066S 2 OF

SEISMIC SUPPORTS AND ATTACHMENTS



FRONT ELEVATION

DATE: 06/05/2022

NOTES:

 FORCES ARE DETERMINED PER 2019 CALIFORNIA BUILDING CODE AND ASCE 7-16. STRENGTH DESIGN IS USED.

$$S_{DS} = 2.5$$
, $a_p = 1.0$, $I_p = 1.5$, $R_p = 1.5$, $\Omega_0 = 2.0$, $z/h = 1.0$

- 2. CENTER OF GRAVITY (C.G.) AND WEIGHT GIVEN ARE MAXIMUMS. THIS PREAPPROVAL ENCOMPASSES ALL WEIGHTS UP TO THE MAXIMUM SHOWN.
- 3. STRUCTURAL ENGINEER OF RECORD SHALL PROVIDE SUPPORTING STRUCTURE TO SUPPORT WEIGHTS AND FORCES SHOWN.
- 4. SEE GENERAL NOTES ON SHEET 1.





Structural | Geotechnical 375 Beale Street, Suite 310 San Francisco CA 94105

T 415 568 4400 F 415 618 0684 www.ruthchek.com

nSight SURGICAL TRUSS

SCALE: DATE:
OPM-0658: Reviewed for Code Complain
AS NOTED 05/24/2022

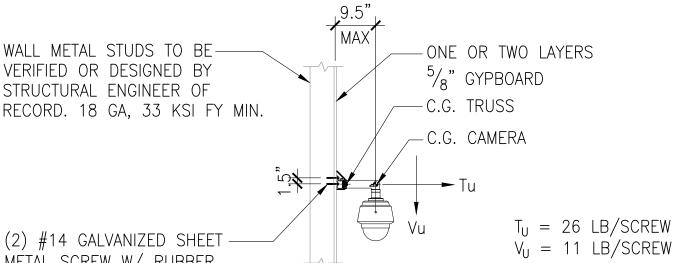
ce by Willian

R+C JOB No.: am Staehlin 2021-066S

Sheets: 3 OF 6

Sheet No.: 5 of 8

SEISMIC SUPPORTS AND ATTACHMENTS



(2) #14 GALVANIZED SHEET METAL SCREW W/ RUBBER WASHER FROM TRUSS TO WALL STUD @ 16" O.C.

STEEL STUD WALL SECTION

WALL WOOD STUDS TO BE VERIFIED OR DESIGNED BY STRUCTURAL ENGINEER OF RECORD. 1.5" WIDE MIN., SPECIFIC GRAVITY = 0.43 MIN

(2) #14 GALVANIZED SHEET METAL SCREW W/ RUBBER WASHER FROM TRUSS TO WALL STUD @ 16" O.C.

ONE OR TWO LAYERS

5/8" GYPBOARD

C.G. TRUSS

C.G. CAMERA

 $T_U = 26 \text{ LB/SCREW}$ $V_{II} = 11 \text{ LB/SCREW}$

WOOD STUD WALL SECTION





Structural | Geotechnical

375 Beale Street, Suite 310 San Francisco CA 94105 T 415 568 4400 F 415 618 0684 www.ruthchek.com nSight SURGICAL TRUSS

DATE: BATE: BATE:

R+C JOB No.: William Staeblin 2021-066S

Sheets: 4 OF Sheet No.: 6 of 8 4

SEISMIC SUPPORTS AND ATTACHMENTS



(2) ¼" DIA. x 2" EMBED GALVANIZED SCREW ANCHOR DA FROM TRUSS TO WALL @ 16" O.C.

C.G. TRUSS

C.G. CAMERA

 $T_U = 52 LB/SCREW$ $V_U = 22 LB/SCREW$

CONCRETE WALL SECTION



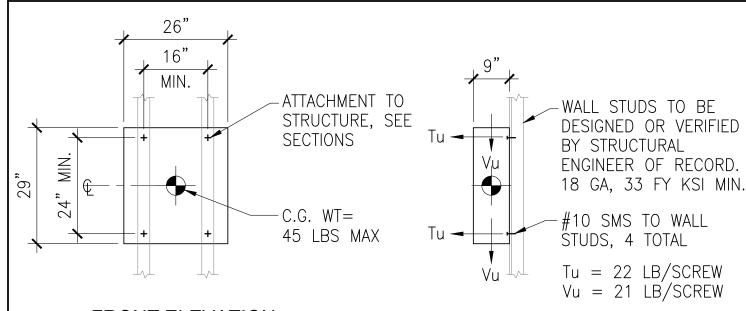


Structural | Geotechnical

375 Beale Street, Suite 310 San Francisco CA 94105 T 415 568 4400 F 415 618 0684 www.ruthchek.com

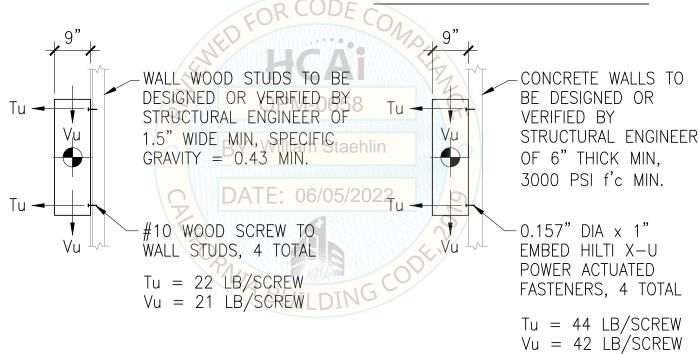
nSight SURGICAL TRUSS

SCALE:	DATE:	BY:	R+C JOB No.:	Sheets	3:		_Sheet No.:
OPM-0658: Reviewe AS NOTED	d for Code Complair 05/24/2022	ICE BY WILL	am Staehlin 2021-066S	5	OF	6	^{7 of 8} 5



FRONT ELEVATION

STEEL STUD WALL SECTION



WOOD STUD WALL SECTION

CONCRETE WALL SECTION





Structural | Geotechnical

375 Beale Street, Suite 310 San Francisco CA 94105 T 415 568 4400 F 415 618 0684 www.ruthchek.com nSight WALL BOX

SCALE: OPM-0658: Reviewed for Code Complaince by William Staehlin AS NOTED AS NOTED BY: R+C JOB No.: Sheets: Sheet No.: 8 of 8 of 8