

# DEPARTMENT OF HEALTH CARE ACCESS AND INFORMATION FACILITIES DEVELOPMENT DIVISION

APPLICATION FOR HCAI PREAPPROV	OFFICE USE ONLY APPLICATION #: OPM-0665									
MANUFACTURER'S CERTIFICATION (										
HCAI Preapproval of Manufacturer's Certification (OPM)										
Type: X New Renewal/Update										
Manufacturer Information										
Manufacturer: Clever Culture Systems										
Manufacturer's Technical Representative: Chris Ramsey										
Mailing Address: 16 Anster Street, Adelaide, AC 50000000										
Felephone: (123) 456-7890 Email: Chris.ramsey@cleverculturesystem.com										
SED FOR	MA									
Product Information	CAI	Z								
Product Name: APAS Independence	PM-0665	C								
Product Type: Other electrical and mechanical compone	nts									
Product Model Number: N/A	liam Staehlin									
General Description: Automated culture plate reader	01/11/2022									
PAIL:	01/11/2023	100 m								
Applicant Information		<u> </u>								
Applicant Company Name: EASE LLC.										
Contact Person: Tiffany Tonn	JILDING									
Mailing Address: 1515 FAIRVIEW AVE, STE 205, MISSO	OULA, MT 59801									

"Access to Safe, Quality Healthcare Environments that Meet California's Diverse and Dynamic Needs"





Telephone: (406) 541-3273

Title: Office Manager

Email: tiffany@easeco.com



# DEPARTMENT OF HEALTH CARE ACCESS AND INFORMATION FACILITIES DEVELOPMENT DIVISION

Registered Design Professonal Preparing Engineering Recommendations								
Company Name: EASE LLC								
Name: Jonathan Roberson California License Number: S4197								
Mailing Address: 5877 Pine Ave., Suite 210, Chino Hills, CA 91709								
Telephone:         (951) 295-1892         Email:         jon@EASECo.com								
HCAI Special Seismic Certification Preapproval (OSP)								
Special Seismic Certification is preapproved under OSP OSP Number:								
OR CODE O								
Certification Method								
Testing in accordance with:								
Other(s) (Please Specify):								
*Use of criteria other than those adopted by the California Building Standards Code, 2022 (CBSC 2022) for component supports and attachments are not permitted. For distribution system, interior partition wall, and suspended ceiling seismic bracings, test criteria other than those adopted in the CBSC 2022 may be used when approved by HCAI prior to testing.								
X Analysis								
Experience Data  DATE: 01/11/2023								
Combination of Testing, Analysis, and/or Experience Data (Please Specify):								
OPVI CODE.								
HCAI Approval								
Date: 01/11/2023								
Name: William Staehlin Title: Senior Structural Engineer								
Condition of Approval (if applicable):								

"Access to Safe, Quality Healthcare Environments that Meet California's Diverse and Dynamic Needs"







5877 Pine Ave, Ste. 210 Chino Hills, CA. 91709 Phn: (909) 606-7622

The Department of Health Care Access and Information
PREAPPROVAL OF MANUFACTURER'S CERTIFICATION
OPM-0665

THIS PREAPPROVAL CONFORMS TO THE 2022 CALIFORNIA BUILDING CODE

MANUFACTURER:

**CLEVER CULTURE SYSTEMS** 

Sheet: 1 of 12

**EQUIPMENT NAME:** 

APAS INDEPENDENCE (AUTOMATED CULTURE PLATE READER)

Date: 10/20/22

#### **GENERAL NOTES**

- 1. THIS HCAI PREAPPROVAL OF MANUFACTURER'S CERTIFICATION (OPM) IS BASED ON THE 2022 CBC. THE DEMANDS (DESIGN FORCES) FOR USE WITH THIS OPM SHALL BE BASED ON THE 2022 CBC
- 2. THIS DOCUMENT MAY ONLY BE USED WITH THE EXPRESS WRITTEN CONSENT OF THE MANUFACTURER LISTED ABOVE FOR THE SPECIFIC PROJECT SITE AND INSTALLATION LOCATION. THIS DOCUMENT IS INVALID WITHOUT SUCH CONSENT.
- 3. THIS PREAPPROVAL CONFORMS TO THE 2022 CALIFORNIA BUILDING CODE WHERE SDS IS NOT GREATER THAN 2.30. SEE DETAIL FOR APPLICABILITY
- 4. FORCES PER ASCE 7-16 SECTION 13.3.1, EQUATIONS 13.3-1, 13.3-2 & 13.3-3, WHERE SDS = 2.30,  $\mathbf{a}_P$  = 1.0,  $\mathbf{I}_P$  = 1.5,  $\mathbf{z}_P$  = 1.5,  $\mathbf{z}_P$  = 0 AT CONCRETE SEAB &  $\mathbf{z}_P$  < 1 AT CONCRETE SLAB ON METAL DECK. SEE FOLLOWING SHEETS FOR  $\Omega_0$
- 5. THIS PREAPPROVAL COVERS ONLY THE SUPPORTS AND ATTACHMENTS OF THE EQUIPMENT TO THE STRUCTURE.
- 6. ALL DESIGN FORCES SHOWN ON THE DRAWINGS ARE FACTORED LOADS THAT SHALL BE USED FOR STRENGTH DESIGN.
- 7. CONCRETE SLAB ON METAL DECK DETAIL VALID FOR DEMANDS SHOWN AT ANY ELEVATION IN THE BUILDING. (i.e. z/h < 1)
- 8. CONCRETE SLAB DETAIL VALID FOR DEMANDS SHOWN AT OR BELOW GRADE. (i.e. z/h = 0)

#### 9. RESPONSIBILITIES OF THE STRUCTURAL ENGINEER OF RECORD OF THE BUILDING

- A. PROVIDE SUPPORTING STRUCTURE TO SUPPORT WEIGHTS AND FORCES SHOWN IN ADDITION TO ALL OTHER LOADS.
- B. VERIFY THAT THE INSTALLATION IS IN CONFORMANCE WITH THE 2022 CBC AND WITH THE DETAILS, MATERIAL AND GAGE OF THE UNIT WHERE ATTACHMENTS ARE MADE AGREE WITH THE INFORMATION SHOWN ON THE PREAPPROVAL DOCUMENTS.
- C. VERIFY THAT PROJECT SPECIFIC VALUES OF SDS & z/h RESULT IN SEISMIC FORCES (Eh, Ev ) THAT DO NOT EXCEED THE VALUES ON THE DETAILS.
- D. VERIFY THAT THE CONCRETE SLAB TO WHICH THE EQUIPMENT IS ANCHORED MEETS THE REQUIREMENTS OF THE APPLICABLE ICC ESR REPORT. AND THIS OPM.
- E. VERIFY THAT THE ANCHORS ARE AN ADEQUATE DISTANCE FROM ANY SLAB EDGES OR OPENINGS (SEE TYPICAL DETAIL ON SHEET 2).
- F. VERIFY THAT ALL NEW OR EXISTING ANCHORS ARE AN ADEQUATE DISTANCE FROM THE UNIT ATTACHMENTS AND CHECK FOR INTERACTION WHERE OTHER ANCHORS ARE WITHIN 18" OR 6hef FROM THIS UNIT'S ANCHORS.



www.EquipmentAnchorage.com

### CLEVER CULTURE SYSTEMS

# APAS INDEPENDENCE (AUTOMATED CULTURE PLATE READER)

DES. J. ROBERSON

JOB NO. 11-2208

DATE 10/20/22

SHEET 2

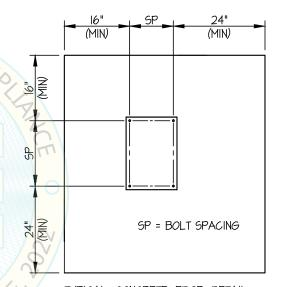
12 SHEETS

#### 10. EXPANSION ANCHORS:

A. ATTACHMENT IS TO BE MADE WITH THE ANCHORS LISTED BELOW AND INSTALLED AS DESCRIBED IN THE CORRESPONDING ICC REPORT.

Anchor Diameter	Concrete Type	Min. f'c (psi)	Anchor Type	ICC Report No.	Min. Embed.	Min. Spacing	Min. Edge Dist.	Min. Conc. Thickness	Torque Test	Direct Tension Test
3/8"	Sand Light Weight	3000	Hilti Kwik Bolt TZ2	ESR-4266	2"	6.75"	12"	See Detail "A"	30 FT-LB	N/A
3/8"	Sand Light Weight	3000	Hilti Kwik Bolt TZ2	ESR-4266	2"	8"	16"	4"	30 FT-LB	1190 lb

- B. THIS PREAPPROVAL ALLOWS FOR UP TO A MAXIMUM OF 2 ADJACENT CONCRETE SLAB EDGES, 16" AWAY MINIMUM (i.e. - CORNER).
  SEE ADJACENT DETAIL FOR ADDITIONAL MINIMUM ALLOWABLE CONCRETE EDGE DISTANCES.
- C. TESTING AND SPECIAL INSPECTION OF EXPANSION ANCHORS SHALL
  BE PERFORMED BY AN APPROVED INDEPENDENT AGENCY
  EMPLOYED BY THE FACILITY OWNER PER CBC 1704A & 1910A.5
  AND CAC 7-149. ALL REPORTS SHALL BE SENT TO THE INSPECTOR
  OF RECORD, OWNER AND THE ARCHITECT OR ENGINEER IN
  RESPONSIBLE CHARGE.
  - (i) AFTER AT LEAST 24 HOURS HAVE ELAPSED SINCE INSTALLATION, DIRECT PULL TENSION TEST OR TORQUE TEST AT LEAST 50% OF THE ANCHORS.
  - (ii) ACCEPTANCE CRITERIA:
    - DIRECT TENSION TEST: THE ANCHOR SHOULD HAVE NO OBSERVABLE MOVEMENT AT THE TEST LOAD. A PRACTICAL WAY TO DETERMINE OBSERVABLE MOVEMENT IS THAT THE WASHER BECOMES LOOSE.
    - TORQUE TEST: THE APPLICABLE TORQUE MUST BE ACHIEVED WITHIN THE FOLLOWING LIMITS: WEDGE TYPE: 1/2 TURN OF THE NUT
  - (iii) IF ANY ANCHOR FAILS, TEST ALL ANCHORS.
- D. AVOID DAMAGING EXISTING STEEL REINFORCING IN CONCRETE SLAB WHEN INSTALLING CONCRETE EXPANSION ANCHORS.
- E. PROVIDE FOR FULL THREAD ENGAGEMENT OF NUT & WASHER.
- 11. BOLTS THROUGH CONCRETE ON METAL DECK
  - A. BOLTS SHALL BE TORQUED BY 3/4 TURN OF THE NUTS AFTER THE SNUG TIGHT (THE SNUG-TIGHT CONDITION IS DEFINED AS THE TIGHTNESS REQUIRED TO BRING THE CONNECTED PLIES INTO FIRM CONTACT) CONDITION IS ACHIEVED, UNLESS OTHERWISE NOTED.
  - B. THROUGH BOLT HOLES SHALL BE 1/16" LARGER THAN BOLT SIZE (HOLE SIZE = BOLT SIZE + 1/16) FOR CONCRETE.
  - C. THROUGH-BOLTS IN CONCRETE SHALL RECEIVE SPECIAL INSPECTION AND TESTING (THROUGH BOLTS WITH STEEL TO STEEL CONNECTION IN TENSION DO NOT REQUIRE TENSION TESTING) IN ACCORDANCE WITH REQUIREMENTS FOR POST-INSTALLED ANCHORS.



TYPICAL CONCRETE EDGE DETAIL (SLAB ON GRADE ONLY)



www.EquipmentAnchorage.com

### CLEVER/CULTURE SYSTEMS

### APAS INDEPENDENCE (AUTOMATÉD CULTURE PLATE READER)

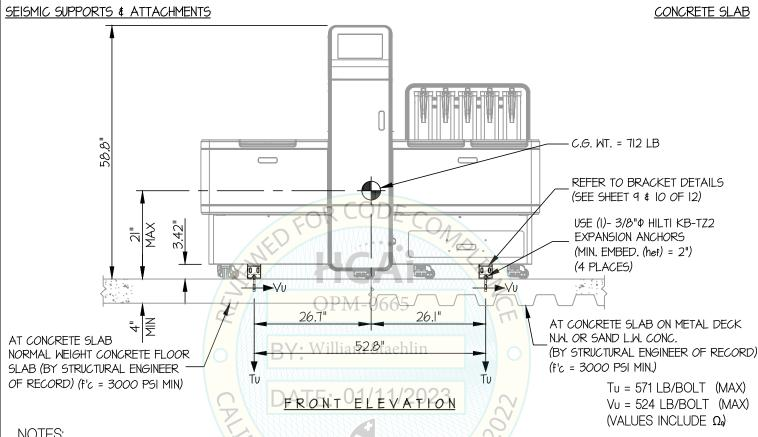
DES. J. ROBERSON

11-2208 JOB NO.

10/20/22 DATE

SHEET

SHEETS



NOTES:

1. SEISMIC FORCES ARE ESTIMATED FOR THE SITE LISTED ABOVE BASED ON 2022 CALIFORNIA BUILDING CODE AND ASCE 7-16.

STRENGTH DESIGN IS USED. (SDS = 2.30, Ap = 1.0, Ip = 1.5, Rp = 1.5,  $\Omega_0$  = 2.0, z/h = 0)

HORIZONTAL FORCE (Eh) = 1.035 Wp

HORIZONTAL FORCE (Emh) = 2.07 Wp (FOR CONCRETE ANCHORAGE)

VERTICAL FORCE (Ev) = 0.46 Wp

2. CENTER OF GRAVITY (C.G.) AND WEIGHT ARE THE GOVERNING PARAMETERS FOR DESIGN. THIS PREAPPROVAL ENCOMPASSES ALL WEIGHTS UP TO THE MAXIMUM WEIGHT SHOWN.

THIS PREAPPROVAL ADDRESSES A GENERIC SET OF CONDITIONS AND WAS PREPARED WITHOUT KNOWLEDGE OF PROJECT SITE CONDITIONS, COMPATIBILITY FOR USE SHALL BE EVALUATED

BY THE STRUCTURAL ENGINEER OF RECORD (SEOR) OF THE INSTALLATION. USE OF THIS DOCUMENT IN SUPPORT OF AN INSTALLATION REQUIRES THE EXPRESS,

WRITTEN APPROVAL AND DIRECTION BY THE SEOR.

4. STRUCTURAL ENGINEER OF RECORD FOR THE BUILDING SHALL VERIFY ALL CONDITIONS, EVALUATE INTERACTION WITH ADJACENT EQUIPMENT AND ANCHORS, AND PROVIDE SUPPORT STRUCTURE DESIGNED TO SUPPORT WEIGHTS AND FORCES SHOWN IN COMBINATION WITH ALL OTHER LOADS THAT MAY BE PRESENT.

5. SEE GENERAL NOTES: SHEETS 1 AND 2.

No. 4197

EXP. 6-30-2024

www.EquipmentAnchorage.com

CLEVER/CULTURE SYSTEMS

APAS INDEPENDENCE (AUTOMATÉD CULTURE PLATE READER) DES. J. ROBERSON

11-2208 JOB NO.

10/20/22 DATE

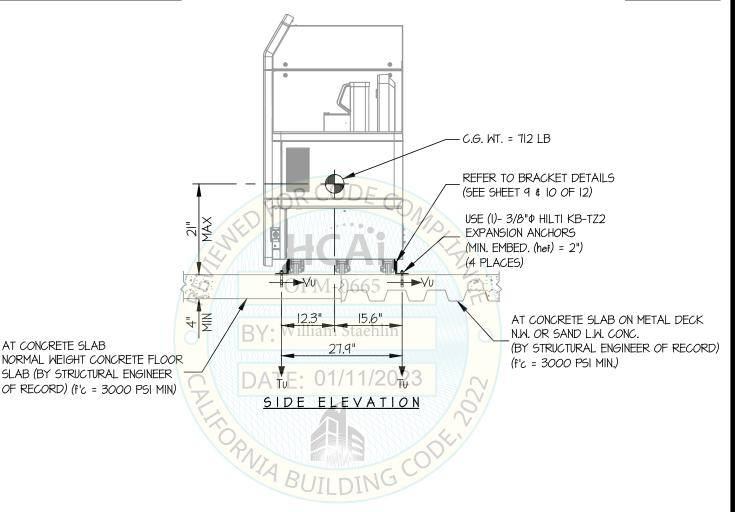
SHEET

SHEETS

SEISMIC SUPPORTS & ATTACHMENTS

AT CONCRETE SLAB

CONCRETE SLAB





www.EquipmentAnchorage.com

### CLEVER CULTURE SYSTEMS

### APÁS INDEPENDENCE (AUTOMATÉD CULTURE PLATE READER)

DES. J. ROBERSON

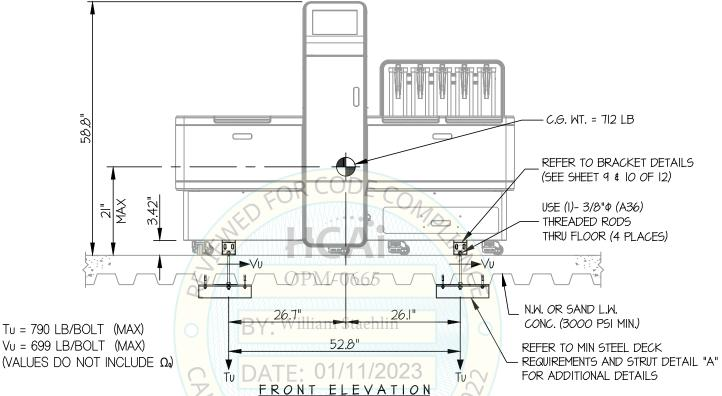
**JOB NO.** 11-2208

DATE 10/20/22

5 5

12 SHEETS

SEISMIC SUPPORTS & ATTACHMENTS CONCRETE SLAB ON METAL DECK



NOTES:

1. SEISMIC FORCES ARE ESTIMATED FOR THE SITE LISTED ABOVE BASED ON 2022 CALIFORNIA BUILDING CODE AND ASCE 7-16.

STRENGTH DESIGN IS USED. (Sps = 2.30, 2p = 1.0, 2p = 1.5, 2p = 1.5, 2p = 2.0, 2p z/h 2p 1)

HORIZONTAL FORCE (En) = 2.72 Wp

HORIZONTAL FORCE (Emh) = 5.52 Wp (FOR CONCRETE ANCHORAGE)

VERTICAL FORCE (Ev) = 0.46 Wp

2. CENTER OF GRAVITY (C.G.) AND WEIGHT ARE THE GOVERNING PARAMETERS FOR DESIGN. THIS PREAPPROVAL ENCOMPASSES ALL WEIGHTS UP TO THE MAXIMUM WEIGHT SHOWN.

3. THIS PREAPPROVAL ADDRESSES A GENERIC SET OF CONDITIONS AND WAS PREPARED WITHOUT KNOWLEDGE OF PROJECT SITE CONDITIONS, COMPATIBILITY FOR USE SHALL BE EVALUATED

BY THE STRUCTURAL ENGINEER OF RECORD (SEOR) OF THE INSTALLATION. USE OF THIS DOCUMENT IN SUPPORT OF AN INSTALLATION REQUIRES THE EXPRESS

WRITTEN APPROVAL AND DIRECTION BY THE SEOR.

4. STRUCTURAL ENGINEER OF RECORD FOR THE BUILDING SHALL VERIFY ALL CONDITIONS, EVALUATE INTERACTION WITH ADJACENT EQUIPMENT AND ANCHORS, AND PROVIDE SUPPORT STRUCTURE DESIGNED TO SUPPORT WEIGHTS AND FORCES SHOWN IN COMBINATION WITH ALL OTHER LOADS THAT MAY BE PRESENT.

5. SEE GENERAL NOTES: SHEETS 1 AND 2.

No. 4197

EXP. 6-30-2024

www.EquipmentAnchorage.com

### CLEVER/CULTURE SYSTEMS

### APAS INDEPENDENCE (AUTOMATED CULTURE PLATE READER)

DES. J. ROBERSON

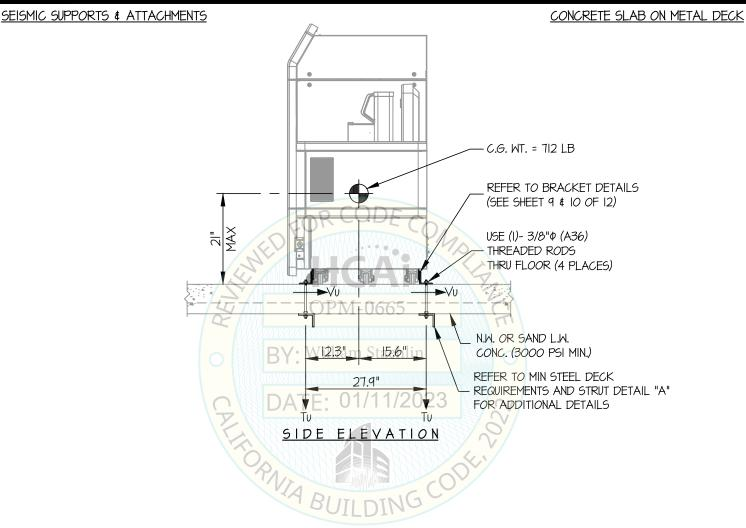
JOB NO. 11-2208

DATE 10/20/22

SHEET

6

12 SHEETS





www.EquipmentAnchorage.com

### CLEVER/CULTURE SYSTEMS

### DES. J. ROBERSON 11-2208

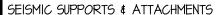
SHEET

### APAS INDEPENDENCE (AUTOMATÉD CULTURE PLATE READER)

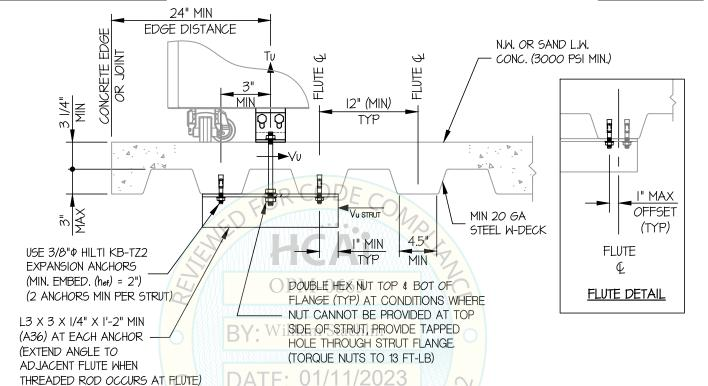
10/20/22 DATE

JOB NO.

SHEETS



CONCRETE DETAIL



MIN STEEL DECK REQUIREMENTS AND STRUT DETAIL

PANIA BUIL



www.EquipmentAnchorage.com

OF

### CLEVER CULTURE SYSTEMS

### APAS INDEPENDENCE (AUTOMATED CULTURE PLATE READER)

DES. J. ROBERSON

JOB NO. 11-2208

DATE 10/20/22

SHEET

12 SHEETS

SEISMIC SUPPORTS & ATTACHMENTS

78.3"

58.8"

FRONT 4.25"

I PLACE


MI2 HOLE (X2) (CONNECTION TO UNIT) — (4 PLACES)

BY: William Staehlin

55.3"

DATE: 01/11/2023

REFLECTED PLAN AT BASE



www.EquipmentAnchorage.com

### CLEVER CULTURE SYSTEMS

### APAS INDEPENDENCE (AUTOMATED CULTURE PLATE READER)

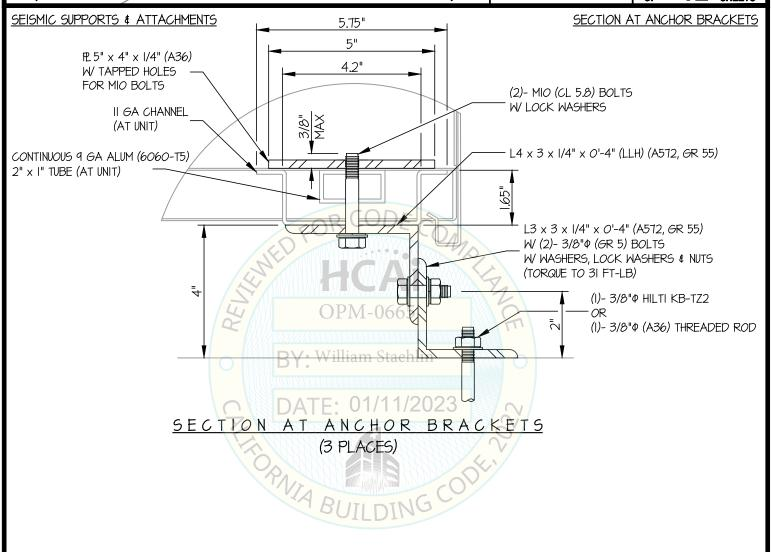
DES. J. ROBERSON


JOB NO. 11-2208

DATE 10/20/22

SHEET

F 12 SHEETS





www.EquipmentAnchorage.com

### CLEVER CULTURE SYSTEMS

### APAS INDEPENDENCE (AUTOMATED CULTURE PLATE READER)

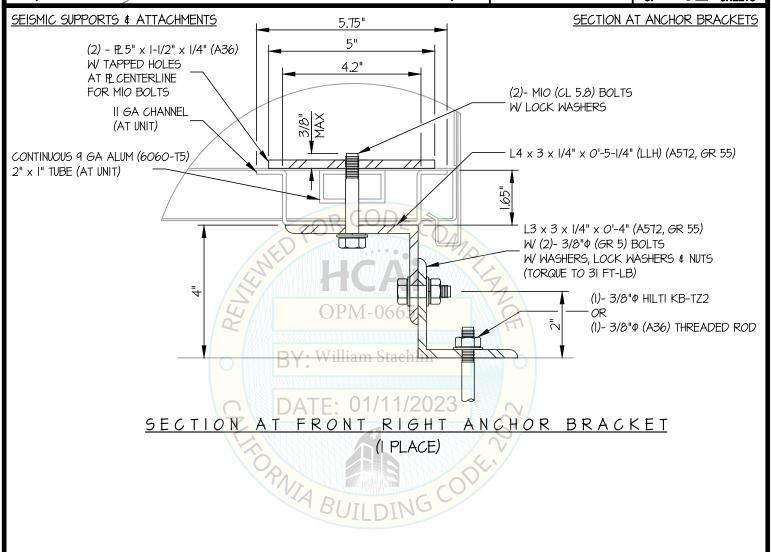
DES. J. ROBERSON

**JOB NO.** 11-2208

DATE 10/20/22

1 ()

12 SHEETS





www.EquipmentAnchorage.com

## CLEVER/CULTURE SYSTEMS

### APAS INDEPENDENCE (AUTOMATÉD CULTURE PLATE READER)

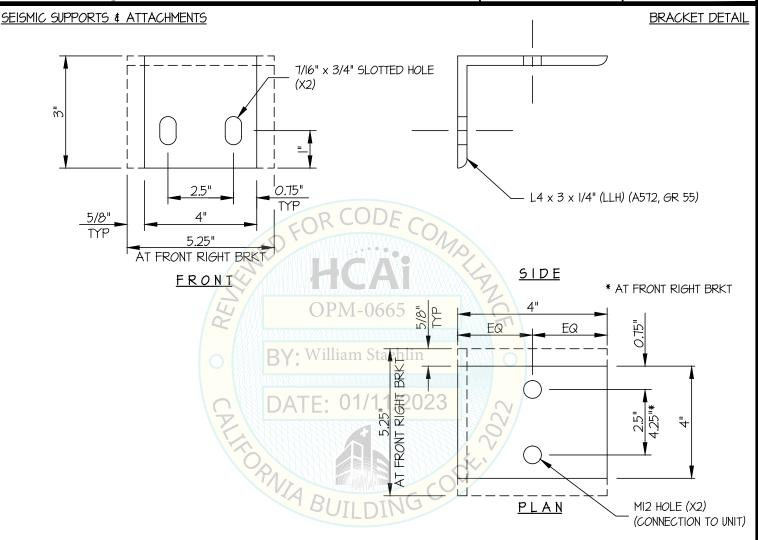
DES. J. ROBERSON

11-2208 JOB NO.


10/20/22 DATE

SHEET

SHEETS



TOP BRACKET DETAIL



www.EquipmentAnchorage.com

## CLEVER CULTURE SYSTEMS

### APAS INDEPENDENCE (AUTOMATED CULTURE PLATE READER)

DES. J. ROBERSON

JOB NO. 11-2208

DATE 10/20/22

\$HEET 1 9

OF 12 SHEETS

