

	OFFICE USE ONLY	
APPLICATION FOR OSHPD SPECIAL SEISMIC CERTIFICATION PREAPPROVAL (OSP)	APPLICATION #: OSP – 0215-10	
OSHPD Special Seismic Certification Preapproval (OSP)		
Type: 🗌 New 🛛 Renewal		
Manufacturer Information		
Manufacturer: Lutron Electronics, Inc.		
Manufacturer's Technical Representative: <u>Daniel J. Schlegel</u>		
Mailing Address:7200 Suter Rd. Coopersburg, PA 18038		
Telephone: 610.282.6551 Email: dschle	gel@lutron.com	
Product Information		
Product Name: Lighting Control Panels		
Product Type: Lighting Controller		
GP, GPF,CGP, GPD, HS, LCP, CLCP, DCI, X Product Model Number: Quantum QP, and Sivoia QS panel series (see (List all unique product identification numbers and/or part numbers)		
General Description: Light controlling panels that contain power, dir adaptive, 10-voltage, and/or voltage transformer modules. Seismic er address the anomalies observed during the tests shall be incorporate	nhancements made to the test units require	d to
Mounting Description: Rigid wall mounted (surface or recess); Rigid	wall and floor mounted; or Rigid floor moun	ted.
(See Attachment A for the mounting types of certified models)		
Applicant Information		
Applicant Company Name: <u>TRU Compliance, LLC – A Tobolski Watki</u>	ins Affiliate	
Contact Person: _ Matthew J. Tobolski, Ph.D., S.E.		
Mailing Address:960 SW Disk Dr. Suite 104, Bend OR 97702		
Telephone: 844-878-0200 Email: mtobo	lski@trucompliance.com	
I hereby agree to reimburse the Office of Statewide Health I accordance with the California Administrative Code, 2016.	Planning and Development review fe	es in
Signature of Applicant:	Date: 12/09/2016	
Title: President & CEO Company Name: TRU C	Compliance, LLC	
"Access to Safe, Quality Healthcare Environments that Meet California's Diverse and Dynamic Needs" STATE OF CALIFORNIA – HEALTH AND HUMAN SERVICES AGENCY	OSł	†PD



California Licensed Structural Engineer Responsible for the Engineering and Test Report(s)
Company Name: TRU Compliance, LLC – A Tobolski Watkins Affiliate
Name: Matthew J. Tobolski, Ph.D., S.E. California License Number: S5648
Mailing Address: 960 SW Disk Dr. Suite 104, Bend OR 97702
Telephone: 844-878-0200 Email: mtobolskil@trucompliance.com
Supports and Attachments Preapproval
 Supports and attachments are preapproved under OPM- (Separate application for OSHPD Preapproval of Manufacturer's Certification (OPM) of Supports and attachments is required) Supports and attachments are not preapproved
Certification Method
 Testing in accordance with: ICC-ES AC156 Other (Please Specify):
Testing Laboratory
Company Name: Clark Dynamic Test Laboratory
Contact Name: Robert Francis
Mailing Address:1801 Route 51, Jefferson Hills, PA 15025
Telephone: 412.387.1001 Email: <u>rfrancis@clarktesting.com</u>

"Access to Safe, Quality Healthcare Environments that Meet California's Diverse and Dynamic Needs"

STATE OF CALIFORNIA - HEALTH AND HUMAN SERVICES AGENCY

OSHPD

OFFICE OF STATEWIDE HEALTH PLANNING AND DEVELOPMENT FACILITIES DEVELOPMENT DIVISION

OSH-FD-759 (REV 12/16/15)

Seismic Parameters
Design in accordance with ASCE 7-10 Chapter 13: \square Yes \square No Design Basis of Equipment or Components (F_p/W_p) = <u>1.13 ($S_{DS} = 1.5 \text{ g}, z/h=1.0$); 1.9 ($S_{DS} = 2.5 \text{ g}, z/h=1.0$)</u> S _{DS} (Design spectral response acceleration at short period, g) = <u>Varies (See Attachments)</u> a_p (In-structure equipment or component amplification factor) = <u>2.5</u> R_p (Equipment or component response modification factor) = <u>6.0</u> Ω_0 (System overstrength factor) = <u>2.0</u> I_p (Importance factor) = 1.5 z/h (Height factor ratio) = <u>1.0</u> Equipment or Component Natural Frequencies (Hz) = <u>See Attachments</u> Overall dimensions and weight (or range thereof) = <u>See Attachments</u> Equipment or Components @ grade designed in accordance with ASCE 7-10 Chapter 15: \square Yes \boxtimes No
Design Basis of Equipment or Components (V/W) =
List of Attachments Supporting Special Seismic Certification
 Test Report(s) Drawings Calculations Manufacturer's Catalog Other(s) (Please Specify): <u>Attachments</u>
OSHPD Approval (For Office Use Only) – Approval Expires on December 31, 2022
Signature:
"Access to Safe, Quality Healthcare Environments that Meet California's Diverse and Dynamic Needs"

WW

SPECIAL SEISMIC CERTIFICATION **CERTIFIED COMPONENT MATRIX**

Lutron Electronics, Inc.

Lighting Control Panels

TRU PROJECT NO. 16017

	IRU
CC	OMPLIANCE

TABLE 1

Certified Product Construction Summary:

16 Ga. Carbon Steel Encloure.

Manufacturer:

Model Line:

Certified Options Summary:

Wall mounted - Surface or Recessed; Voltage: 120 - 347V; Circuits: Fan speed, Remote pwr, Switching, Dimming, Adapative, 10voltage modules; Voltage transformer; Branch circuit breakers

See Table 4 for an explanation of variations in separate model listings.

Mounting Configuration:

Wall mounted - rigid

Note: Installed mounting configuration must be of similar configuration and equivalent strength and stiffness to those tested.

Building	Code:	CBC	2016
Duntuning	coue.	CDC	2010

Seismic Certification Limits:

 $S_{DS} = 2.5g \ z/h = 1.0$

 $I_{P} = 1.5$

Model	Size	Dimensions (in)			Weight		
	Size	Depth	Width	Height	(lb)	Notes	UUT
Custom Panels (GP, CGP,	Mini Panel 3-4	6.3	11.0	21.1	30	UUT: GP4	1
LCP, CLCP, GPF, HS, DCI)	8-24	12.0	28.0	37.0	175	UUT2: CGP24 UUT3: DCI3	2,3
Custom Panels	Mini Panel	4.3	15.9	24.5	32	UUT: XP16	7
(XP, XPS/Softswitch128,	Standard Panel	4.3	15.9	59.5	60	UUT: CLCP-24	8
CXP, CXPS, LP, CLP, LCP, CLCP, HWBP, HWAP,	Large Panel	6.3	23.5	63.5	165		Interp.
CCP)	Extra Large Panel	6.3	23.5	82.5	180	UUT: XPS32	9
CXPS Expan. module	CXPS-E	4.2	10.5	17.5	27	Identical to UUT 13	Interp.
XPS Expan. Module	XPS-E	4.2	10.5	17.5	27		13
Quantum	QP3	3.2	9.3	13.3	11	QP2 w/fewer processors & loops	Interp.
	QP2	5.8	15.8	31.5	40	UUT: (3) processors; (8) loops	11
Sivoia QS	QSPS-P1-10-60	3.9	10.3	18.3	24		12
	G5	3.5	14.4	34.8	50	G7 w/software change	Interp.
GRAFIX	G6	3.5	14.4	34.8	50	G7 w/software change	Interp.
5000P/6000P/7000P	G7	3.5	14.4	34.8	50		10
						omponents and sub-component	

Note: S_{DS} for the unit shall be based on the lower of the approved S_{DS} level for components and sub-components.

SPECIAL SEISMIC CERTIFICATION **CERTIFIED COMPONENT MATRIX**

TRU PROJECT NO. 16017

TRU
COMPLIANCE

TABLE 2

Model Line: **Lighting Control Panels Certified Product Construction Summary:**

16 Ga. Carbon Steel Encloure.

Manufacturer:

Certified Options Summary:

Voltage: 120 - 277V; Circuits: Fan speed, Remote pwr, Switching, Dimming, Adapative, 10-voltage modules; Voltage transformer; Branch circuit breakers

See Table 4 for an explanation of variations in separate model listings.

Lutron Electronics, Inc.

Mounting Configuration:

Floor/Wall mounted - rigid

Note: Installed mounting configuration must be of similar configuration and equivalent strength and stiffness to those tested.

Building Code: CBC 2016

Seismic Certification Limits: $S_{DS} = 1.5 g z/h = 1.6$

.0	I _P =	1.5

Model	Model	Size	Dimensions (in)			Weight	Dimensions (in) Weight		υυτ
	3120	Depth	Width	Height	(lb)	Notes	001		
	36	14.2	26.2	87.0	325	UUT: GP36	4		
Custom Panels	48	14.2	52.4	87.0	550		Inter		
(GP, HS, CGP)	60	14.2	52.4	87.0	600		Inter		
	72	14.2	52.4	87.0	650	UUT: GP72	5		

Note: S_{DS} for the unit shall be based on the lower of the approved S_{DS} level for components and sub-components.

TRU Compliance, LLC - A Tobolski Watkins Affiliate 844.TRU.0200 | info@trucompliance.com

SPECIAL SEISMIC CERTIFICATION CERTIFIED COMPONENT MATRIX

TRU PROJECT NO. 16017

	TRU
C	COMPLIANCE

TABLE 3

Model Line:Lighting Control PanelsCertified Product Construction Summary:

16 Ga. Carbon Steel Encloure.

Manufacturer:

Certified Options Summary:

Voltage: 120 - 277V; Circuits: Fan speed, Remote pwr, Switching, Dimming, Adapative, 10-voltage modules; Voltage transformer; Branch circuit breakers

See Table 4 for an explanation of variations in separate model listings.

Lutron Electronics, Inc.

Mounting Configuration:

Floor mounted - rigid

Note: Installed mounting configuration must be of similar configuration and equivalent strength and stiffness to those tested.

Seismic Certification Limits: $S_{DS} = 1.5 g z/h = 1.0$

 $I_P = 1.5$

Model	Size	Dimensions (in)			Weight	Neter	υυτ
	Size	Depth	Width	Height	(lb)	Notes	
Custom Panels (GP, CGP)	144	28.3	52.4	87	1300	UUT: CGP144	6
						oonents and sub-compon	

TRU Compliance, LLC - A Tobolski Watkins Affiliate 844.TRU.0200 | info@trucompliance.com

SPECIAL SEISMIC CERTIFICATION MODEL LINE VARIATION EXPLANATION



Manufacturer:	Lutron Electronics, Inc.		TABLE 4
Model Line: The following is pro	Lighting Control Panels	ns of clarifying the variations in models	
Model	Summary	Notes	insteu.
GP	Spec Grade Grafik Panel	Base model for this category	
CGP	Custom Spec Grade Grafik Panel	Base model GP with a custom option no components. Option is limited to a softw scale of a different color wiring harness.	
LCP	Spec Grade Dimming Panel (same construction as GP)	Identical to the base GP model panel wit control interface. All other internal comp	
CLCP	Custom Spec Grade Dimming Panel (same construction as GP)	Base model GP with a custom option no components. Option is limited to a softw scale of a different color wiring harness.	
GPF	Same as GP construction, reduced functionality	Identical to the base model GP with redu software has also been modified to prov fluorescent lighting.	
HS	Spec Grade residential dimming panel (same construction as GP)	Base model GP with a software change. components.	Units contain identical internal
DCI	DC Current Output dimming panel (Based on GP construction but different internal components)	Differs from base model GP panel and co internal components for DC output.	ontains its own unique set of
ХР	Modular Grafik Switching Panel	Base model for this category	
XPS	Modular Switching Panel (same construction as XP)	Base model XP with a software change. I components with the exception of a diffe option is included in both of the two test	erent controller. This controller
СХР	Custom Grafik Switching Panel (same construction as XP)	Base model XP with a custom option nor components. Option is limited to a softw scale of a different color wiring harness.	
CXPS	Custom Switching Panel (same construction as XP)	XP w/ custom option nonrelated to inter limited to a software change or changes wiring harness. A 4-pole contactor is unit	on the scale of a different color
LP	Exactly the same except	Each model listed here is identical to XP	
CLP LPGP	different naming for commercial reasons	internal components with the exception no other variation in these control panel	
LCP	Same construction as LP/CLP/LPGP	Identical to XP panel with different funct components.	

SPECIAL SEISMIC CERTIFICATION MODEL LINE VARIATION EXPLANATION



Manufacturer:	Lutron Electronics, Inc.		TABLE 4
Model Line:	Lighting Control Panels		IADLE 4
The following is provid	led by the manufacturer as a me	ans of clarifying the variations in models	listed.
Model	Summary	Notes	
CLCP	Custom LCP	LCP with a custom option nonrelated to i limited to a software change or changes wiring harness.	
HWBP	Same as LP/CLP/LPGP construction	LCP with a different functionality of contr components.	roller. No variation in internal
HWAP	Same as LP/CLP/LPGP construction	LCP with a different functionality of control components.	roller. No variation in internal
ССР	Custom Combination Panel (same construction as LP/CLP/LPGP)	Identical to LCP. The contriller module is LCP panel with the exception that the con from outside the panel to allow for user i	ntroller is made accessible
QP	Light Management Hub	Stand alone model	
QSPS	Light Management Hub	Stand alone model	
G	GRAFIX Processor Panel	Stand alone model. The variation of the t somply related to changes in software ar	-

SPECIAL SEISMIC CERTIFICATION CERTIFIED SUBCOMPONENT MATRIX



Manufacturer: Model Line:	Lutron Electronics, Inc. Lighting Control Panels		Table Description: Electrical components		TABLE 5
Building Code: CBC 2	2016	Seismic Certific	ation Limits: $S_{DS} = 2.5 g z/h = 1.0$	I _P = 1.5	
Component Type	Manufacturer	Model	Description	Notes	s UUT
Breaker	Schneider Electric	Q01205264	10-200A, 1-3 poles, 120/240V		3,4,5,6,8
		EDB14020	20A, 1 pole, 277V		2,9
GP Choke	Lutron	162-103	17A, 1.5MH		1,2,4,5,
GP Dimming Card	Lutron	RET-GPDIMMER	PCB, 100-277V, 300W max.		1,2,4,5,
Circuit Selector	Lutron	GRX	Circuit Selector		1,2,3,4,5,
		HW-RPM	PCB, 100-277V Remote power module		8
		LP-RPM	PCB, 100-277V Remote power module		8
Modules	Lutron	XP2-SM-4S	PCB, 100-277V, 16A, 1/3HP Switching module		7,9
Modules	Lutron	LP-RPM-4U	120/240V, 16A, 25/40W Dimming module		8
		LP-RPM-4A	120/220/240V Adaptive module		8
		TVM	0-10V Low voltage control module		2,8
Transformers	Тусо	4-1611453-0	24-120V Voltage transformer		3,8,10,1
Hansionners	Tyco	3-1672013-1	24-120/277v Dual Voltage Transformer		2,9,13
	Note: Sec for the ur	nit shall be based on the l	ower of the approved S _{DS} level for components a	ind sub-components	

TRU Compliance, LLC - A Tobolski Watkins Affiliate 844.TRU.0200 | info@trucompliance.com

SPECIAL SEISMIC CERTIFICATION CERTIFIED SUBCOMPONENT MATRIX



Manufacturer: Model Line:	Lutron Electronics, Inc. Lighting Control Panels		Table Description: Electrical component	S	TABLE 6
Building Code: CBC 2	2016	Seismic Certifico	ation Limits: $S_{DS} = 1.5 g z/h = 1.0$	$I_{P} = 1.5$	
Component Type	Manufacturer	Model	Description	No	otes UUT
Module	Lutron	LP-RPM-4FSQ-120 LP-RPM-4M-120	PCB, 120V, 8A Fan speed module 120V, 16A Motor control module		8 8
	Note: S _{DS} for the ur	it shall be based on the lo	pwer of the approved S _{DS} level for components	s and sub-component	

TRU PROJECT NO. 16017

Manufacturer:	Lutron Electronics, Inc.
Model Line:	Lighting Control Panels
Model Number:	GP4-120FTML-20

Product Construction Summary:

16 Ga. Carbon steel enclosure

Options/Subcomponent Summary:

120V Circuit Breaker, GP Choke, Circuit Selector/HS Controller, 0-10V module (TVM), 120-277 VAC, Feed Type (2, 3, 4 poles, or feed through).

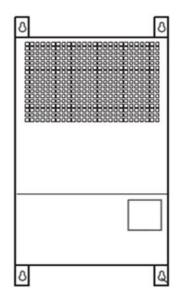
Serial Number:

N/A

			UUT Prop	perties						
Weight		Dimension (in)				Lowes	t Natural	Frequen	cy (Hz)	
(lb)	Depth	Width	Heig	ght	Front	Front-Back Side-Side Ver		Ver	Vertical	
22	6.3	11	21.	1	N	N/A N/A N/A		/A		
		UUT Highest Pa	assed Seis	smic Run	Informa	tion				
Build	ing Code	Test Criteria	1	S _{DS} (g)	z/h	I _P	A _{FLX-H} (g)	A _{RIG-H} (g)	A _{FLX-V} (g)	A _{RIG-V} (g)
CB	C 2016	ICC-ES AC156	5	2.5	1.0	1.5	4.0	3.0	1.67	0.67

Test Mounting Details:





Rigid wall mounted using four (4) 5/16" hex head screws.

Unit maintained structural integrity and remained functional per manufacturer requirement after shake table test. Contents were included in testing per operating conditions.

TRU PROJECT NO. 16017



LULION LIE	ctronics, Inc.							JUT	า
Lighting Co	ontrol Panels						ļ		2
CGP24-277	'4T24-ML-20-CGP2429			Serial Nı	umber:	N.A.			
-									
enclosure									
-	·	م: مو مو : م	a courd Cire	: +			T) // /	ulas for O	101/
			-		-			ules for 0	-104
ZTTVAC, Feed ty	pe (2 pole, 3 pole, 4 pol	ie, leed	through),	Fuse bloc	ciass, class	2 Transio	ormer.		
		UUT Pro	operties						
						T			
-			-					Vertical N/A	
6.3					-	N	/A	N	/A
g Code						Anyu (g)	Anic u (g)	Arry (g)	
_									
2016	ICC-ES AC156		2.5	1.0	1.5	4.0	3.0	1.67	0.67
			10		10				
			Г		N	1ounting	Tab (Typ).)	
			L				1		
1 2									
12 \									
	A								
1			-0	-	6				
	CGP24-277 tion Summary: el enclosure conent Summary er, 277v circuit b	CGP24-2774T24-ML-20-CGP2429 tion Summary: el enclosure ponent Summary: ter, 277v circuit breaker, GP Choke, GP of -277VAC, Feed type (2 pole, 3 pole, 4 po Dimension (in) Depth Width 6.3 11 UUT Highest Po g Code Test Criteria 2016 ICC-ES AC156	CGP24-2774T24-ML-20-CGP2429 tion Summary: el enclosure ponent Summary: ter, 277v circuit breaker, GP Choke, GP dimmin -277VAC, Feed type (2 pole, 3 pole, 4 pole, feed UUT Pre Dimension (in) Depth Width He 6.3 11 2. UUT Highest Passed Se g Code Test Criteria 2016 ICC-ES AC156	CGP24-2774T24-ML-20-CGP2429 tion Summary: el enclosure ponent Summary: ter, 277v circuit breaker, GP Choke, GP dimming card, Cir -277VAC, Feed type (2 pole, 3 pole, 4 pole, feed through), UUT Properties Dimension (in) Depth Width Height 6.3 11 21.1 UUT Highest Passed Seismic Run g Code Test Criteria S _{DS} (g) 2016 ICC-ES AC156 2.5	CGP24-2774T24-ML-20-CGP2429 Serial Nation Summary: el enclosure Donent Summary: erer, 277v circuit breaker, GP Choke, GP dimming card, Circuit selector 277VAC, Feed type (2 pole, 3 pole, 4 pole, feed through), Fuse bloctor UUT Properties Dimension (in) Front 0.3 11 21.1 N UUT Highest Passed Seismic Run Information UUT Highest Criteria Sps (g) z/h 2016 ICC-ES AC156 2.5 1.0	CGP24-2774T24-ML-20-CGP2429 Serial Number: tion Summary: el enclosure ponent Summary: er, 277v circuit breaker, GP Choke, GP dimming card, Circuit selector/HS co. 277VAC, Feed type (2 pole, 3 pole, 4 pole, feed through), Fuse blocks, Class Dimension (in) Lowes Depth Width Height Front-Back 6.3 11 21.1 N/A UUT Highest Passed Seismic Run Information g Code Test Criteria Sps (g) z/h Ip 2016 ICC-ES AC156 2.5 1.0 1.5 tails: Image: Comparison of the second of	CGP24-2774T24-ML-20-CGP2429 Serial Number: N.A. tion Summary: el enclosure ponent Summary: ter, 277v circuit breaker, GP Choke, GP dimming card, Circuit selector/HS controller, ' 277VAC, Feed type (2 pole, 3 pole, 4 pole, feed through), Fuse blocks, Class 2 Transfor UUT Properties Dimension (in) Lowest Natural Depth Width Height Front-Back Side 6.3 11 21.1 N/A N UUT Highest Passed Seismic Run Information g Code Test Criteria Sps (g) Z/h Ip A _{FLXH} (g) 2016 ICC-ES AC156 2.5 1.0 1.5 4.0 tails: Image: Comparison of the second se	CGP24-2774T24-ML-20-CGP2429 Serial Number: N.A. tion Summary: Serial Number: N.A. el enclosure Doment Summary: Serial Number: N.A. rer, 277v circuit breaker, GP Choke, GP dimming card, Circuit selector/HS controller, TVM mod Serial Number: TWM mod 277VAC, Feed type (2 pole, 3 pole, 4 pole, feed through), Fuse blocks, Class 2 Transformer. UUT Properties UUT Properties UUT Properties Dimension (in) Lowest Natural Frequent Depth Width Height Front-Back Side-Side 6.3 11 21.1 N/A N/A UUT Highest Passed Seismic Run Information g Code Test Criteria Sps (g) Z/h Ip A _{FIX-H} (g) A _{RIG-H} (g) 2016 ICC-ES AC156 2.5 1.0 1.5 4.0 3.0 tails: Image: Code Test Criteria Sps (g) Z/h Ip A _{FIX-H} (g) A _{RIG-H} (g)	CGP24-2774T24-ML-20-CGP2429 Serial Number: N.A. tion Summary: el enclosure connent Summary: ser, 277v circuit breaker, GP Choke, GP dimming card, Circuit selector/HS controller, TVM modules for 0 connent Summary: ser, 277v circuit breaker, GP Choke, GP dimming card, Circuit selector/HS controller, TVM modules for 0 connent Summary: ser, 277v circuit breaker, GP Choke, GP dimming card, Circuit selector/HS controller, TVM modules for 0 connent Summary: ser, 277VAC, Feed type (2 pole, 3 pole, 4 pole, feed through), Fuse blocks, Class 2 Transformer. UUT Properties Dimension (in) Lowest Natural Frequency (Hz) Depth Width Height Front-Back Side-Side Ver 6.3 11 21.1 N/A N/A N g Code Test Criteria Sps (g) Z/h Ip A _{FLX-H} (g) A _{FLX-V} (g) 2016 ICC-ES AC156 2.5 1.0 1.5 4.0 3.0 1.67 Limit for trails:

Contents were included in testing per operating conditions.

TRU PROJECT NO. 16017

Manufacturer:	Lutron Electronics, Inc.
Model Line:	Lighting Control Panels

Model Number: DCI3-1202M-20

Product Construction Summary:

16 Ga. Carbon steel enclosure

Options/Subcomponent Summary:

120V Circuit Breaker, DCI Module, Circuit selector/HS controller, 120VAC-277VAC, Feed type (2 pole, 3 pole, 4 pole, feed through), Fuse blocks, Class 2 Transformer.

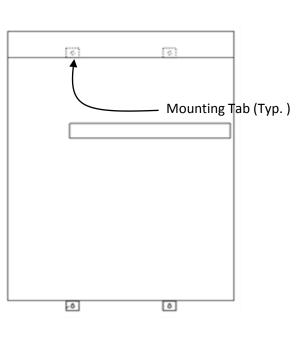
Serial Number:

N.A.

			UUT Pro	operties							
Weight		Dimension (in)			Lowest Natural Frequency (Hz)						
(lb)	Depth	Width	Hei	ight	Front	ont-Back Side-Side Verti		tical			
175	12	28	3	35	Ν	N/A N/A N/A		/A			
		UUT Highest I	Passed Se	ismic Run	Informa	tion					
Buildi	ing Code	Test Criter	ia	S _{DS} (g)	z/h	I _P	A _{FLX-H} (g)	A _{RIG-H} (g)	A _{FLX-V} (g)	A _{RIG-V} (g)	
CB	C 2016	ICC-ES AC15	56	2.5	1.0	1.5	4.0	3.0	1.67	0.67	

Test Mounting Details:



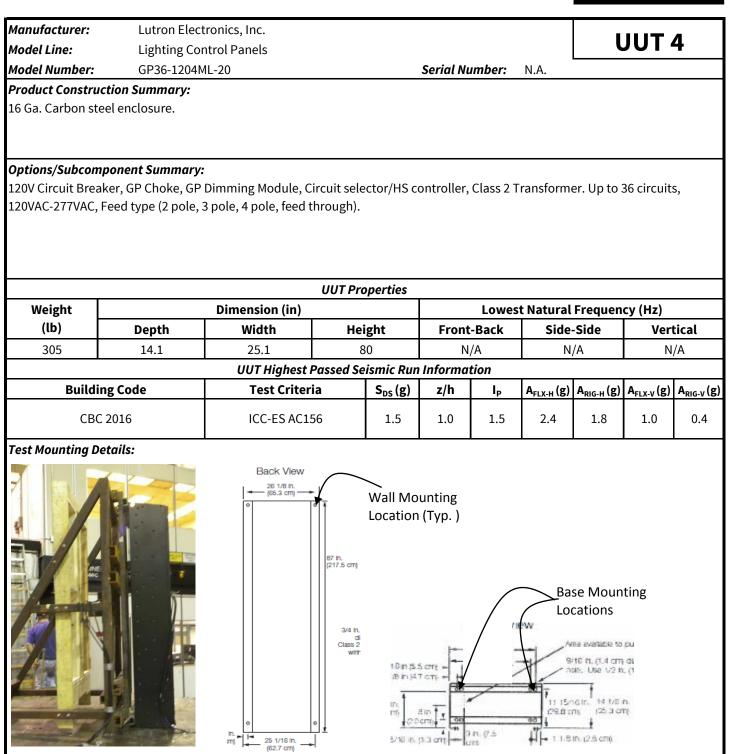


Rigid wall mounted using four (4) 5/16" hex head screws.

Unit maintained structural integrity and remained functional per manufacturer requirement after shake table test. Contents were included in testing per operating conditions.



TRU PROJECT NO. 16017



Rigid wall and floor mounted using six (6) 1/2" Grade 5 bolts: four (4) to the wall fixture, and two (2) into the shake table platen along the front of the unit.

Unit maintained structural integrity and remained functional per manufacturer requirement after shake table test. Contents were included in testing per operating conditions.

OSP-0215-10



TRU PROJECT NO. 16017

Manufacturer:	Lutron Electronics, Inc.
Model Line:	Lighting Control Panels
Model Number:	GP72-1204ML-20

Serial Number: N.A.

Product Construction Summary:

16 Ga. Carbon steel enclosure.

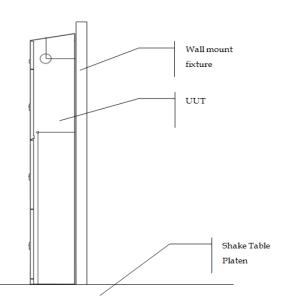
Options/Subcomponent Summary:

120v circuit breaker, 72 clip on style breakers, GP Choke, GP Dimming Card, Circuit Selector/HS Controller, Class 2 Transformer, 120VAC-277VAC, Feed type (2 pole, 3 pole, 4 pole, feed through).

			UUT Pro	perties						
Weight		Dimension (in)				Lowes	t Natural	Frequen	cy (Hz)	
(lb)	Depth	Width	Hei	ght	Front	Front-Back Side-Side Vert		Side-Side		tical
635	14.1	51.1	8	0	N/A N/A N/A		I/A N/A		/A	
		UUT Highest I	Passed Se	ismic Run	Informa	tion				
Buildi	ng Code	Test Criter	ia	S _{DS} (g)	z/h	I _P	A _{FLX-H} (g)	A _{RIG-H} (g)	A _{FLX-V} (g)	A _{RIG-V} (g)
CBC	2016	ICC-ES AC1	56	2.5	1.0	1.5	4.0	3.0	1.67	0.67

Test Mounting Details:





Rigid wall and base mounted with eight (8) 1/2" Grade 5 bolts: four (4) to the wall fixture, and four (4) into the table. Unit maintained structural integrity and remained functional per manufacturer requirement after shake table test. Contents were included in testing per operating conditions.

OSP-0215-10





Model Line:	Lutron Elect	ronics, Inc.								~
	Lighting Cor	itrol Panels							JUT	b
Model Number:	CGP144-120	4ML-20-CGP1112			Serial Number: N.A.					
Product Constructi	ion Summary:									
16 Ga. Carbon steel	l enclosure.									
Options/Subcompo		Dimming Panel, Circ	uit Soloct	or/US Con	trollor 0	100000	dulo Euco	Placks (lace 2	
		ers, 120VAC-277VAC		-					.ld55 Z	
141310111121, 144 0	ip-on style blear		s, reeu ty	pe (z pole,	, 5 pole, 4	pole, le	eu thiougi	1).		
			UUT Pro	operties						
Weight		Dimension (in)		-		Lowes	st Natural	Frequen	cy (Hz)	
(lb)	Depth	Width	Width Height Front-Back		-Back	Side	-Side	Ver	tical	
1295	28.3	51.1		30		.9	7	.7	>33	
		UUT Highest F		I I					1	
Building	; Code	Test Criteri	ia	S _{DS} (g)	z/h	I _P	A _{FLX-H} (g)	А _{rig-н} (g)	A _{FLX-V} (g)	A _{RIG-V} (
CBC 2	016	ICC-ES AC156		1.5	1.0	1.5	2.4	1.8	1.0	0.4
Test Mounting Dete	ails			ļļ				ļ		
TH		(35.3 cm) 2 3/16 in.(5.5 cm) 1 7/8 in.(4.7 cm)	24 5/16 (63.3 cm 23 5/16 (58.3 c	n) Bo ≊in. →	ottom Vie	ew	, Area available 9/16 in. (1.4 'Use 1/2 in. (1	cm) diamete	r mounting h	-

TRU PROJECT NO. 16017

Manufacturer:	Lutron Electronics, Inc.
Model Line:	Lighting Control Panels
Model Number:	XP16-FT

Serial Number: N.A.

Product Construction Summary:


16 Ga. Carbon steel enclosure.

Options/Subcomponent Summary:

120VAC-277VAC, Circuit Selector/HS Controller, XP Switching Module, Class 2 Transformer, 16 circuits, Feed type (2 pole, 3 pole, 4 pole, feed through).

	UUT Properties									
Weight Dimension (in)				Lowest Natural Frequency (Hz)						
(lb)	Depth	Width	Width Height			-Back	Back Side-Side		Vertical	
32	4.2	15.9 59			N/A		N/A		N/A	
		UUT Highest I	Passed Se	ismic Run	Informa	tion				
Build	ing Code	Test Criter	Test Criteria S _{DS} (g)		z/h	I _P	A _{FLX-H} (g)	A _{RIG-H} (g)	A _{FLX-V} (g)	A _{RIG-V} (g)
СВ	C 2016	ICC-ES AC156		2.5	1.0 1.5		4.0	3.0	1.67	0.67

Test Mounting Details:



Rigid wall mounted - recessed using four (4) 1.25" long deck screws into the wood wall framing. Unit maintained structural integrity and remained functional per manufacturer requirement after shake table test. Contents were included in testing per operating conditions.



TRU PROJECT NO. 16017



UUT 8

Manufacturer:	Lutron Electronics, Inc.
Model Line:	Lighting Control Panels
Model Number:	LCP-2Q1A1M1F4T-1204/ML-20

Serial Number: N.A.

Product Construction Summary:


16 Ga. Carbon steel enclosure.

Options/Subcomponent Summary:

120v Circuit Breaker, LCP/XPS Controller, RPM Control Module, XP Switching Module, Fan Speed Module, Motor Control Module, 0 10v module (TVM), Class 2 Transformer, incandescent dimming module, Adaptive dimming module.

			UUT Pro	operties							
Weight	Weight Dimension (in)					Lowest Natural Frequency (Hz)					
(lb)	Depth	Width	Width Height			ont-Back Side-Side		Vertical			
60	4.2	15.9 59.5			N	N/A		N/A		N/A	
		UUT Highest I	Passed Se	ismic Run	Informa	tion					
Build	ing Code	Test Criter	Test Criteria S _{DS} (g)		z/h	I _P	A _{FLX-H} (g)	A _{RIG-H} (g)	A _{FLX-V} (g)	A _{RIG-V} (g)	
CBO	C 2016	ICC-ES AC156		2.5	1.0 1.5		4.0	3.0	1.67	0.67	

Test Mounting Details:



Rigid wall mounted with four (4) 5/16" Grade 5 bolts.

Unit maintained structural integrity and remained functional per manufacturer requirement after shake table test. Contents were included in testing per operating conditions.

Lutron Electronics, Inc.

TRU PROJECT NO. 16017

TRU COMPLIANCE

UUT 9

Model Line:Lighting Control PanelsModel Number:LCP-2Q1A1M1F4T-1204/ML-20

Serial Number: N.A.

Product Construction Summary:

16 Ga. Carbon steel enclosure.

Manufacturer:

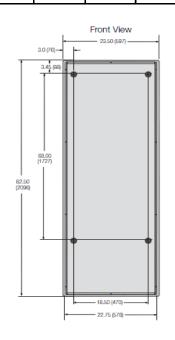
Options/Subcomponent Summary:

120VAC-277VAC, LCP/XPS Controller, XP Switching Module, Relay Contractor (4 pole), 32 Circuits, Feed type (2 pole, 3 pole, 4 pole, feed through).

			UUT Pro	operties						
Weight Dimension (in)					Lowest Natural Frequency (Hz)					
(lb)	Depth	Width Height		Front	t-Back Side-S		-Side Vertica		tical	
180	6.1	23.5 82.5		N/A		N/A		N/A		
UUT Highest Passed Seismic Run Information										
Buildi	ng Code	Test Criteri	Test Criteria S _{DS} (g)		z/h	I _P	A _{FLX-H} (g)	A _{RIG-H} (g)	A _{FLX-V} (g)	A _{RIG-V} (g)
СВС	2016	ICC-ES AC156		2.5	1.0 1.5		4.0	3.0	1.67	0.67

Test Mounting Details:





Rigid wall mounted with four (4) 5/16" Grade 5 bolts using the anchor layout as shown above. Unit maintained structural integrity and remained functional per manufacturer requirement after shake table test. Contents were included in testing per operating conditions.

TRU PROJECT NO. 16017

Manufacturer:	Lutron Electronics, Inc.
Model Line:	Lighting Control Panels
Model Number:	G7-AR-WW00-0-120

)-120

Product Construction Summary:

16 Ga. Carbon steel enclosure.

Options/Subcomponent Summary:


Class 2 Transformer, GRAFIK 7000 processor 120v.

			UUT Pro	operties							
Weight Dimension (in)						Lowest Natural Frequency (Hz)					
(lb)	Depth	Width	Width Height		Front	-Back	Side-Side		Vertical		
45	3.5	14.4	14.4 34.8		N	/A N		/A N/A		/A	
UUT Highest Passed Seismic Run Information											
Build	ing Code	Test Criter	Test Criteria S _{DS} (g)		z/h	I _P	A _{FLX-H} (g)	A _{RIG-H} (g)	A _{FLX-V} (g)	A _{RIG-V} (g)	
CB	C 2016	ICC-ES AC156		2.5	1.0			3.0	1.67	0.67	

Serial Number:

N.A.

Test Mounting Details:



Rigid wall mounted - recessed using four (4) 1.25"-long deck screws: one (1) screw at each corner. Unit maintained structural integrity and remained functional per manufacturer requirement after shake table test. Contents were included in testing per operating conditions.

TRU PROJECT NO. 16017

Manufacturer:	Lutron Electronics, Inc.
Model Line:	Lighting Control Panels
Model Number:	QP2-2P8CSE-120

Serial Number: N.A.

Product Construction Summary:


16 Ga. Carbon steel enclosure.

Options/Subcomponent Summary:

Class 2 Transformer, Quantum processor panel, 120v, full functionality, 120VAC-277VAC, Feed type (2 pole, 3 pole, 4 pole, feed through).

			UUT Pro	operties						
Weight Dimension (in)					Lowest Natural Frequency (Hz)					
(lb)	Depth	Width	Width Height		Front	-Back Side-Si		-Side	ide Vertical	
40	5.8	15.8	15.8 31.5		N	/A	N/A		N/A	
		UUT Highest	Passed Se	ismic Run	Informa	tion				
Build	ing Code	Test Criter	Test Criteria S _{DS} (g)		z/h	I _P	A _{FLX-H} (g)	A _{RIG-H} (g)	A _{FLX-V} (g)	A _{RIG-V} (g)
CB	C 2016	ICC-ES AC156		2.5	1.0	1.5	4.0	3.0	1.67	0.67

Test Mounting Details:



Rigid wall mounted - recessed using four (4) 5/16" Grade 5 bolts: one (1) at each corner. Unit maintained structural integrity and remained functional per manufacturer requirement after shake table test. Contents were included in testing per operating conditions.



TRU PROJECT NO. 16017

Manufacturer:	Lutron Electronics, Inc.
Model Line:	Lighting Control Panels
Model Number:	QSPS-P1-10-60

Serial Number: N.A.


Product Construction Summary: 16 Ga. Carbon steel enclosure.

Options/Subcomponent Summary:

120v 10 output power supply, 120VAC-277VAC, Feed type (2 pole, 3 pole, 4 pole, feed through).

			UUT Pro	operties							
Weight Dimension (in)						Lowest Natural Frequency (Hz)					
(lb)	Depth	Width	Width Height			-Back	Side-Side		Vertical		
24	3.9	10.3	10.3 18.3		N	N/A		/A	N/A		
		UUT Highest I	Passed Se	ismic Run	Informa	tion					
Build	ing Code	Test Criter	Test Criteria S _{DS} (g)		z/h	I _P	A _{FLX-H} (g)	A _{RIG-H} (g)	A _{FLX-V} (g)	A _{RIG-V} (g)	
CBO	C 2016	ICC-ES AC15	ICC-ES AC156		1.0 1.5		4.0	3.0	1.67	0.67	

Test Mounting Details:





Rigid wall mounted - recessed using four (4) 5/16"Grade 5 bolts: one (1) at each corner. Unit maintained structural integrity and remained functional per manufacturer requirement after shake table test. Contents were included in testing per operating conditions.

OSP-0215-10



TRU PROJECT NO. 16017

Manufacturer:	Lutron Electronics, Inc.
Model Line:	Lighting Control Panels
Model Number	XPS_F_120/277_FT

Serial Number: N.A.

Product Construction Summary:

16 Ga. Carbon steel enclosure.

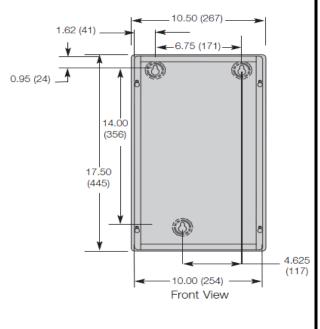
Options/Subcomponent Summary:

120VAC-277VAC, LCP/XPS Controller, XP Switching Module, Relay Contactor (4-pole), class 2 transformer, Feed type (2 pole, 3 pole, 4 pole, feed through).

			UUT Pro	operties						
Weight	Dimension (in)				Lowest Natural Frequency (Hz)					
(lb)	Depth	Width	Height		Front-Back		Side-Side		Vertical	
15	4.2	10.3	10.3 17.5		N/A		N/A		N/A	
UUT Highest Passed Seismic Run Information										
Building Code		Test Criteria		S _{DS} (g)	z/h	I _P	A _{FLX-H} (g)	A _{RIG-H} (g)	A _{FLX-V} (g)	A _{RIG-V} (g)
CBC 2016		ICC-ES AC156		2.5	1.0	1.5	4.0	3.0	1.67	0.67

Test Mounting Details:





Rigid wall mounted - recessed using three (3) 5/16"Grade 5 bolts at the locations as shown in the above layout. Unit maintained structural integrity and remained functional per manufacturer requirement after shake table test. Contents were included in testing per operating conditions.

