

# Welcome to the Ask the Analyst Webinar Series

January 17<sup>th</sup>, 2023

## Introduction & Purpose

Michael Valle, Deputy Director, Information Services, HCAI Mayra Vega, Deputy Director, Communications & Planning, HCAI



Our mission is to expand equitable access to health care for all Californians—ensuring every community has the health workforce they need, safe and reliable health care facilities, and health information that can help make care more effective and affordable.

We have over 40 years of experience supporting informed decisions in health care with data, transparency, and evidence-based analysis.



## Purpose

- Demonstrate data products
- Present key data findings
- Offer tips on using these data support your work with these data
- Provide a forum to interact with HCAI staff about these data



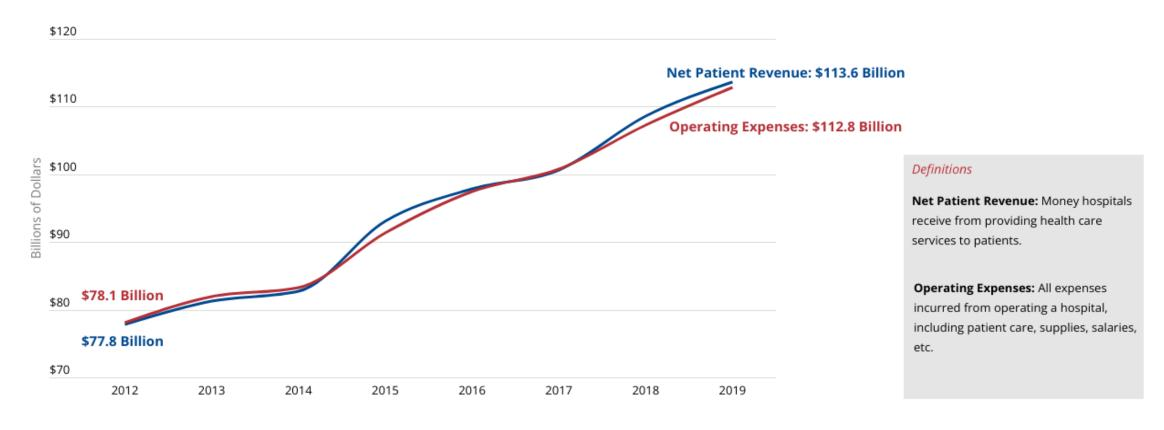
## Review of Key Findings

Chris Krawczyk, PhD., Chief Analytics Officer, HCAI



#### **Hospital Financials**

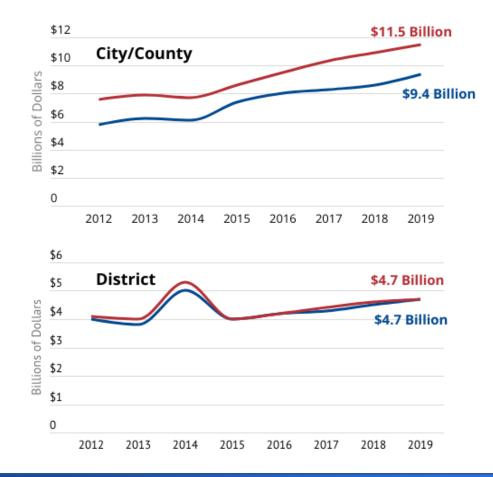
**Net patient revenue** rose 46% at California hospitals over seven years (30% accounting for inflation). **Operating expenses** climbed slightly less – 44% (29% accounting for inflation).

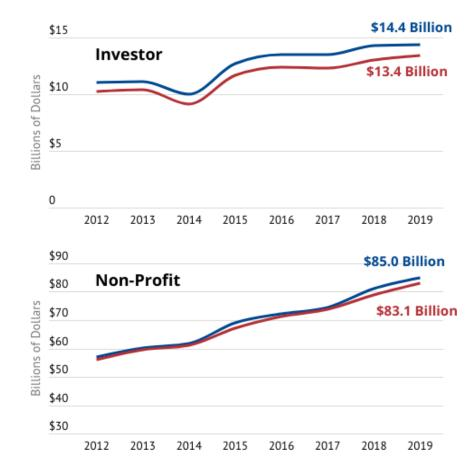




#### **Hospital Financials**

In California, non-profit hospitals account for more than double the **net patient revenue** of city/county, district and investor-run hospitals combined. The same is true for **operating expenses**.

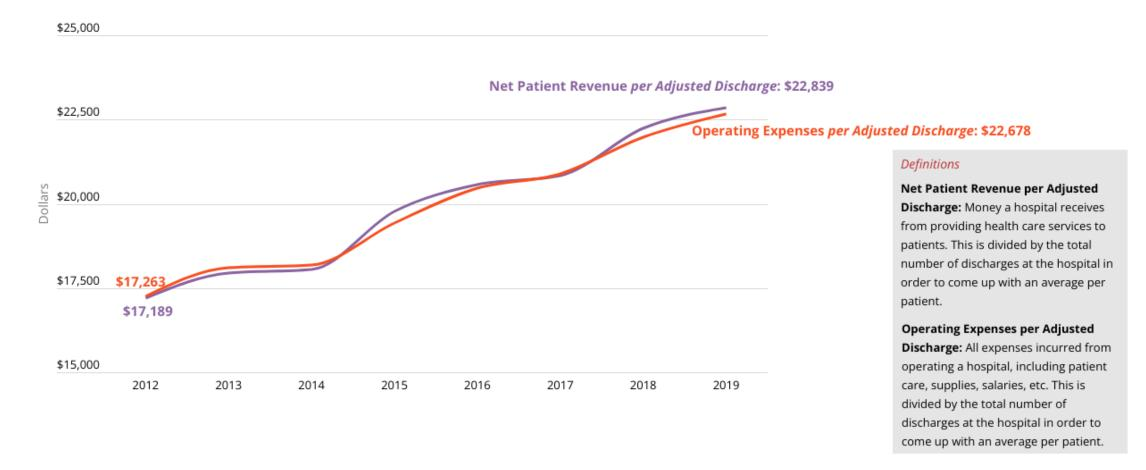






#### **Hospital Average Cost & Profitability Delivering Patient Care**

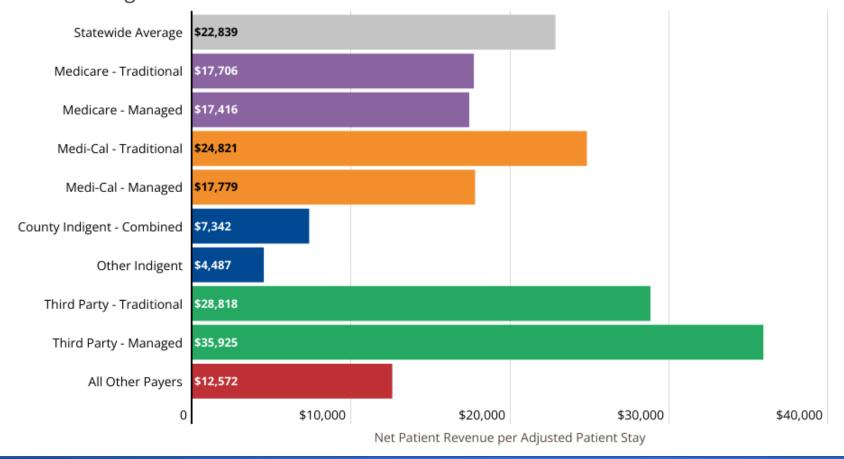
**Net patient revenue** *per adjusted discharge* also rose – in this case, by 33% at CA hospitals over seven years (19% accounting for inflation). **Operating expenses** *per adjusted discharge* climbed 31% (17% accounting for inflation).





#### **Hospital Average Cost & Profitability Delivering Patient Care**

Patient revenue for CA hospitals per adjusted discharge varies greatly by type of payer. **Third party (managed)** payers, for example, pay 57% more than the statewide average, whereas other **other indigent** payers pay 80% less than the CA average.



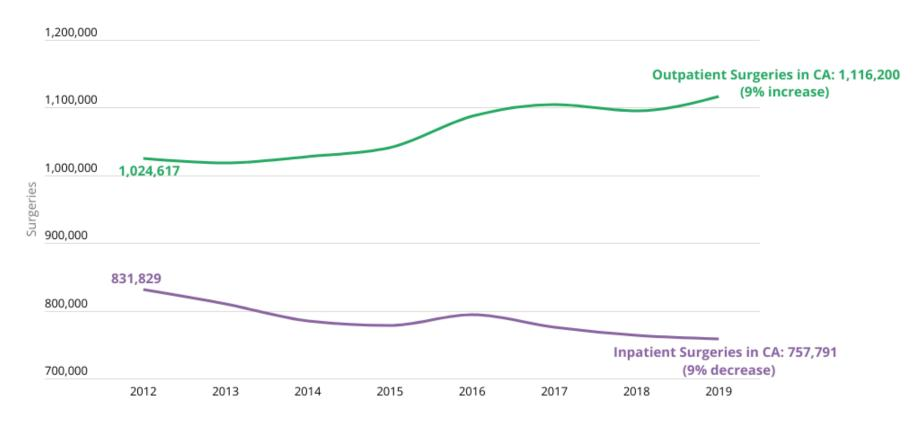
#### Definitions

**Payer Types:** For definitions of these payer types, scroll to the <u>bottom of this</u> <u>web page</u>.



#### **Hospital Utilization**

The number of **inpatient surgeries** dropped at CA hospitals by about 9% over seven years. **Outpatient surgeries** climbed by the same amount over the same time period.





#### **Hospital Utilization**

The increase in the number of **outpatient surgeries**, as well as the decline in **inpatient surgeries**, was consistent across all four types of hospitals, except for district hospitals, where outpatient surgeries also declined.

City/County: 2012-2019



0.4%

**Inpatient Surgeries** 



**33**%

**Outpatient Surgeries** 

District: 2012-2019



24%

**Inpatient Surgeries** 



18%

**Outpatient Surgeries** 

Investor: 2012-2019



**13**%

**Inpatient Surgeries** 



3%

**Outpatient Surgeries** 

Nonprofit: 2012-2019



8%

Inpatient Surgeries



10%

**Outpatient Surgeries** 



# Accessing the Data

Justin Tonooka, Research Scientist, HCAI



## Creation and Concept

- Main Goals:
  - Advance healthcare cost transparency
  - Leverage existing financial data products for an easy-to-use visual platform
  - Highlight popular/commonly-used financial data items
- Created from HCAI's calendar year Hospital Annual Financial Data: Selected Data Files



## Organization

- Currently consists of three main visualization pages
  - Hospital Financials: Net revenue and operating expenses, operating margins, uncompensated care costs, etc.
  - Hospital Utilization: Facility utilization and labor productivity
  - Hospital Average Cost and Profitability Delivering Patient Care: Items related to cost of delivering care collected in the annual financial data, presented per adjusted discharge



## Demo



## Important Notes

- The visualizations are updated once the fully audited data for each calendar year are available
  - Additional time is needed to review/correct information per facility
  - Currently, the visualization series has been updated to 2019 with 2020 on the way soon
- Only comparable hospitals are included in the visualizations; Kaisers, state and psychiatric health facilities submit data differently than the others



### Resources

- Hospital Financial Data Interactive Series Pages:
  - Landing Page: <a href="https://hcai.ca.gov/data-and-reports/hospital-financial-data-interactive-series/">https://hcai.ca.gov/data-and-reports/hospital-financial-data-interactive-series/</a>
  - Part 1: <a href="https://hcai.ca.gov/visualizations/hospital-financial-data-interactive-series-hospital-financials/">https://hcai.ca.gov/visualizations/hospital-financial-data-interactive-series-hospital-financials/</a>
  - Part 2: <a href="https://hcai.ca.gov/visualizations/hospital-financial-data-interactive-series-hospital-utilization/">https://hcai.ca.gov/visualizations/hospital-financial-data-interactive-series-hospital-utilization/</a>
  - Part 3: <a href="https://hcai.ca.gov/visualizations/hospital-financial-data-interactive-series-hospital-average-cost-and-profitability-delivering-patient-care/">https://hcai.ca.gov/visualizations/hospital-financial-data-interactive-series-hospital-average-cost-and-profitability-delivering-patient-care/</a>



## Moderated Q&A

Andy Krackov, Hillcrest Advisory & HCAI Consultant



## **HCAl Panel**

- Michael Valle, Deputy Director, Information Services
- Mayra Vega, Deputy Director, Communications and Planning
- Chris Krawczyk, PhD., Chief Analytics Officer
- Justin Tonooka, Research Scientist
- Ty Christensen, Accounting and Reporting Systems Section Manager



## Closing — Thank You!

- HCAI will send out a survey to inform future events; please let us know how we did!
  - Did you find this webinar helpful?
  - What would you be interested to see in a future Ask The Analyst webinar?
- Have more questions, suggestions? Contact an analyst at dataandreports@hcai.ca.gov
- Subscribe for notifications of public meetings and future events like this at <a href="https://doi.org/ncij.cg/ncij.cg/">https://doi.org/ncij.cg/</a>.
- Check out all our featured visualizations: <a href="https://doi.org/ncai.ca.gov/visualizations">hcai.ca.gov/visualizations</a>
- HCAI will publish an FAQ containing answers to questions asked during this webinar.

