Agenda Item VII: Hospital Diverse Supplier Database Presentation

David Ricciardi, President and CEO/Founder, Proximo





California Hospital Ecosystem

• Introductions

- "CaH Ecosystem" Concept Overview
- How It Works
- Benefits
- Q&A



The Concept

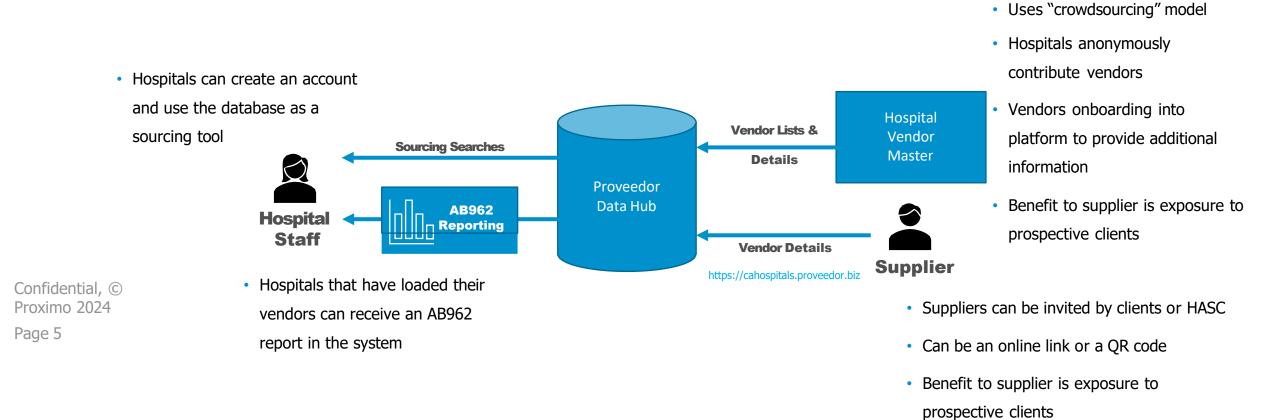
What are we solving for?

- Hospitals need a database of diverse suppliers in California that service the health care industry
- A solution should support the existing and possible future mandates on state diversity reporting
- A solution needs to be simple to use since hospital staff do not have an abundance of time
- A solution needs to be inexpensive, since many hospitals are underfunded

Confidential, © Proximo 2024 Page 4



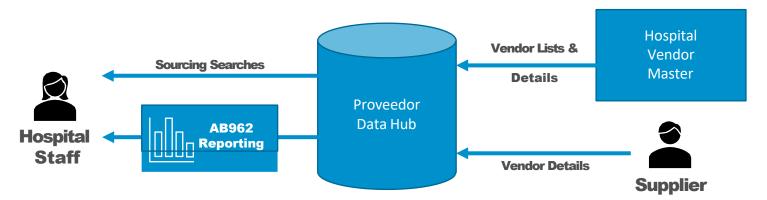
How It Would Work



proximo

What are the Pros?

- Free for hospitals to provide data
- Free access to
 Sourcing Searches
- Free for HASC to provide the service
- Ease of Use
- Hospitals can get easy access to AB962 reporting (paid)
- Opportunities for diverse suppliers



Confidential, © Proximo 2024 Page 6



Searching Made Easy

Enter any parameters you want...the more precise, the more tailored the results you will get

Supplier Name:				Keywords:			
				stethoscope	e		
Country:		State:		City:		Distance:	
United States	~	California	~	Los Angeles		60 miles	~
Revenue:	Employee:		Ethnicity:		Diversity Certifications:		
ANY	IY ~ ANY ~		ANY		× Minority Owned Business (MBE)		
NAICS Codes:				SIC Codes:			
Nothing selected				Nothing selected			
			Search	Reset Filters			
			Search	Reset Filters			

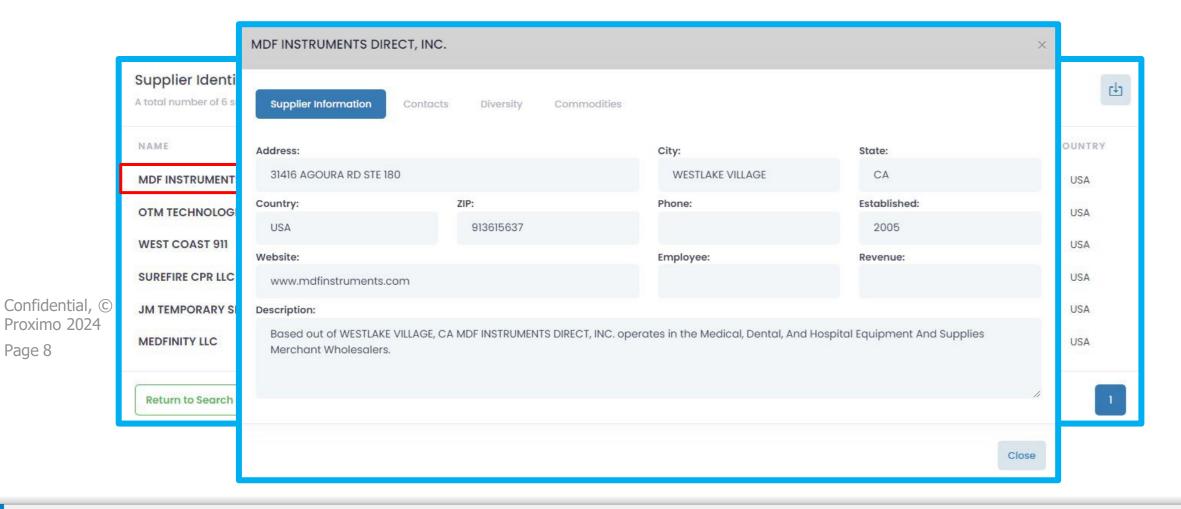
Confidential, © Proximo 2024

Page 7



Searching Made Easy

An easy to read and export list





AB962 Dashboard

Load Data & Go

	Supplier ID (Vendor ID)	Supplier Name	Coun
	~	Supplier Name 🗸	
1			
2	0000003758		USA
3	0000020570		USA
4	0000020998	OBSERVE STREET	USA
5	0000026184		USA
6			

Confidential, © Proximo 2024 Page 9

Year Country			States		NAICs	
All 🗸 All		\sim	All	×	 ✓ Search ☐ 000000 - All Occupations 	
	\$14.09 Tier To		\$8.32M Tier II Total		\$22.4M Grand Total	 11 - Agriculture Forestry Fishing and Hunting 111 - Crop Production 1111 - Oilseed and Grain Farming
Business	Ownership	Tier I	Tier II	т	otal	11111 - Soybean Farming
African A	merican		\$18,000	\$17,820	\$35,82	111110 - Soybean Farming
Asian Pac	ific American		\$268,566	\$80,569.8	\$349,135.	
Hispanic /	American		\$17,700	\$5,310	\$23,01	10 111120 - Oilseed (except Soybean) Farming
Native An	nerican		\$1 05,600	\$31,680	\$137,28	30 11113 - Dry Pea and Bean Farming
Un <mark>k</mark> nown			\$8,563,869	\$5,138,321.4	\$13,702,190.	.4 🔲 111130 - Dry Pea and Bean Farming
Total		0	\$8,973,735	\$5,273,701.2	\$14,247,436.	
Business	Ownership	Tier I	Tier II	,	fotal	111140 - Wheat Farming
Disabled V	Veteran		\$185,840	\$110,641.1714	\$296,481.171	11115 - Corn Farming
Less Dupl	icate Amount		\$646,560	\$384,934.1143	\$1,031,494.114	43 111150 - Corn Farming
LGBT			\$861,840	\$513,102.6	\$1,374,942	2.6 🗌 11116 - Rice Farming
Women			\$3,418,760	\$2,035,383.1857	\$5,454,143.185	57 🗌 111160 - Rice Farming
Total			\$5,113,000	\$3,044,061.0714	\$8,157,061.071	



Questions?



Contact Information

Proximo <u>www.proximo.com</u> (O) 800-236-9250 Lindsay Burger Director of Supplier Diversity Services <u>Iburger@proximo.com</u> David Ricciardi CEO dricciardi@proximo.com

