Measuring Quality at Hospitals

Bruce Spurlock, MD, Hospital Quality Measures Subject Matter Expert, HCAI Consultant

Natalie Graves, MPH, Hospital Quality Measures Subject Matter Expert, HCAI Consultant



Objectives

- Provide an overview of hospital quality measurement and reporting programs.
- Describe common domains for measuring health care quality, with an emphasis on the most relevant for spurring action to decrease health and health care disparities and inequities.
- Review the health equity measures in the Fiscal Year (FY) 2023 Inpatient Prospective Payment System (IPPS) proposed rule as an indicator of federal priorities related to health equity measurement.

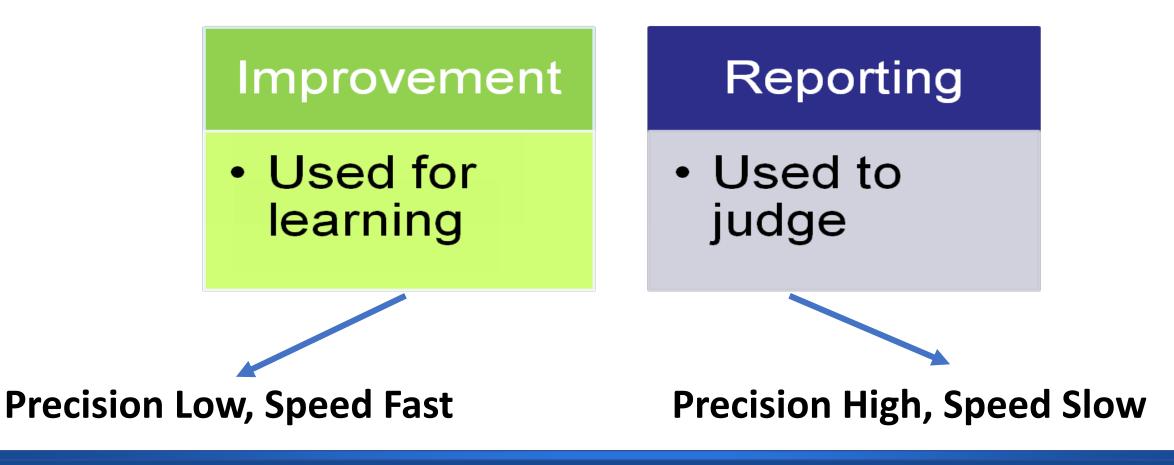
While all changes do not lead to improvement, all improvement requires <u>change</u>.

»Thomas Nolan, The Improvement Guide



Why Measure?

How else will you know that the change(s) you made resulted in improvement?



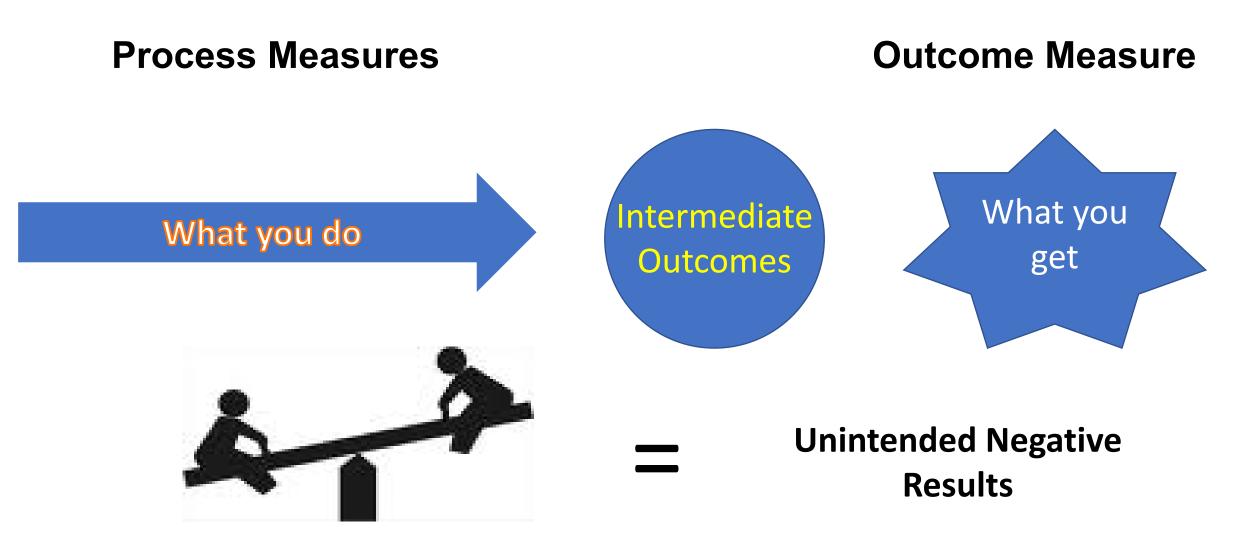


Types of Measures



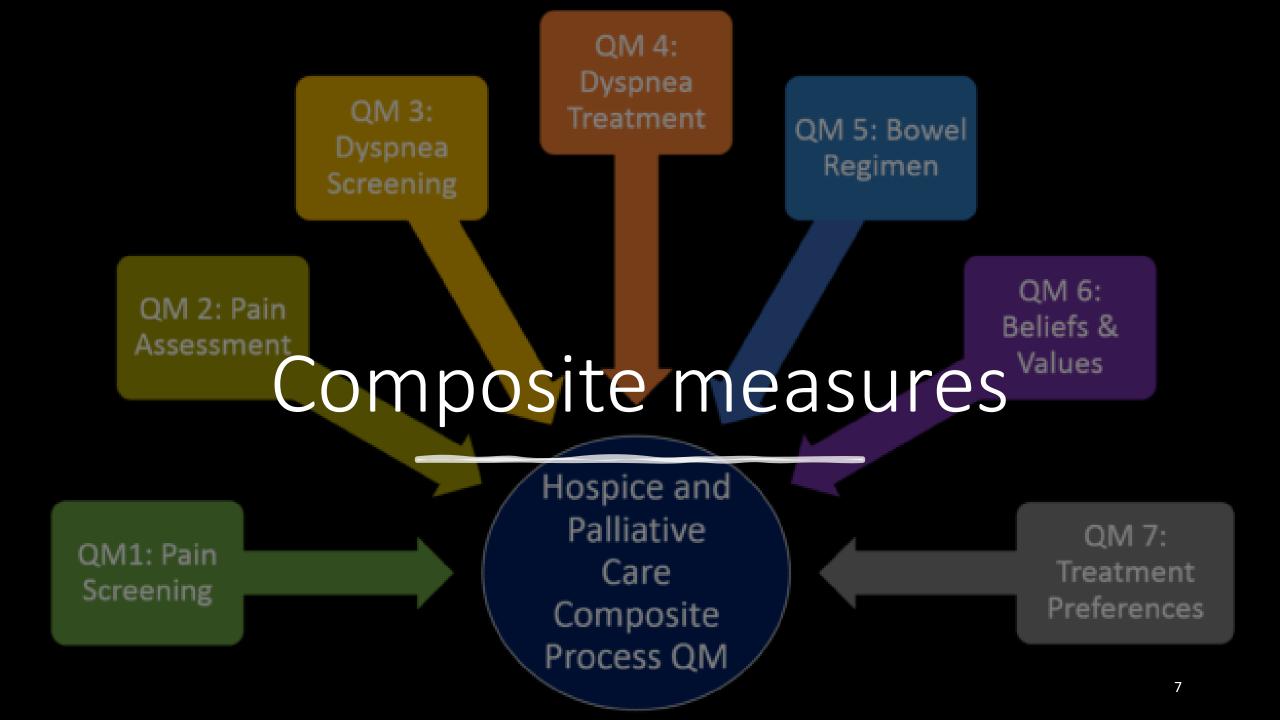
OUTCOME PROCESS STRUCTURE BALANCE





Balance Measures



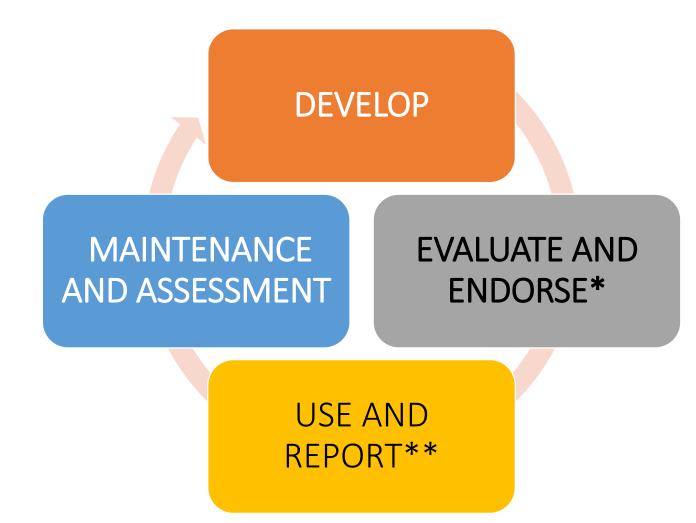


Why Collect and Report Quality Data?

Informs public reporting and consumer decision- making	Impacts payment	Enables epidemiological surveillance
Supports accreditation and certification	Influences network participation	Facilitates benchmarking and internal quality improvement efforts



The Journey from Measure Creation to Use



*For more on the National Quality Forum endorsement process, visit: <u>NQF's evaluation criteria</u> ** For more on how to choose health care quality measures, visit: <u>https://www.ahrq.gov/talkingquality/measures/measure-questions.html</u>



The Anatomy of a QI Measure

Numerators:

• Events or Binary (Y/N)

Denominators

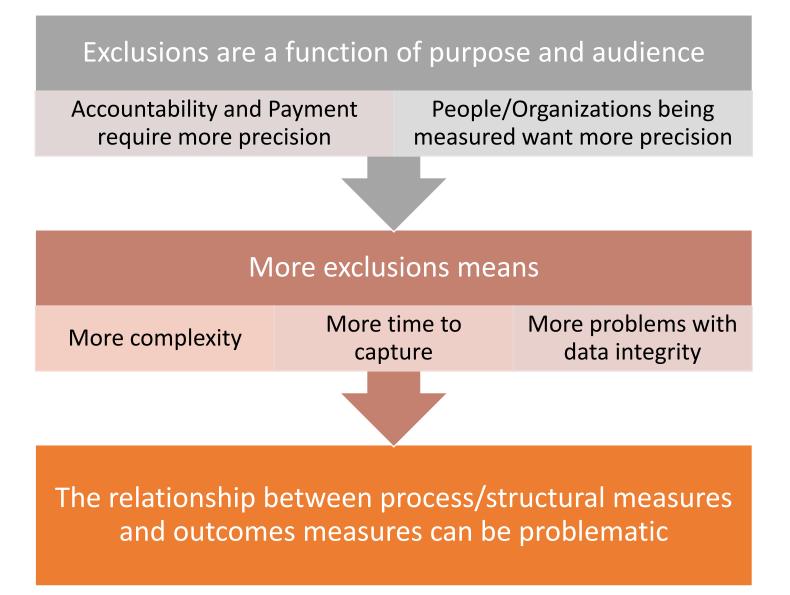
• Days, Doses, Eligible Population

Exclusions

- Example #1: Should transfers be included?
- Example #2: Remove patients/population where treatment contraindicated



Implications







Risk-adjustment

- We just got complicated
- My patients are sicker
 - Mostly uses patient characteristics, but not always
- Requires statistical modeling, usually with a reference group
- Looking backward (calibration) to look forward (prediction)
 - Almost always with outcome measures



Risk-adjustment examples

SIR – the Standardized Infection Ratio

Risk-adjusted Mortality Ratio

Medicare Advantage payment adjustments

Can we risk-adjust for social determinants?



The Ecology of Public Reporting – Part 1



Patient Level

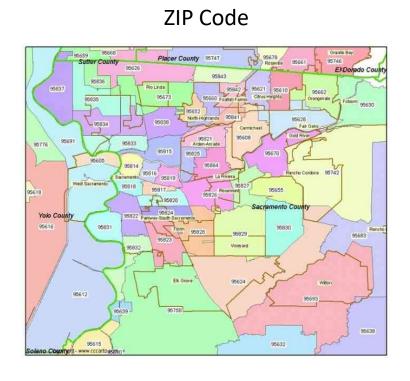


Hospital Level

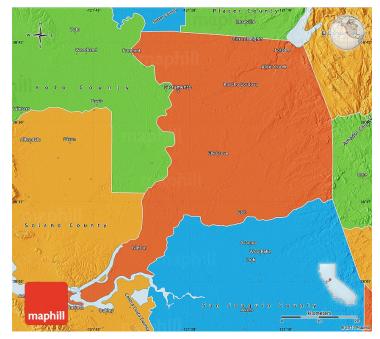


Census Tract





County Level



The Ecology of Public Reporting – Part 2



Hospital Measure Reporters – Part 1, CMS Care Compare

- Data sources:
 - Medicare fee-for-service (FFS) claims
 - Hospital data submission
- Inputs:
 - Agency for Healthcare Research and Quality (AHRQ) Quality Indicators
 - Hospital Inpatient Quality Programs
 - Hospital Outpatient Quality Reporting Program
 - National Healthcare Surveillance Network
 - Hospital Consumer Assessment of Providers and Systems (HCAHPS)

Ratings Quality	Details Affiliated Doctors & C	linicians Location	
RATINGS	Overall star rating	The overall star rating is based on how well a hospital performs across different areas of quality, such as treating heart attacks and pneumonia, readmission rates, and safety of care. Learn how: Medicare: calculates this rating View Rating Details	
	Patient survey ratir ★★☆☆☆	19 The patient survey rating measures patients' experiences of their hospital care. Recently discharged patients' experiences of their important topics like how well nurses and doctors communicated, how responsive hospital staff were to their needs, and the cleanlines and quickness of the hospital environment. Learn how the patient survey rating is measured View Survey Details	
Choose a category to see how thi	s hospital scores on	quality topics:	
Timely & effective care			>
Complications & death	S		>
Unplanned hospital vis	its		>
Psychiatric unit services			>
Payment & value of care			



Hospital Measure Reporters – Part 2, HCAI

• Data from HCAI website –

- Health care quality
 - Hospitalizations for severe sepsis
 - Coronary artery bypass graft outcomes
 - Elective percutaneous coronary intervention reports
 - AHRQ quality indicators
 - Volume of cancer surgeries
 - Mortality following hip fracture repair reports
 - Transcatheter aortic valve replacement
- <u>Health care utilization</u>
 - Inpatient discharges
 - Emergency department encounters
 - Ambulatory surgery encounters
 - Inpatient hospitalizations and ED visits for patients with a behavioral health diagnosis
- Health care workforce
- Cost transparency





Hospital Measure Reporters – Part 3, Cal Hospital Compare

- Neutral, not-for-profit corporation governed by a multi-stakeholder board of directors
 - One-stop shop for hospital reports
 - Sophisticated 5 level scoring system
 - Data updated quarterly, semi annual, or annual depending on source

Data Sources	 Hospital-reported Medicare FFS claims Surveys (e.g., HCAHPS)
Inputs	 Centers for Medicare and Medicaid Services California Department of Public Health California Maternal Quality Care Collaborative Department of Health Care Access and Information
	Patient experience
Focus Areas	 Patient safety and hospital-acquired infections Mother and baby Hip and knee Cancer surgery Emergency department care Heart and lung conditions
	• Stroke
	 Surgery and other condition



WHY YOU CAN TRUST OUR RATINGS

At Cal Hospital Compare, we start with data from multiple sources and engage health care experts to ensure our ratings are more meaningful for you.



of public data



In-depth analysis, measurement & scoring Accurate, reliable & relevant ratings

Cal Hospital Compare

Some Hospitals Are Better Than Others

Cal Hospital Compare rates hospitals in California on clinical quality, patient experience, and patient safety. See how the hospitals near you rate!



Hospital Quality Varies Widely



Cal Hospital Compare helps you find quality ratings for hospitals near you. The site is not affiliated with any health facility or agency, and it's free to use!

Why Hospital Ratings Matter



Our ratings provide you with a clear view of how hospitals are performing and who's doing the best job. Learn how you and your family can get the care you deserve.

Featured Findings from Our Data



The experiences of mothers in California hospitals - small or large, urban or rural - can vary dramatically. See how two women had very different experiences.

About Us >>

Hospitals >>

Read Article >>



Overview	Palomar Medic	al Center - Poway-	SAVE & COMPARE HOSPITAL
Patient Experience	Pomerado Hos 15615 Pomerado Rd. Poway, CA 92064 (858) 613-4000	pital	
Mother & Baby	See ratings on health care quality in need and deserve.	hospitals, why quality matters to you, and he	ow you can help get the care you
Hip & Knee	Read More V Goodwill Ketall Store and Donation Cen	Discount Price Policy	Tools & Resources:
Patient Safety	ilomar Medical	Visit Website	Hospitals About the Ratings <u>all</u> & Data Sources: Hospitals
Healthcare Acquired Infections	2		Why Quality Matters
(HAIs)	Google Map Data Terms of Use		 Choosing a Hospital
Cancer Surgery	Ø GET DIRECTIONS		Your Hospital Stay

Mother and Baby 📀

	Current	State Average 🗸
Cesarean Birth Rate (NTSV)	26.7% (lower is better)	23.4% (lower is better)
Breastfeeding Rate (CDPH)	ABOVE AVERAGE 82.8%	69.3%
Episiotomy Rate	0.4% (lower is better)	3.7% (lower is better)
VBAC Routinely Available	Yes	NA
VBAC Rate	AVERAGE 17.1%	16.2%
Deliveries by Certified Nurse Midwives	0%	13%

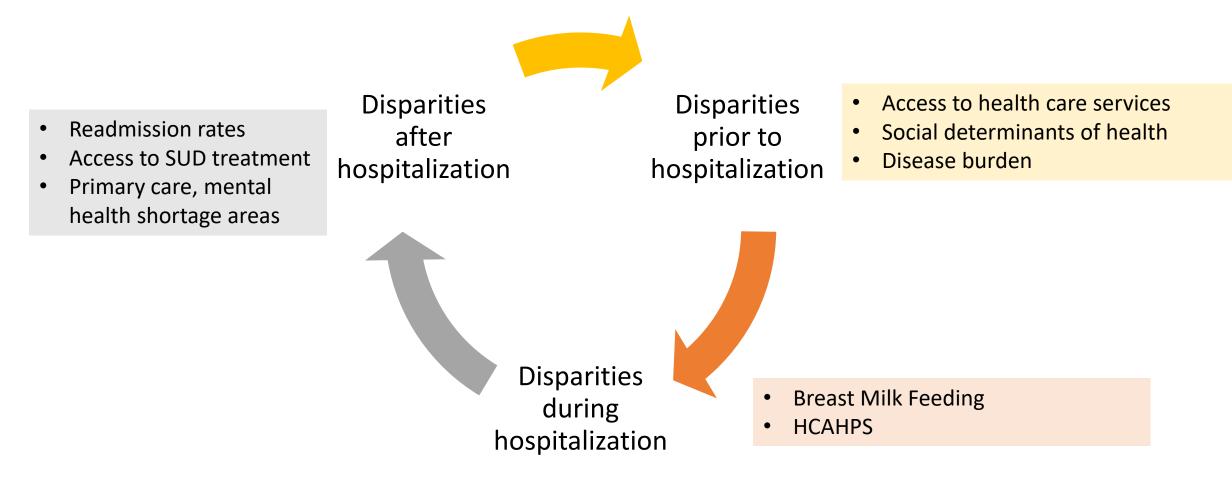


- Simply publicly reporting data leads to modest, slow improvement over time
- Financial incentives or mandates have limited impact
- Recognition programs generate some action
- "Shoppable" conditions are more amenable to action
- Rapid and meaningful improvement requires multi-faceted, multi-stakeholder programs (e.g., low-risk C-section rates)
- Coordinating stakeholders around targeted, meaningful, achievable goals starting to gain traction





Where Do Disparities Currently Exist?





Aligning with Federal Health Equity Priorities

Updates on the FY 2022 IPPS Rule

Aligning with Federal Health Equity Priorities FY2023 IPPS Proposed Rule

Measure name	Measure details	Reporting timeline
Hospital Commitment to Equity	Assesses a hospital's commitment to establishing a culture of equity and delivering more equitable health care by capturing concrete activities across five domains: strategic planning, data collection, data analysis, quality improvement, and leadership engagement	CY 2023 reporting FY 2025 payment determination
Screening for Social Drivers of Health	Capture screening and identification of patient-level, health-related social needs – such as food insecurity, housing instability, transportation needs, utility difficulties and interpersonal safety.	CY 2023 voluntary reporting CY 2024 mandatory reporting FY 2026 payment determination
Screen Positive Rate for Social Drivers of Health	Percent of patients who screen positive for at least one social driver of health	CY 2023 voluntary reporting CY 2024 mandatory reporting FY 2026 payment determination
Global Malnutrition Composite Score eCQM	Average of performance scores for 4 components eCQMs – malnutrition screening, nutrition assessment, appropriate malnutrition diagnosis documentation, nutrition care plan documentation in the medical record	CY 2024 reporting period FY 2026 payment determination



Other Topics Under Exploration by CMS FY2023 IPPS Proposed Rule, continued

- Establishment of a publicly-reported hospital designation on maternity care
- Seeking input on principles for measuring health care quality disparities across CMS quality programs (e.g., Hospital Readmissions Reduction Program, Hospital-Acquired Condition Reduction Program)
- Seeking input on social determinants of health related to homelessness
- Soliciting public comment on social determinants of health diagnosis codes (z-codes)

