# Session #4 "How to Succeed as an IOR"

July 1, 2020

**MONICA COLOSI** 





## Agenda

- Sample IOR Exam questions
  - How to research the code? (Hint: table of contents)
  - How to read the plans?
- How to be a strong IOR
  - Know the code
  - Read Approved construction drawings and specifications
  - Communicate with hospital owner
  - Encourage pre-construction meetings
    - Identify IOR responsibilities during pre-construction
  - Construction & Inspection Schedules





## Agenda

- How to be a strong IOR-Cont.
  - Know your inspection schedule
    - Level of commitment per job i.e. construction with differing times (morning concrete pour)
  - Non-material changes vs. material changes
  - How to review amended construction documents
- IORs and nonperformance
  - OSHPD field monitoring
  - IOR suspension or revocation (CAC 7-214)





## **Sample Questions**





## Sample Questions How to research the code? (Hint: table of contents)





### Sample Questions

• Sample #1-CAC Question

In accordance with Section 7-151(f), or when required by the Office, who shall submit to the Office a verified compliance report, with their signature and based on their own personal knowledge:

- a) the architect(s)
- b) engineers(s)
- c) inspector(s) of record (IORs)
- d) approved agency
- e) special inspector(s)
- f) contractor or owner/builder
- g) all the above
- How to look for the response?







Sample #1-CAC

### Where VCR reference code is?

### CAC code has a TABLE OF CONTENTS

- CHAPTER 1 ADMINISTRATIVE REGULATIONS OF THE CALIFORNIA BUILDING STANDARDS COMMISSION .....1
- CHAPTER 2 ADMINISTRATIVE REGULATIONS FOR THE DEPARTMENT OF HOUSING AND COMMUNITY DEVELOPMENT (HCD).....21
- CHAPTER 3 ADMINISTRATIVE REGULATIONS FOR THE OFFICE OF THE STATE FIRE MARSHAL (SFM) [RESERVED] ......23
- CHAPTER 4 ADMINISTRATIVE REGULATIONS FOR THE DIVISION OF THE STATE ARCHITECT-STRUCTURAL SAFETY (DSA-SS) ..... 25
- CHAPTER 5 ACCESS TO PUBLIC BUILDINGS BY PERSONS

CHAPTER 6 SEISMIC EVALUATION PROCEDURES FOR HOSPITAL 

CHAPTER 7 SAFETY STANDARDS FOR HEALTH FACILITIES ..... 149

- CHAPTER 8 ADMINISTRATIVE REGULATIONS FOR THE CALIFORNIA DEPARTMENT OF PUBLIC HEALTH (CDPH) .....189
- **CHAPTER 9 ADMINISTRATIVE REGULATIONS** FOR THE OCCUPATIONAL SAFETY AND HEALTH STANDARDS BOARD (OSHA) [RESERVED] . . . . 195
- CHAPTER 10 ADMINISTRATIVE REGULATIONS FOR THE CALIFORNIA ENERGY COMMISSION (CEC) ..... 197

- CHAPTER 11 ADMINISTRATIVE REGULATIONS FOR THE DEPARTMENT OF FOOD AND AGRICULTURE (AGR) [RESERVED] ..... 225
- CHAPTER 12 ADMINISTRATIVE REGULATIONS FOR THE DEPARTMENT OF YOUTH AUTHORITY (YA) [RESERVED] ..... 227
- CHAPTER 13 ADMINISTRATIVE REGULATIONS FOR THE BOARD OF STATE AND COMMUNITY CORRECTIONS (BSCC) ..... 229
- CHAPTER 14 ADMINISTRATIVE REGULATIONS FOR THE DEPARTMENT OF EDUCATION (DOE)
- CHAPTER 15.1 ADMINISTRATIVE **REGULATIONS FOR THE** DEPARTMENT OF CONSUMER AFFAIRS (CA) BOARD OF ACCOUNTANCY
- CHAPTER 15.2 ACUPUNCTURE EXAMINING COMMITTEE [RESERVED] . . . . 251
- CHAPTER 15.3 DIVISION OF ALLIED HEALTH PROFESSIONS [RESERVED] .... 251

CHAPTER 15.4 BOARD OF ARCHITECTURAL EXAMINERS [RESERVED].....251

- CHAPTER 15.5 ATHLETIC COMMISSION
- CHAPTER 15.6 AUCTIONEER COMMISSION

- CHAPTER 15.7 BUREAU OF AUTOMOTIVE REPAIR [RESERVED] ......252
- CHAPTER 15.8 BOARD OF BARBER EXAMINERS [RESERVED].....252

CHAPTER 15.9 BOARD OF BEHAVIORAL SCIENCE EXAMINERS 

- CHAPTER 15.10 CEMETERY BOARD [RESERVED] ..... 252
- CHAPTER 15.11 BUREAU OF COLLECTION AND INVESTIGATIVE SERVICES [RESERVED]......252
- CHAPTER 15.12 CONTRACTORS' STATE LICENSE BOARD [RESERVED] ..... 252
- CHAPTER 15.13 BOARD OF COSMETOLOGY
- CHAPTER 15.14 BOARD OF DENTAL EXAMINERS [RESERVED] ..... 253
- **CHAPTER 15.15 BUREAU OF ELECTRONIC** AND APPLIANCE REPAIR [RESERVED] ..... 253
- **CHAPTER 15.16 BOARD OF FUNERAL** DIRECTORS AND EMBALMERS [RESERVED] ..... 253
  - FOR GEOLOGISTS AND GEOPHYSICISTS

CHAPTER 15.23 BOARD OF NURSING HOME ADMINISTRATORS [RESERVED] ..... 254

CHAPTER 15.22 BOARD OF MEDICAL OUALITY

CHAPTER 15.18 BOARD OF GUIDE DOGS FOR

CHAPTER 15.19 HEARING AID DISPENSERS

CHAPTER 15.20 BUREAU OF HOME

CHAPTER 15.21 BOARD OF LANDSCAPE

THE BLIND [RESERVED] ..... 253

[RESERVED] ..... 254

FURNISHINGS [RESERVED] ... 254

ARCHITECTS [RESERVED] .... 254

ASSURANCE [RESERVED] ..... 254

EXAMINING COMMITTEE

- CHAPTER 15.24 BOARD OF OPTOMETRY
- CHAPTER 15.25 BUREAU OF PERSONNEL SERVICES [RESERVED] ..... 255
- CHAPTER 15.26 BOARD OF PHARMACY [RESERVED] ..... 255
- CHAPTER 15.27 PHYSICAL THERAPY EXAMINING COMMITTEE [RESERVED] ..... 255
- CHAPTER 15.28 PHYSICIAN'S ASSISTANT EXAMINING COMMITTEE [RESERVED] ..... 255
- CHAPTER 15.29 BOARD OF PODIATRIC MEDICINE [RESERVED] ..... 255
- CHAPTER 15.30 BOARD OF POLYGRAPH EXAMINERS [RESERVED] ..... 255

- CHAPTER 15.31 BOARD OF PROFESSIONAL ENGINEERS [RESERVED] . . . . . 256
- CHAPTER 15.32 PSYCHOLOGY EXAMINING COMMITTEE [RESERVED].....256
- CHAPTER 15.33 BOARD OF REGISTERED NURSES [RESERVED]......256
- CHAPTER 15.34 RESPIRATORY CARE EXAMINING COMMITTEE [RESERVED] ..... 256
- CHAPTER 15.35 BOARD OF CERTIFIED SHORTHAND REPORTERS
- CHAPTER 15.36 SPEECH PATHOLOGY AND AUDIOLOGY EXAMINING COMMITTEE [RESERVED]....256
- CHAPTER 15.37 STRUCTURAL PEST CONTROL BOARD [RESERVED] ..... 257
- CHAPTER 15.38 TAX PREPARERS PROGRAM [RESERVED] ..... 257
- CHAPTER 15.39 BOARD OF EXAMINERS IN VETERINARY MEDICINE [RESERVED] ..... 257
- CHAPTER 15.40 BOARD OF VOCATIONAL NURSE AND PSYCHIATRIC TECHNICIAN EXAMINERS [RESERVED] ..... 257

Office of Statewide Health

Planning and Development



- CHAPTER 15.17 BOARD OF REGISTRATION

## CHAPTER 7 SAFETY STANDARDS FOR HEALTH FACILITIES

### • Where in this chapter there is information about VCR?

#### CHAPTER 7 SAFETY STANDARDS FOR HEALTH FACILITIES ...... 149

#### Article

1	General
2	Definitions
3	Approval of Construction Documents 153
4	Construction
5	Appeals to the Hospital Building Safety Board 172
5.5	Appeals to a Hearing Officer
6	Contracts
7	Testing and Inspection
8	California Building Standards
19	Certification and Approval of Hospital Inspectors
20	Repair of Damage after an Emergency182
21	Plan Review, Building Inspection and Certification of Surgical Clinics, Chronic Dialysis Clinics and Outpatient Services Clinics183





### Once in the Chapter 7, Article 4, read and find

#### SAFETY STANDARDS FOR HEALTH FACILITIES

concrete

C. At least 48 hours in advance of the first placing of 7-147. Observation by the Office

D. When work has been suspended for a period of more than two weeks.

6. The IOR(s) of record shall maintain field records of construction progress for each day or uny portion of a day that they are present at the project sile location. The field record shall state the time of arrival, time of departure, a summary of work in progress and noted deficiencies in the construction or deviations from the approved construction documents. This field record shall document the date, time and method of correction for any noted deficiencies or deviations. In addition, this record shall contain the following as applicable:

A. The time and date of placing concrete; time and date of removal of forms and shoring in each portion of the structure; location of defective concrete; and time, date and method of correction of defects.

B. Identification marks of welders, lists of defective welds, and manner of correction of defects and other related events.

C. A list of test reports of all nonconforming materials or defective workmanship and shall indicate the corrective actions taken.

D. When driven piles are used for foundations, the location, length and penetration under the last ten blows for each pile. It shall also include a description of the characteristics of the pile driving equipment.

E. The log of changes to the work prepared by the architect or engineer in responsible charge required by Section 7-153(e).

7. All field records of construction progress shall be retained on the job until the completion of the work and shall, upon request, be made available to the Office, the architect or engineer in responsible charge and the owner. Upon completion of the project, these original field records shall be submitted to the hospital governing board or authority.

(b) The IOR shall notify the contractor, in writing, of any deviations from the approved construction documents or new construction not in compliance with the *Callfornia Building Standards Code*, which have not been immediately corrected by the contractor. Copies of such notice shall be forwarded immediately to the architect or engineer in responsible charge, owner and to the Office.

Authority: Health and Safety Code Sections 18929 and 129675–130070. Reference: Health and Safety Code Section 129850. HISTORY:

 (OSHPD 293) Regular order by the Office of Statewide Health Planning and Development to amend Section 7-143. Filed with the secretary of state on August 14, 1996, becomes effective September 13, 1996, Approved by the California Building Standards Commission on March 19, 1996. (a) During the construction, of any health facility, the

Office shall make such observation as in its judgment is necessary or proper for the enforcement of these regulations and all applicable parts of the *California Building Standards Code*.

Whenever the Office finds a violation of these regulations and/or applicable parts of the *California Building Standards Code* that requires correction, the citation of the violation shall be issued to the hospital governing board or authority in writing and shall include a proper reference to the regulation or statute being violated.

Authority: Health and Safety Code Sections 127015, 129825 and 129850. Reference: Health and Safety Code Sections 129675–129998. HISTORY:

 (OSHPD 2095) Regular order by the Office of Stateswide Health Planning and Development to anneal Soction 7-147. Field with the secretary of state on August 14, 1996, becomes effective September 13, 1996, Approved by the California Bohding Standards Commission on March 19, 1996.

7-149. Tests.

(a) Pursuant to Section 7-141, the architect or engineer in responsible charge shall establish and administer the testing program. Where job conditions warrant, the architect and/or engineer may waive certain specified tests contingent upon the approval of the Office. The Office shall be notified as to the disposition of materials noted on laboratory reports. One copy of all test reports shall be forwarded to the inspector of record, owner and the architect or engineer in responsible charge by the testing agency. The reports shall state definitely whether the material tested complies with the approved construction documents.

(h) The governing board or authority of a health facility shall select an approved agency to conduct the texts. The selected approved agency shall be acceptable to the architect or engineer in responsible charge. The governing board or authority shall pay for all tests.

Authority: Health and Safety Code Sections 127015 and 129850. Reference: Health and Safety Code Sections 129675-129998. HISTORY:

 (OSHPD 205) Regular order by the Office of Statewide Health Planning and Development to ansend Section 7-149. Filed with the secretary of state on August 14, 1996, becomes effective September 13, 1996. Approved by the California Building Standards Commission

#### 7-151. Verified compliance reports.

(a) In accordance with Section 7-151(f), or when required by the Office, the architect(s), engineers(s), inspector(s) or record (IORs), approved agency, special inspector(s) and contractor or owner/builder shall each submit to the Office a verified compliance report, with their signature and based on their own personal knowledge, as defined by this section. The report shall:

 Verify that the work during the period, or a portion of the work, covered by the report has been performed and



### The question is:

In accordance with Section 7-151(f), or when required by the Office, who shall submit to the Office a verified compliance report, with their signature and based on their own personal knowledge:

#### 7-151. Verified compliance reports.

(a) In accordance with Section 7-151(f), or when required by the Office, the architect(s), engineers(s), inspector(s) of record (IORs), approved agency, special inspector(s) and contractor or owner/builder shall each submit to the Office a verified compliance report, with their signature and based on their own personal knowledge, as defined by this section. The report shall:

### Response:

- a) the architect(s)
- b) engineers(s)
- c) inspector(s) of record (IORs)

d) approved agency

- e) special inspector(s)
  - ) contractor or owner/builder

g) all the above





## Sample Questions

• Sample #2-CBC Architecture Question

In Hospitals, which one of the following is <u>not</u> required to be included within a dressing room for a nuclear medicine space?

- a) nurse call station
- b) seat or bench
- c) mirror
- d) provisions for hanging clothes
- How to look for the response?







### • Sample #2- The question indicates nuclear medicine space

AT THE CHAPTER 1224

INDEX

#### HOSPITALS – SUPPORT SERVICES

Administrative space	1224.21
Central sterile supply	1224.22
Employee dressing rooms and lockers	1224.25
Housekeeping rooms	1224.26
Laundry	1224.27
Morgue and autopsy facilities	1224.24
Storage	1224.23
HOSPITALS - SUPPLEMENTAL SERVICES	
Emergency service	1224.33
Intensive care units.	1224.29
Intermediate-care service space	1224.38
Nuclear medicine	1224.34
Obstetrical facilities (perinatal unit space)	1224.32
Outpatient service space	1224.39
Pediatric and adolescent unit	1224.30
Psychiatric nursing unit	1224.31
Rehabilitation therapy department	1224.35
Renal dialysis service space	
(acute and chronic)	1224.36
Respiratory therapy service space	1224.37
Skilled nursing service space	1224.40
Social service space	1224.41
Supplemental surgery services	1224.28
HOTEL (or MOTEL) (definition)	202
HURRICANE-PRONE REGIONS	
(see WIND LOADS)	
HURRICANE SHELTER (see STORM SHELT	
HURRICANE SHUTTERS	
HYDROGEN FUEL GAS ROOMS 421, 1	
HYPERBARIC FACILITIES.	425

1224.33.4.5 On-call room(s). Provisions shall be made to accommodate on-call sleeping room(s) for physicians and/or medical staff within the Emergency Department.

1224.33.4.6 Police and press room. Provisions shall be made to accommodate police briefing/debriefing and press releases. This may be located outside the Emergency Department.

#### 1224.33.5 Other space considerations.

1224.33.5.1 Observation units. Observation rooms for the monitoring of patients up to 24 hours may be provided as a distinct unit within, the emergency department. If provided the unit shall have the following:

- Handwashing stations shall be provided in each patient room and for each four treatment stations, and for each major fraction thereof. These shall be uniformly distributed to provide equal access from each patient station. Handwashing stations shall be directly accessible to nurse stations and patient care areas.
- Each patient station shall have a minimum of 120 square feet (11.15 m<sup>2</sup>) of clear floor area including space at each bedside for visitors and provision for visual privacy from casual observation by other patients and visitors.
- One toilet room shall be provided for each six treatment stations and for each major fraction thereof.
- An administrative center/nurse station, in compliance with Section 1224.4.4.2, positioned to allow staff to observe each patient care station or room.
- 5. A nourishment area in compliance with Section 1224.4.4.5.

#### 1224.34 NUCLEAR MEDICINE

**1224.34.1 General.** If nuclear medicine is provided, the following shall be provided:

1224.34.1.1 Radiation protection. A certified physicist shall specify the type, location and amount of radiation protection to be installed in accordance with flual approved department layout and equipment selection. Radiation protection requirements shall be incorporated into the construction documents and comply with Chapter 31C and the requirements of California Radiation Control Regulations, California Code of Regulations, Title 17, Division 1, Chapter 5, and Subchapter 4.

**1224.34.1.2 Nuclear medicine room.** Shall be sized to accommodate the equipment and a gurney.

When provided, the following facilities shall meet the requirements below:

1224.34.1.2.1 Scintigraphy (Gamma Camera) Facilities. Shall include the following:

INTERIOR ENVIRONMENT

- Scanner room. The scanner room shall provide a minimum clearance of 4 feet (1218 mm).at each side and the foot of the table.
- Handwashing stations shall be provided throughout the gamma camera suite at locations of patient contact and at locations where radiopharmaceutical materials are handled, prepared, or disposed of.

#### 1224.34.1.2.2 Positron Emission Tomography (PET). Shall include the following:

- Scanner room shall provide a minimum clearance of 4 feet (1218 mm) at each side and the foot of the table. Additional space shall be provided when PET is combined with CT, and include compliance with Section 1224.18.3 and shielding requirements in Section 1224.34.1.1.
- Cyclotron room, Where radiopharmaceuticals are prepared on-site, a cyclotron shall be provided. Cyclotron facilities shall be located in access-restricted areas. Shielding requirements for cyclotron facilities shall comply with Section 1224.34.1.1.
- 3. Control room. A control room shall be provided with a full direct view of the patient in the PET scanner.
- Patient uptake/cool-down room. A shielded room with access to a dedicated patient toilet, to accommodate radioactive waste, and lavatory shall be provided.
- Handwashing stations shall be provided throughout the PET suite at locations of patient contact and at locations where radiopharmaceutical materials are handled, prepared, or disposed of.
- Pre-procedure patient care and recovery area shall be provided to accommodate at least two stretchers. This area shall comply with Section 1224.34.2.6.
- Computer equipment room shall be provided in support of the equipment provided.
- Contaminated (hot) soiled holding shall be provided and operationally integrated to minimize incidental exposure to ionizing radiation.

1224.34.1.2.3 Single-Photon Emission Computed Tomography (SPECT) Facilities. When provided shall include the following:

 Scanner room. Scanner room shall provide a minimum clearance of 4 feet (1218 mm) at each side and the foot of the table.

### In Hospitals, which one of the following is <u>not</u> required to be included within a dressing room for a nuclear medicine space?

**1224.34.2.7 Patient dressing rooms.** Patient dressing rooms shall be immediately accessible to the waiting area and procedure rooms. Each dressing room shall include a seat or bench, a mirror, and provisions for hanging patients' clothing and for securing valuables.

Response:

b)

- a) nurse call station
  - seat or bench
- c) mirror
- d) provisions for hanging clothes





mit entry of gurneys, beds, and able to accommodate imaging equipment, electronic consoles, and if present, computer terminals. 1224.34.12 Cleanup. Provisions for cleanup shall be located within the service space and be readily accessible. They shall include a service sink or floor recepta-

cle as well as storage space for equipment and supplies. 1224.34.2.3 Consultation. A consultation area may be

2. Control room. A control room shall be pro-

3. Computer equipment room shall be provided

4. Handwashing stations shall be provided throughout the SPECT suite at locations of

patient contact and at locations where radio-

pharmaceutical materials are handled, pre-

in support of the equipment provided.

1224.34.1.3 Radiopharmacy. If radiopharmaceutical

preparation is performed, an area adequate to house a

radiopharmacy shall be provided with appropriate

shielding. This area shall include adequate space for

storage of radionuclides, chemicals for preparation,

dose calibrators, and record keeping. If preprepared

materials are used, storage and calculation area may

be considerably smaller than that for on-site prepara-

tion. Space shall provide adequately for dose calibra-

tion, quality assurance, and record keeping. The area

may still require shielding from other portions of the

1224.34.2 Support areas for nuclear medicine services.

Nuclear medicine area when operated separately from the

1224.34.2.1 Entrance. Space shall be adequate to per-

imaging department shall provide the following:

the SPECT scanner.

pared, or disposed.

vided with a full direct view of the patient in

INTERIOR ENVIRONMENT

facilities.

provided. 1224.34.2.4 Waiting. Waiting areas shall be provided out of traffic, under staff control. If the department is routinely used for outpatients and inpatients at the same time, separate waiting areas shall be provided with screening or visual privacy between the waiting areas

1224.34.2.5 Dose administration area. Provide a dose administration area that is immediately accessible to the preparation area. Since as much as several hours may elapse for the dose to take effect, the area shall provide for visual privacy from other areas.

1224.34.2.6 Pre-procedure/holding area. A pre-procedure/holding area for patients on gurneys or beds shall be provided out of traffic and under control of staff and may be combined with the dose administration area with visual metvaor herveen the areas

1224.34.2.7 Patient dressing rooms. Patient dressing rooms shall be immediately accessible to the waiting area and procedure rooms. Each dressing room shall include a seat or bench, a mirror, and provisions for hanging patients' clothing and for securing valuables.

## Sample Questions

 Sample #3-CMC Mechanical Question
 In Fuel Gas Piping, per Pressure Testing and Inspection, <u>The minimum test</u> pressure and test duration for a hospital with fuel gas piping at house pressure shall be not less than:

- a) 3 psi for 30 minutes
- b) 5 psi for 15 minutes
- c) 10 psi for 15 minutes
- d) 5 psi for 30 minutes

• How to look for the response?







### Sample #3- in CMC where is Fuel Gas Piping?

1310.2 Table 13

1310.3

1310.4

1310.5

1310.6

1310.7

1310.8

1310.9

1310.10

1310 11

1310.12

1310.13

1310.14

1311.0

1311.1

1311.2

1311.3

1311.4

1311.5

1311.6

1312.0

1312.1

1312.2 1312.3 1312.4

1312.5

1312.6

1312.7 1312.8 1312.9

1312.10

1312.11

1313.0

1313.1

1313.2

Important Notice: This document has been purchased by Richard Tannahill on 2019-09-30. This document is the copyright property of the International Association of Plumbing and Mechanical Officials (IAPMO), Copyright © 2019 IAPMO, and may not be used for any other purpose or distributed to any other persons or parties.

#### FORMAT OF THE UNIFORM MECHANICAL CODE

The format of the *Uniform Mechanical Code* (UMC) arranges each chapter in accordance with a specific subject matter. However, Chapter 3 is dedicated to general requirements that are applicable to every chapter. The subject matters are divided as follows:

CHAPTERS	SUBJECTS	
1	Administration	
2	Definitions	
3	General Regulations	
4	Ventilation Air	
5	Exhaust Systems	
6	Duct Systems	
7	Combustion Air	
8	Chimneys and Vents	
9	Installation of Specific Appliances	
10	Boilers and Pressure Vessels	
11	Refrigeration	
12	Hydronics	
13	Fuel Gas Piping	
14	Process Piping	
15	Solar Energy Systems	
16	Stationary Power Plants	
17	Referenced Standards	
Appendix A	Residential Plan Examiner Review Form for HVAC System Design	
Appendix B	Procedures to be Followed to Place Gas Equipment in Operation	
Appendix C	Installation and Testing of Oil (Liquid) Fuel-Fired Equipment	
Appendix D Fuel Supply: Manufactured/Mobile Home Parks and Recreational Veh Parks		
Appendix E	Sustainable Practices	
Appendix F Sizing of Venting Systems and Outdo Combustion and Ventilation Opening Design		
Appendix G	Example Calculation of Outdoor Air Rate	

Important Notice: This document has been purchased by Richard Tannahill on 2019-09-30. This document is the copyright property of the International Association of Plumbing and Mechanical Officials (IAPMO), Copyright © 2019 IAPMO, and may not be used for any other purpose or distributed to any other persons or parties.

	Installation of Piping 259	1313.3	Test Pressure
310.2.4.1	Support of Piping	1313.4	Detection of Leaks and
	Concealed Piping in Buildings 260		Defects
	Piping in Vertical Chases 261	1313.5	Piping System Leak Test 267
	Maximum Design Operating	1313.6	Purging Requirements 267
	Pressure	Table 1313.6.1	Size and Length of Piping 267
	Appliance Overpressure Protection	1314.0	Required Gas Supply 268
	Gas Pipe Turns	1314.1	General
	Drips and Sediment Traps 262	1314.2	Volume
	Outlets	1314.3	Gas Appliances
	Branch Pipe Connection	1314.4	Size of Piping Outlets 268
	Manual Gas Shutoff Valves 262	1315.0	Required Gas Piping Size 268
	Prohibited Devices	1315.1	Pipe Sizing Methods
	Systems Containing Gas-Air Mixtures Outside the Flammable	1315.2	Tables for Sizing Gas Piping Systems
	Range	1315.3	Sizing Equations
	Systems Containing Flammable Gas-Air Mixtures	Table 1315.3	Cr and Y for Natural Gas and Undiluted Propane at Standard
	Electrical Bonding and		Conditions
	Grounding	1315.4	Sizing of Piping Sections 269
	Pipe and Tubing other	1315.5	Engineering Methods 269
	than CSST 264	1315.6	Variable Gas Pressures
	Bonding of CSST Gas Piping 264	Table 1315.2(1)	Schedule 40 Metallic Pipe 271
	Grounding Conductor of Electrode	Table 1315.2(2)	Schedule 40 Metallic Pipe 272
	Lightning Protection System	Table 1315.2(3)	Schedule 40 Metallic Pipe 273
	Electrical Circuits	Table 1315.2(4)	Schedule 40 Metallic Pipe 274
	Electrical Connections	Table 1315.2(5)	Schedule 40 Metallic Pipe 275
	Appliance Connections to	Table 1315.2(6)	Schedule 40 Metallic Pipe 276
	Building Piping	Table 1315.2(7)	Semi-Rigid Copper Tubing 277
	Connecting Appliances and	Table 1315.2(8)	Semi-Rigid Copper Tubing 278
	Equipment	Table 1315.2(9)	Semi-Rigid Copper Tubing 279
	Suspended Low-Intensity	Table 1315.2(10)	Semi-Rigid Copper Tubing 280
	Infrared Tube Heaters	Table 1315.2(11)	
	Use of Gas Hose Connectors 265	Table 1315.2(12)	° 11 °
	Injection (Bunsen) Burners 265 Connection of Portable and		Semi-Rigid Copper Tubing 283
	Mobile Industrial Appliances 265	Table 1315.2(14)	
	Appliance Shutoff Valves and Connections		Tubing (CSST)
	Quick-Disconnect Devices 265	Table 1315.2(15)	Corrugated Stainless Steel
	Gas Convenience Outlets	Table 1015 0(10)	Tubing (CSST)
	Sediment Trap	Table 1315.2(16)	Corrugated Stainless Steel Tubing (CSST)
	Installation of Piping	Table 1315.2(17)	Corrugated Stainless Steel
	Liquefied Petroleum Gas Facilities and Piping		Tubing (CSST)
	Pressure Testing		Tubing (CSST) 288
	and Inspection		Polyethylene Plastic Pipe 289
	Piping Installations		Polyethylene Plastic Pipe 290
	Test Preparation	Table 1315.2(21)	Polyethylene Plastic Pipe 291

xxxix

**1313.3 Test Pressure.** This inspection shall include an air,  $\langle \mathbf{CO}_2, \mathbf{or} | \mathbf{n}$  introgen pressure test, at which time the gas piping shall stand a pressure of not less than 10 psi (69 kPa) gauge

pressure. Test pressures shall be held for a length of time satisfactory to the Authority Having Jurisdiction but in no case less than 15 minutes with no perceptible drop in pressure. For welded piping, and for piping carrying gas at pressures in excess of 14 inches water column (3.5 kPa) pressure, the test pressure shall be not less than 60 psi (414 kPa) and shall be continued for a length of time satisfactory to the Authority Having Jurisdiction, but in no case for less than 30 minutes. For CSST carrying gas at pressures in excess of 14 inches water column (3.5 kPa) pressure, the test pressure shall be 30 psi (207 kPa) for 30 minutes. These tests shall be made using air,  $CO_2$ , or nitrogen pressure and shall be made in the presence of the Authority Having Jurisdiction. Necessary apparatus for conducting tests shall be furnished by the permit holder. Test gauges used in conducting test shall be in accordance with Section 1303.3.3.1 through Section 1303.3.3.4.

Response:
a) 3 psi for 30 minutes
b) 5 psi for 15 minutes
c) 10 psi for 15 minutes
d) 5 psi for 30 minutes

2019 CALIFORNIA MECHANICAL CODE





## Sample Questions

• Sample #4-CEC Electrical Question

In ELEVATORS, DUMBWAITERS, ESCALATORS, MOVING WALKS, PLATFORM & STAIRWAY CHAIRLIFTS, A sump pump located in an elevator hoistway shall be permitted to be cord connected. The cord shall be a hard usage oil-resistant type of a length not to exceed \_\_\_\_\_ and shall be protected from physical damage.

- a) 3 ft
- b) 6 ft
- c) 8 ft
- d) 10 ft
- How to look for the response?







### Sample #4- in CEC where is ELEVATORS, DUMBWAITERS, ESCALATORS, MOVING WALKS, PLATFORM & STAIRWAY CHAIRLIFTS?

#### 

70-xviii

ARTICL	E	
550	Mobile Homes, Manufactured Homes,	
	and Mobile Home Parks	70-530
Part I	General	70-530
Part II	Mobile and Manufactured Homes	70-531
Part III	Services and Feeders	70-537
551	Recreational Vehicles and Recreational	
	Vehicle Parks	70-539
Part I	General	70-539
Part II	Combination Electrical Systems	70-540
Part III	Other Power Sources	70-540
Part IV	Nominal 120-Volt or 120/240-Volt	-
Dat	Systems.	70-541
Part V Part VI	Factory Tests Recreational Vehicle Parks	70-548 70-548
552	Park Trailers	70-548
Part I	General	70-551
Part II	Low-Voltage Systems	70-551
Part III	Combination Electrical Systems	70-552
Part IV	Nominal 120-Volt or 120/240-Volt	10-332
Tarry	Systems	70-553
Part V	Factory Tests.	70-560
553	Floating Buildings	70-560
Part I	General	70-560
Part II	Services and Feeders	70-561
Part III	Grounding	70-561
555	Marinas, Boatyards, and Commercial	
	and Noncommercial Docking Facilities	70-561
	and Noncommercial Docking Lacintics.	70-201
590	Temporary Installations	70-564
590	Temporary Installations	
	Temporary Installations	70-564
600	Temporary Installations Chapter 6 Special Equipment Electric Signs and Outline Lighting	70-564 70-577
600 Part I	Temporary Installations Chapter 6 Special Equipment Electric Signs and Outline Lighting General	70-564
600	Temporary Installations Chapter 6 Special Equipment Electric Signs and Outline Lighting General Field-Installed Skeleton Tubing,	70-564 70-577
600 Part I	Temporary Installations	70-564 70-577 70-577
600 Part I Part II	Temporary Installations	70-564 70-577 70-577 70-581
600 Part I Part II 604	Temporary Installations Chapter 6 Special Equipment Electric Signs and Outline Lighting General Field-Installed Skeleton Tubing, Outline Lighting, and Secondary Wiring Manufactured Wiring Systems	70-564 70-577 70-577 70-581 70-583
600 Part I Part II 604 605	Temporary Installations	70-564 70-577 70-577 70-581 70-583 70-585
600 Part I Part II 604 605 610	Temporary Installations	70-564 70-577 70-577 70-581 70-583 70-585 70-586
600 Part I Part II 604 605 610 Part I	Temporary Installations	70-564 70-577 70-577 70-581 70-583 70-585 70-586 70-586
600 Part I Part II 604 605 610 Part I Part II	Temporary Installations	70-564 70-577 70-577 70-581 70-583 70-585 70-586 70-586 70-586
600 Part I Part II 604 605 610 Part I Part II Part III	Temporary Installations	70-564 70-577 70-577 70-581 70-583 70-586 70-586 70-586 70-586 70-587
600 Part I Part II 604 605 610 Part I Part II Part III Part IV	Temporary Installations Chapter 6 Special Equipment Electric Signs and Outline Lighting General Field-Installed Skeleton Tubing, Outline Lighting, and Secondary Wiring. Manufactured Wiring Systems Office Furnishings Cranes and Hoists. General Wiring. Contact Conductors Disconnecting Means	70-564 70-577 70-577 70-581 70-583 70-585 70-586 70-586 70-586 70-587 70-589
600 Part I Part II 604 605 610 Part I Part II Part III	Temporary Installations	70-564 70-577 70-577 70-581 70-583 70-586 70-586 70-586 70-586 70-589 70-589
600 Part I Part II 604 605 610 Part I Part II Part II Part II Part IV Part V	Temporary Installations	70-564 70-577 70-577 70-581 70-583 70-586 70-586 70-586 70-586 70-586 70-589 70-589 70-590
600 Part I Part II 604 605 610 Part I Part II Part II Part IV Part V Part VI	Temporary Installations	70-564 70-577 70-577 70-581 70-583 70-586 70-586 70-586 70-586 70-589 70-589
600 Part I Part II 604 605 610 Part I Part II Part III Part IV Part V Part V Part VII Part VII	Temporary Installations	70-564 70-577 70-577 70-581 70-583 70-586 70-586 70-586 70-586 70-586 70-589 70-589 70-590
600 Part I Part II 604 605 610 Part I Part II Part III Part IV Part V Part V Part VII Part VII	Temporary Installations	70-564 70-577 70-577 70-581 70-583 70-586 70-586 70-586 70-586 70-586 70-589 70-589 70-590
600 Part I Part II 604 605 610 Part I Part II Part II Part VI Part VI Part VI 620 Part I	Temporary Installations	70-564 70-577 70-577 70-583 70-585 70-586 70-586 70-586 70-586 70-587 70-589 70-590 70-591
600 Part I Part II 604 605 610 Part II Part II Part IV Part VI Part VI Part VI Part II Part I Part I Part I Part I Part I	Temporary Installations	70-564 70-577 70-577 70-581 70-585 70-586 70-586 70-586 70-586 70-589 70-590 70-591 70-591 70-591 70-593
600 Part I Part II 604 605 610 Part I Part II Part II Part VI Part VI 620 Part I Part I Part II Part II Part II Part I Part I Part I Part I Part I Part I Part I Part II Part I Part VI Part V Part V Part V Part V Part V Part I Part I	Temporary Installations	70-564 70-577 70-577 70-581 70-583 70-586 70-586 70-586 70-589 70-589 70-591 70-591 70-591 70-593
600 Part I Part II 604 605 610 Part I Part II Part II Part VI Part VI Part VI Part VI Part II Part III Part II Part II	Temporary Installations	70-564 70-577 70-577 70-581 70-585 70-586 70-586 70-586 70-586 70-589 70-599 70-590 70-591 70-591 70-591 70-591 70-593 70-597
600 Part I Part II 604 605 610 Part I Part II Part II Part VI Part VI 620 Part I Part I Part II Part II Part II Part I Part I Part I Part I Part I Part I Part I Part II Part I Part VI Part V Part V Part V Part V Part V Part I Part I	Temporary Installations	70-564 70-577 70-577 70-581 70-583 70-586 70-586 70-586 70-589 70-589 70-591 70-591 70-591 70-593

ARTICLE		
Part VI	Disconnecting Means and Control	70-598
Part VII	Overcurrent Protection	70-600
Part VIII	Machine Rooms, Control Rooms,	
	Machinery Spaces, and Control Spaces	70-600
Part IX	Grounding	70-600
Part X	Emergency and Standby Power	
	Systems	70-601
625	Electric Vehicle Charging System	70-601
Part I	General	70-601
Part II	Equipment Construction	70-602
Part III	Installation	70-603
Part IV	Wireless Power Transfer Equipment	70-606
626	Electrified Truck Parking Spaces	70-606
Part I	General	70-606
Part II	Electrified Truck Parking Space Electrical	
	Wiring Systems,	70-607
Part III	Electrified Truck Parking Space Supply	
	Equipment	70-608
Part IV	Transport Refrigerated Units (TRUs)	70-610
630	Electric Welders	70-611
Part I	General	70-611
Part II	Arc Welders	70-611
Part III	Resistance Welders	70-612
Part IV	Welding Cable.	70-613
640	Audio Signal Processing, Amplification,	
	and Reproduction Equipment	70-613
Part I	General	70-613
Part II	Permanent Audio System Installations	70-616
Part III	Portable and Temporary Audio System	
	Installations	70-617
645	Information Technology Equipment	70-618
646	Modular Data Centers	70-622
Part I	General	70-622
Part II	Equipment	70-625
Part III	Lighting	70-625
Part IV	Workspace.	70-626
647	Sensitive Electronic Equipment	70-626
650	Pipe Organs	70-628
660	X-Ray Equipment	70-629
Part I	General	70-629
Part II	Control	70-630
Part III	Transformers and Capacitors	70-630
Part IV	Guarding and Grounding	70-630
665	Induction and Dielectric Heating	
	Equipment.	70-630
Part I	General	70-630
Part II	Guarding, Grounding, and Labeling	70-631
668	Electrolytic Cells	70-632
669	Electroplating	70-634
	Industrial Machinery	70-635
670		
670 675	Electrically Driven or Controlled	
675	Irrigation Machines	
		70-636 70-636 70-638

ARTICLE 620- ELEVATORS, DUMBWAITERS, ESCALATORS, MOVING WALKS, PLATFORM LIFTS AND STAIRWAY CHAIRLIFTS

#### Part VII. Grounding

610.61 Grounding. All exposed non-current-carrying metal parts of cranes, monorail hoists, hoists, and accessories, including pendant controls, shall be bonded either by mechanical connections or bonding jumpers, where applicable, so that the entire crane or hoist is a ground-fault current path as required or permitted by Article 250, Parts V and VII.

Moving parts, other than removable accessories, or attachments that have metal-to-metal bearing surfaces, shall be considered to be electrically bonded to each other through bearing surfaces for grounding purposes. The trolley frame and bridge frame shall not be considered as electrically grounded through the bridge and trolley wheels and its respective tracks. A separate bonding conductor shall be provided.

#### **ARTICLE 620** Elevators, Dumbwaiters, Escalators, Moving

Walks, Platform Lifts, and Stairway Chairlifts

#### Part I. General

620.1 Scope. This article covers the installation of electrical equipment and wiring used in connection with elevators, dumbwaiters, escalators, moving walks, platform lifts, and stairway chairlifts.

Informational Note No. 1: For further information, see ASME A17.1-2013/CSA B44-13, Safety Code for Elevators and Escalators.

Informational Note No. 2: For further information, see CSA B44.1-11/ASME-A17.5-2014, Elevator and Escalator Electrical Equipment

620.2

Informational Note No. 3: The term wheelchair lift has been changed to platform lift. For further information, see ASME A18.1-2014, Safety Standard for Platform Lifts and Stairway Chairlifts

#### 620.2 Definitions.

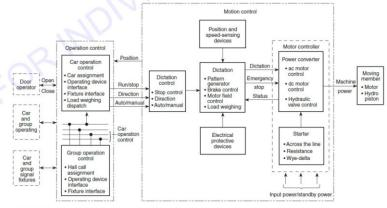
Informational Note No. 1: The motor controller, motion controller, and operation controller are located in a single enclosure or a combination of enclosures.

Informational Note No. 2: Informational Note Figure 620.2, No. 2 is for information only.

Control Room (for Elevator, Dumbwaiter). An enclosed control space outside the hoistway, intended for full bodily entry, that contains the elevator motor controller. The room could also contain electrical and/or mechanical equipment used directly in connection with the elevator or dumbwaiter but not the electric driving machine or the hydraulic machine.

Control Space (for Elevator, Dumbwaiter). A space inside or outside the hoistway, intended to be accessed with or without full bodily entry, that contains the elevator motor controller. This space could also contain electrical and/or mechanical equipment used directly in connection with the elevator or dumbwaiter but not the electrical driving machine or the hydraulic machine

to be cord connected... means look into Wiring Method Section



2019 California Electrical Code

INFORMATIONAL NOTE FIGURE 620.2, NO. 2 Control System.





#### 620.14 ARTICLE 620- ELEVATORS, DUMBWAITERS, ESCALATORS, MOVING WALKS, PLATFORM LIFTS, AND STAIRWAY CHAIRLIFTS

Informational Note: Some elevator motor currents, or those motor currents of similar function, exceed the motor nameplate value. Heating of the motor and conductors is dependent on the root-mean square (rms) current value and the length of operation time. Because this motor application is inherently intermittent duty, conductors are sized for duty cycle service as shown in Table 430.22(E).

(B) Conductors Supplying a Single Motor Controller. Conductors supplying a single motor controller shall have an ampacity not less than the motor controller nameplate current rating, plus all other connected loads. Motor controller nameplate current ratings shall be permitted to be derived based on the rms value of the motor current using an intermittent duty cycle and other control system loads, if present.

(C) Conductors Supplying a Single Power Transformer. Conductors supplying a single power transformer shall have an ampacity not less than the nameplate current rating of the power transformer plus all other connected loads.

- Informational Note No. 1: The nameplate current rating of a power transformer supplying a motor controller reflects the nameplate current rating of the motor controller at line voltage (transformer primary).
- Informational Note No. 2: See Informative Annex D. Example No. D10.

(D) Conductors Supplying More Than One Motor, Motor Controller, or Power Transformer. Conductors supplying more than one motor, motor controller, or power transformer shall have an ampacity not less than the sum of the nameplate current ratings of the equipment plus all other connected loads. The ampere ratings of motors to be used in the summation shall be determined from Table 430.22(E), 430.24, and 430.24, Exception No. 1.

Informational Note: See Informative Annex D, Example Nos. D9 and D10.

620.14 Feeder Demand Factor. Feeder conductors of less ampacity than required by 620.13 shall be permitted, subject to the requirements of Table 620.14.

#### TABLE 620.14 Feeder Demand Factors for Elevators

Number of Elevators on a Single Feeder	Demand Factor*
1	1.00
2	0.95
2 3	0.90
4	0.85
5	0.82
6	0.79
7	0.77
8	0.75
9	0.73
10 or more	0.72

\*Demand factors are based on 50 percent duty cycle (i.e., half time on and half time off)

620.15 Motor Controller Rating. The motor controller rating shall comply with 430.83. The rating shall be permitted to be less than the nominal rating of the elevator motor, when the controller inherently limits the available power to the motor and is marked as power limited.

Informational Note: For controller markings, see 430.8.

#### N 620.16 Short-Circuit Current Rating.

(A) Marking. Where an elevator control panel is installed, it shall be marked with its short-circuit current rating, based on one of the following:

(1) Short-circuit current rating of a listed assembly (2) Short-circuit current rating established utilizing an approved method

Informational Note: UL 508A-2013, Supplement SB, is an example of an approved method.

(B) Installation. The elevator control panel shall not be installed where the available short-circuit current exceeds its short-circuit current rating, as marked in accordance with 620.16(A).

#### Part III. Wiring

620.21 Wiring Methods. Conductors and optical fibers located in hoistways, in escalator and moving walk wellways, in platform lifts, stairway chairlift runways, machinery spaces, control spaces, in or on cars, in machine rooms and control rooms, not including the traveling cables connecting the car or counterweight and hoistway wiring, shall be installed in rigid metal conduit, intermediate metal conduit, electrical metallic tubing, rigid nonmetallic conduit, or wireways, or shall be Type MC, MI, or AC cable unless otherwise permitted in 620.21(A) through (C).

Exception: Cords and cables of listed cord- and plug-connected equipment shall not be required to be installed in a raceway.

#### (A) Elevators.

#### (1) Hoistways and Pits. (a) Cables used in Class 2 power-limited circuits shall be permitted, provided the cables are supported and protected from physical damage and are of a jacketed and flame-retardant type. (b) Flexible cords and cables that are components of listed equipment and used in circuits operating at 30 volts rms or less or 42 volts dc or less shall be permitted, provided the cords and cables are supported and protected from physical damage and are of a jacketed and flame-retardant type. (c) The following wiring methods shall be permitted in the hoistway in lengths not to exceed 1.8 m (6 ft):

- (1) Flexible metal conduit
- (2) Liquidtight flexible metal conduit
- (3) Liquidtight flexible nonmetallic conduit (4) Flexible cords and cables, or conductors grouped together

and taped or corded, shall be permitted to be installed

#### ARTICLE 620- ELEVATORS, DUMBWAITERS, ESCALATORS, MOVING WALKS, PLATFORM LIFTS, AND STAIRWAY CHAIRLIFTS

without a raceway. They shall be located to be protected from physical damage and shall be of a flame-retardant type and shall be part of the following:

- a. Listed equipment
- b. A driving machine, or c. A driving machine brake
- Exception 620.21(A)(1)(c)(1), (2), and (3): The conduit length shall not be required to be limited between risers and limit switches, interlocks, operating buttons, and similar devices.

(d) A sump pump or oil recovery pump located in the pit shall be permitted to be cord connected. The cord shall be a hard usage oil-resistant type, of a length not to exceed 1.8 m (6 ft), and shall be located to be protected from physical damage. (2) Cars.

(a) Flexible metal conduit, liquidtight flexible metal conduit, or liquidtight flexible nonmetallic conduit of metric designator 12 (trade size 3%), or larger, not exceeding 1.8 m (6 ft) in length, shall be permitted on cars where so located as to be free from oil and if securely fastened in place.

Exception: Liquidtight flexible nonmetallic conduit of metric designator 12 (trade size 3%), or larger, as defined by 356.2(2), shall be permitted in lengths in excess of 1.8 m (6 ft).

(b) Hard-service cords and junior hard-service cords that conform to the requirements of Article 400 (Table 400.4) shall be permitted as flexible connections between the fixed wiring on the car and devices on the car doors or gates. Hard-service cords only shall be permitted as flexible connections for the top-of-car operating device or the car-top work light. Devices or luminaires shall be grounded by means of an equipment grounding conductor run with the circuit conductors. Cables with smaller conductors and other types and thicknesses of insulation and jackets shall be permitted as flexible connections between the fixed wiring on the car and devices on the car doors or gates, if listed for this use. (c) Flexible cords and cables that are components of listed

equipment and used in circuits operating at 30 volts rms or less or 42 volts dc or less shall be permitted, provided the cords and cables are supported and protected from physical damage and are of a jacketed and flame-retardant type.

- (d) The following wiring methods shall be permitted on the car assembly in lengths not to exceed 1.8 m (6 ft):

- (4) Flexible cords and cables, or conductors grouped together and taped or corded, shall be permitted to be installed without a raceway. They shall be located to be protected from physical damage and shall be of a flame-retardant type and shall be part of the following:
- a. Listed equipment
- b. A driving machine, or
- c. A driving machine brake

ery Spaces and Control Spaces. (a) Flexible metal conduit, liquidtight flexible metal conduit, or liquidtight flexible nonmetallic conduit of metric designator 12 (trade size 3/1), or larger, not exceeding 1.8 m (6 ft) in length, shall be permitted between control panels and machine

(3) Within Machine Rooms, Control Rooms, and Machin

620.21

motors, machine brakes, motor-generator sets, disconnecting means, and pumping unit motors and valves. Exception: Liquidtight flexible nonmetallic condu tric desgnator 12 (trade size 3%) or larger, as def a in 356.2(2), shall

be permitted to be installed in leaving in excess of 1.8 m (6 ft). senerators, machine motors, or pumping (b) Where moto

unit motor and valves are located adjacent to or underneath of equipment and are provided with extra-length terminal leads not exceeding 1.8 m (6 ft) in length, such leads shall be permitted to be extended to connect directly to controller terminal studs without regard to the carrying-capacity requirements of Articles 430 and 445. Auxiliary gutters shall be permitted in machine and control rooms between controllers, starters, and similar apparatus.

(c) Flexible cords and cables that are components of listed equipment and used in circuits operating at 30 volts rms or less or 42 volts dc or less shall be permitted, provided the cords and cables are supported and protected from physical damage and are of a jacketed and flame-retardant type.

(d) On existing or listed equipment, conductors shall also be permitted to be grouped together and taped or corded without being installed in a raceway. Such cable groups shall be supported at intervals not over 900 mm (3 ft) and located so as to be protected from physical damage

(e) Flexible cords and cables in lengths not to exceed 1.8 m (6 ft) that are of a flame-retardant type and located to be protected from physical damage shall be permitted in these rooms and spaces without being installed in a raceway. They shall be part of the following:

(1) Listed equipment (2) A driving machine, or

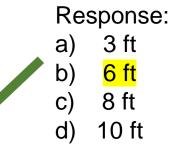
(3) A driving machine brake

(4) Counterweight. The following wiring methods shall be permitted on the counterweight assembly in lengths not to exceed 1.8 m (6 ft):

(1) Flexible metal conduit (2) Liquidtight flexible metal conduit

- (3) Liquidtight flexible nonmetallic conduit
- (4) Flexible cords and cables, or conductors grouped together and taped or corded, shall be permitted to be installed without a raceway. They shall be located to be protected from physical damage, shall be of a flame-retardant type, and shall be part of the following:
  - a. Listed equipment
- b. A driving machine, or
- c. A driving machine brake

(d) A sump pump or oil recovery pump located in the pit shall be permitted to be cord connected. The cord shall be a hard usage oil-resistant type, of a length not to exceed 1.8 m (6 ft), and shall be located to be protected from physical damage.





**Inspection Services Unit** 

- - (1) Flexible metal conduit
    - (2) Liquidtight flexible metal conduit
    - (3) Liquidtight flexible nonmetallic conduit

## Sample Questions How to read the plans





How to read the plans (applicable only for Class A and B)

Class A will have questions for:

- Architecture
- Structural
- Anchorage/Bracing
- Mechanical/Plumbing
- Electrical
- Fire and Life Safety

Class **B** will have questions for:

- Architecture
- Anchorage/Bracing
- Mechanical/Plumbing
- Electrical
- Fire and Life Safety





What is/are generally shown on the drawings (plans)?

- General: Symbol, legend, abbreviations, general notes
- Plans
- Elevations
- Sections
- Large Scale Drawings: plans, elevations, sections (NOT details)
- Details
- Schedules and Diagrams





### Sample Questions

Sample #1-Architectural Plan Question:

- In the OR Room, the height of SS Wainscot is \_\_\_\_\_
- a) 5'-0"
- b) 3'–2"
- c) 4'-6"
- d) 4'-0"

• How to look for the response?



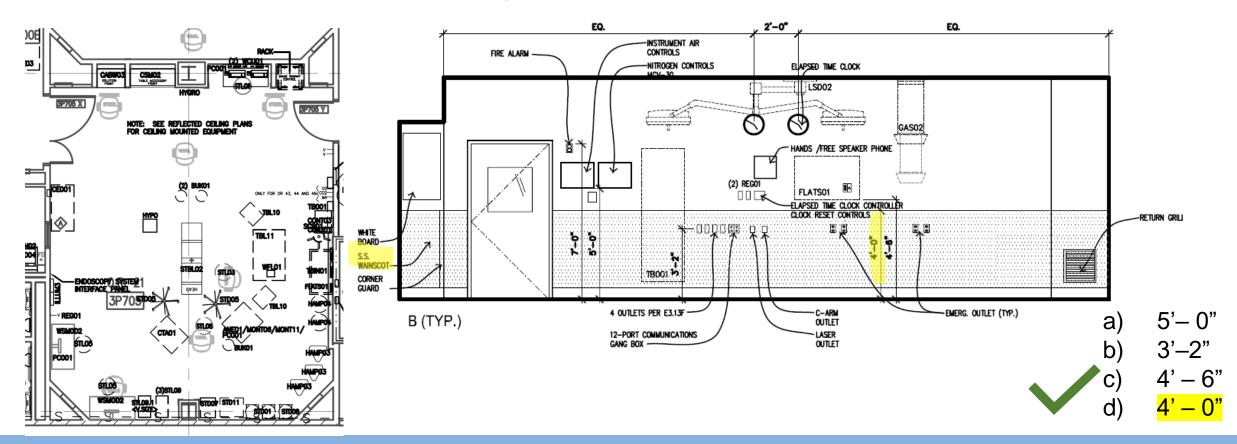




Where to find internal wall height?

- In the floor plan you cannot find the height.
- Interior elevation shows the height





Inspection Services Unit



## Poll question

Can IOR Class B inspect and approve structural elements?

- o Yes
- **No**





## Poll question

Can IOR Class B inspect and approve structural elements?

- o Yes
- o <mark>No</mark>





## How to be a strong IOR IOR strengths & weaknesses





- How to be a strong IOR- IOR strengths & weaknesses
  - Know the code
  - Read Approved construction drawings and specifications
  - Communicate with hospital owner
  - Encourage pre-construction meetings
    - Identify IOR responsibilities during pre-construction
  - Construction & Inspection Schedules
  - Know your inspection schedule
    - Level of commitment per job i.e. construction with differing times (morning concrete pour)
  - Non-material changes vs. material changes
  - How to review amended construction documents





## Know the code

- How to look in the code.
- CAC, CBC, CMC, CPC, CEC, ACI, NFPA.
- On Site, don't rush a response.







• Meaning of Symbols in California Code:

Symbols in the margins what indicate?

- II This symbol indicates that a change has been made to a California amendment.
- > This symbol indicates deletion of California amendment language.
- I This symbol indicates that a change has been made to ICC model code language.
- ➡ This symbol indicates deletion of ICC model code language.
- \* Text or table has been relocated to elsewhere in code. See pages v vi.
- \*\* Text or table has been relocated from elsewhere in the code. See pages v vi.





### Conflicting Provisions between Codes and Standards

- 102.1 Where there is a <u>conflict</u> between a general requirement and a specific requirement, the <u>specific requirement</u> shall be applicable.
- 102.4 Referenced Codes and Standards. The codes and standards referenced in this code shall be considered part of the <u>requirements</u> of this code to the prescribed extent of each such reference and as further regulated in Sections 102.4.1 *through* 102.4.4.
- 102.4.1 Conflicts. Where <u>conflicts</u> occur between *provisions of this code* and referenced codes and standards, the provisions of this code shall apply.
- 102.4.2 Provisions in Referenced Codes and Standards. Where the extent of the reference to a referenced code or standard includes subject matter that is within the scope of this code or the International Codes listed in Section 101.4, the provisions of this code or the International Codes listed in Section 101.4, as applicable, shall take precedence over the provisions in the referenced code or standard.





## Poll question

Where there is a conflict between a general requirement and a specific requirement, which requirement shall be applicable?

- General requirement
- Specific requirement





## Poll question

Where there is a conflict between a general requirement and a specific requirement, which requirement shall be applicable?

- o General requirement
- Specific requirement





### Read Approved construction drawings and specifications

STATE OF CALIFORNIA - HEALTH AND HUMAN SERVICES AGE

#### OFFICE OF STATEWIDE HEALTH PLANNING AND DEVELOPMENT

FACILITIES DEVELOPMENT DIVISION 2020 W. El Camino Ave., Suite 800 ~ Sacramento, California 95833 355 South Grand Avenue, Suite 1900, Los Angeles, CA 90071

www.oshpd.state.ca.us/fdd Phone (916) 440-8300 FAX (916) 324-9188 Phone (213) 897-0166 FAX (213) 897-0168

#### CHECK LIST FOR **OSHPD PLAN APPROVAL**

Name of facility, index of drawings, project scope and definition of limits of work.
 Project location plan showing project location in relation to site with building setbacks and adjacent buildings shown.
 Drawing scale and north arrows provided on plans.
 Demolition plans. Architectural, structural, mechanical, and electrical specifications, are required.

#### ARCHITECTURAL REQUIREMENTS

Site plan and floor plan showing handicapped parking, access and travel path to the project area. Floor plans drawn to scale showing room names and numbers. Rooms and corridors fully dimensioned, door and window dimensions shown or scheduled. Reflected ceiling plans showing ceiling types and ceiling construction details and ceiling heights in all areas. Finish schedule. Building sections and exterior elevation drawings. Interior elevation drawings Wall sections showing finishes, fire rating, stud size and spacing, stud gauge, and wall attachment to supporting structure. Details of cabinets, windows, doors ceilings and architectural features. Area and fire separations shown for horizontal and vertical assemblies.

#### STRUCTURAL REQUIREMENTS

- Expansion anchor testing schedule.
- Deferred approval list shown on plan set cover sheet and o a separate 8 1/2 X 11 sheet.
- Anchorage details for pipes, ducts and conduits or appropriate pre-approval reference.
- Cabinet anchorage details showing fastener size and spacing.
- Grab bar anchorage details.
- Shower seat anchorage details.
- Television bracket anchorage details, calculations required to justify the adequacy of non preapproved television brackets.



STATE OF CALIFORNIA - HEALTH AND HUMAN SERVICES AGENCY

#### OFFICE OF STATEWIDE HEALTH PLANNING AND DEVELOPMENT

FACILITIES DEVELOPMENT DIVISION 2020 W. El Camino Ave., Suite 800 ~ Sacramento, California 95833 355 South Grand Avenue, Suite 1900, Los Angeles, CA 90071

Phone (916) 440-8300 FAX (916) 324-9188 Phone (213) 897-0166 FAX (213) 897-0168

www.oshpd.state.ca.us/fdd

- Backing plate details minimum 6" X 16 gage required unless calculations are to justify a smaller size and/or gauge.
- Equipment anchorage schedule showing all hospital, mechanical, electrical and other equipment, equipment weight, dimensions and appropriate anchorage detail reference.
- Equipment anchorage details and calculations. Locations of seismic separations identified, details of service lines at these locations.

#### MECHANICAL REQUIREMENTS

- Mechanical and plumbing drawings including equipment schedules listing all mechanical equipment including filters, plumbing fixtures and trim
- Mechanical and plumbing (M / P) legends and symbols.
- Mechanical sections and elevations provided where necessary for clarity. Large-scale plans provided for congested areas such as mechanical rooms. Ductwork and piping shown and sized.
  - Location and size of soil, waste and vent stacks with connections to house drains, fixtures and equipment,
  - Size and location of domestic and HVAC hot and cold water, waste, and vent piping, including branches and risers. (Provider riser diagrams for multi-story buildings).
  - Medical gas systems identified, sized and specified.

#### ELECTRICAL REQUIREMENTS

- Emergency power system.
- Single-line diagram.
- Panel schedules with tabulated loads.
- Power plans, lighting plans, signal plans. Load calculations
- Symbol and fixture schedules with wattage

**Inspection Services Unit** 




Specifications

Construction Drawings Ser

Landscape Architecture

Architectural Structural MED Others

### **Really also specifications?**



# **7-115. Preparation of construction documents and reports.**

(a) All construction documents or reports, except as provided in (c) below shall be prepared under an architect or engineer in responsible charge. Prior to submittal to the office, the architect or engineer in responsible charge for a project shall sign every sheet of the drawings, and the title sheet, cover sheet or signature sheet of <u>specifications</u> and reports.





Specifications included in the Construction Drawings

For small projects, sheet specifications are a great alternative to the standard bound project manual.

**Options:** 

Option 1: Locating all specification information in a single location within a drawing set.

<u>Option 2</u>: Locating specification information within the portion of a drawing set applicable to a particular design discipline.





Stand alone Project Manual

•Division 1: General Requirements •Division 12: Furnishings Division 2: Existing Conditions •Division 13: Special Construction (for example, Division 3: Concrete greenhouses) Division 4: Masonry Division 14: Conveying Equipment (elevators, •Division 5: Metals escalators, lifts) Division 6: Wood, Plastics and Division 21: Fire Suppression Composites Division 22: Plumbing Division 7: Thermal and Moisture Division 23: Heating, Ventilating and Air Conditioning Protection Division 8: Openings Division 26: Electrical •Division 9: Finishes (interior finishes) Division 27: Communications •Division 10: Specialties (for example, Division 28: Electronic Safety and Security •Division 31: Earthwork signs, toilet accessories) •Division 11: Equipment (for example, Division 32: Exterior Improvements kitchen equipment) •Division 33: Utilities





## **Poll question**

What is part of the construction document?

- Construction drawings
- Specifications
- Construction drawings and Specifications





## **Poll question**

What is part of the construction document?

- Construction drawings
- Specifications
- Construction drawings and Specifications





#### Communicate with hospital owner

Who hires you? The Hospital Owner

- 7-212. Approval of hospital inspector of record for construction projects.
- (a) It is incumbent upon the hospital governing board or authority and the architect or structural engineer, or both, in responsible charge of the work, or the engineer in responsible charge of the work, to <u>select the appropriate</u> <u>inspector(s) for a project</u>.

The hospital governing board or authority shall <u>submit to the Office an application</u> <u>for each Hospital Inspector of Record proposed</u> to perform construction inspection on a specified hospital construction project. The hospital governing board or authority shall obtain <u>Office approval</u> of proposed Hospital Inspector(s) of Record prior to commencement of the hospital construction project





- Encourage pre-construction meetings
  - Once Building Permit is obtained, Kickoff meeting should be scheduled. At the Kickoff meeting, design team, including OSHPD, IOR, Owner, CM (if it is part of the project) should attend the meeting
  - Review/Discuss Project Scope
  - Review/Discuss Construction Schedule,
  - Review/Discuss Inspection Schedule
  - Identify IOR responsibilities during pre-construction
  - Goals







#### Construction & Inspection Schedules

Construction milestone

#### Know your inspection schedule

- Level of commitment per job i.e. construction with differing times (morning concrete pour)
- Construction phases

vity ID	Activity Name	OD	Start	Finish				2019					L					020							2	J21	
					Feb Mar	ir Apr M	lay Ju	in Jul	Aug	Sep O	ct No	V Dec	Jan	Feb I	Mar Ap	pr Ma	ay Jun	Jul	Aug	Sep 0	Oct N	iov De	c Jan	Feb N	lar Apr	May	un
Alameda H	ealth - OT, EVS, Seismic & Kitchen		Jan-28-19 A																								
Summary	& Milestones (Calendar Days)	483	Feb-01-19 A	Oct-28-20																							
A1280	Field Investigation - Summary	61	Feb-01-19 A	Mar-21-19		Field In	vestiga	tion - S	ummar	y																	
A1110	Award & Notice to Proceed - Milestone	0	Feb-01-19 A		Award I	& Notice t	to Proc	ceed - N	lestone	e																	
A4950	Overall Phase 1 Pre-Construction - Summary	84	Feb-01-19 A	Apr-25-19			overall	Phase '	Pre-¢	onstruc	tion - S	umma	ψ I														
A1120	Subcontracting - Summary	132	Feb-01-19 A	May-31-19				Subcont	racting	- Summ	ary																
💷 A1130	Coordination & Review Meetings - Summary	118	Feb-04-19 A	May-01-19			Coord	ination a	Revie	w Meet	ings - 1	Summa	y														
😑 A4840	Structural Upgrade & Kitchen Summary	231	Jun-03-19	Apr-30-20				-			-	-		-		<b>_</b> s	Structur	Upg	rade \$	Kitche	in Sum	mary					
📾 A1290	Overall Phase 2 Construction - Summary	514	Jun-03-19	Oct-28-20				-		-	_	_			_	-				-		Overall	Phase 2	Constr	uction -	Summa	ry
📟 A4820	OT Construction Summary	84	Jun-24-19	Oct-21-19				-		-	TO E	Constr	uction	Summ	ary												
😑 A4830	EVS Construction Summary	74	Nov-19-19	Mar-09-20							1			-	EVS	Const	truction	Summ	ary								
📟 A4850	Bridge Demo & In-Fill Summary	80	May-15-20	Sep-08-20												1				Brid	ige De	mo & I	In-Fill Su	mmary			
📟 A4940	Final Completion Phase 2 Construction - Milestone	0		Oct-28-20																	• F	inal C	ompletic	n Phas	e 2 Con	struction	- Mir
Preconstru	uction	367	Jan-28-19 A	May-15-20																							
nvestigat	tion	76	Feb-01-19 A	Mar-21-19																							
Baseline	Scope Investigation	76	Feb-01-19 A	Mar-21-19				-						-		-							-				+
A1720	Mobilize - Webcor Investigation	5	Feb-01-19 A	Feb-05-19 A	Mobiliz	ze - Webc	cor nv	estigatio																			
A1770	Above Celling INC 1 & 2 - Webcor Investigation	15	Feb-06-19 A	Mar-06-19	- A	Above Cei	ing IN	C182	Web	cor Inve	stigatio	n															
A1760	Above Ceiling EVS - Webcor Investigation	15	Feb-06-19 A	Mar-04-19	A	bove dei		S-We	bcor In	estigati	on																
A1750	Above Ceiling OT - Webcor Investigation	15	Feb-06-19 A	Feb-28-19	At	bove Ceili	ing DT	- Webo	or Inve	stigation	1																
A1740	As-Built Survey & Photo Scanning	25	Feb-06-19 A	Mar-06-19	A	As Built Su	urvey 8	Photo	Scannin	ng	-	-		-		+	-			-	-	-			-	+ +	-
A1730	Photo Doccumentation - Investigation	25	Feb-06-19 A	Mar-06-19	P P	Photo Doc	cumer	ntation -	Investo	gation																	
A2100	Med Gas Pre Demo Verification OT - Investigation	5	Feb-22-19	Feb-28-19	E M	led Gas Pi	re Der	no Verif	ication 0	OT - Inv	estigat	ion															
A2090	Concrete Scanning EVS - Investigation	5	Feb-26-19	Mar-04-19	<b>0</b> c	concrete S	Scannie	ng EVS	Invest	tigation	12																
G A2110	Pot Hole (E) Conduits & New Utility Trench, Kitchen - Investigation	5	Feb-28-19	Mar-06-19	D P	Pot Hole (I	E) Cor	nduits &	New U	tilty Tre	nch, K	itchen -	Invest	igation	0												
a A2080	Concrete Scanning INC 1 & 2 - Investigation	5	Feb-28-19	Mar-06-19		Concrete 3	Scanni	ing INC	182-	Investig	ation	-		-		-				-		-	-			$\square$	-
🖨 A1990	Concrete Scanning OT - Investigation	5	Mar-01-19	Mar-07-19		Concrete :	Scanni	ing OT -	Invest	gation																	
🚍 A1980	Baseline Air Balance, All Areas - Investigation	10	Mar-08-19	Mar-21-19		Baseline	e Ar B	alance,	All Area	s - Inve	stigatio	n															
E Design, C	Coordination & OSHPD	362	Jan-29-19 A	May-15-20			1				-																
Design F	Review & Coordination	151	Feb-04-19 A	Jul-15-19																							
A1810	OSHPD Initial Meetings (RCO, ACO, DSE, FLSO - Design Review	5	Feb-04-19 A	Apr-01-19		OSHF	PD Init	alMeet	ings (R)	CO. AC	O. DS	E. FLSO	3 - De	sign R	view	+	-			-	-	-			-	+ +	-
A1780	Design & Specification Construbility Review - Design Review		Feb-04-19 A							trubility																	
A1830	Document Update For Buy Out - Design Review		Feb-05-19 A							Out - I																	
A1790	ADA Review - Design Review	1	Feb-05-19 A	Mar-25-19		ADAR	eview.	- Design	Revie	N																	
A1820	Scope Verification & Coordination For Buy Out - Design Review	-	Feb-06-19 A							ination I	For Bu	v Out -	Desig	Revie	W												
A1800	IOR & TIO Coordination Planning - Design Review		Mar-19-19	Mar-25-19		IORS			-		-					+	-			-	-	-	-		-	++	-
A4780	Trade / BIM Coordination - Design Review	-	Jun-03-19	Jul-15-19		1000	-	-		BIMC	-			Review	ý.												
	Coordination (EHS, Security, Engineering, IC, Planning/Construction)		Jan-29-19 A									1	1	1	2												
A1850	User Group Relocation Planning & Egress Planning - Hospital Coordination		Jan-29-19 A			User Gro		location	Piann	a & Fo	ress P	annina	How	tal Cr	ordina	tion											
A1860	IC / ILSM Development - Hospital Coordination		Feb-04-19 A							ospital C	2.1		1.00	1		1											
A1860	MOP & System Disruption Coordination - Hospital Coordination		Apr-26-19	Mar-27-19 May-23-19		IC IL				isruptio					-		-			-		-	+		-	++	-
A1840	Department Notifications - Hospital Coordination			May-23-19 May-31-19						tification					ourdin	sudU.											
A1870		-	May-24-19 Jun-03-19	n18y-31-19						I To Sta		1			Andle	2.0		laws		rdin at a							
A1910	Facility Approval To Start Construction - OT, Inc 1 And Inc 2 Projects - Hospital Coordination OT Project Completion - OT & ST Relocate To New Space - Hospital Coordination		Jun-03-19 Nov-12-19	Nov-18-19			1	- alcinty A	prova	10 518												nite o	oordinat				
		-	Nov-12-19 Nov-19-19	1401-18-19													Vacate							on			
A3070 A3430	EVS Project Start After OT Has Vacated Space - Hospital Coordination EVS Project Complete - EVS Relocate To New Space - Hospital Coordination	-	Nov-19-19 Mar-31-20			1 1						EVS	Loled	start				e spa	he - Let	spraid	Coolgi	nason				Indination	

Inspection Services Unit



Are Construction schedule and Inspection Schedule the same? • Yes

• **No** 





Are Construction schedule and Inspection Schedule the same?
 Yes
 No





#### Non-material changes vs. material changes

Architect's Supplemental Instruction(ASI) not materially alter the work

- 1. Clarification of plans and specifications
- 2. Construction means and methods
- 3. Substitution of equipment, products, or materials.
- 4. New details that are based on other approved details
- 5. Final routing configurations
- 6. Dimensional changes to rooms that do not affect code
- 7. Relocation of doors, windows, electrical switches and outlets, plumbing fixtures, etc., that do not require additional changes
- 8. Relocation or reconfiguration of cabinetry that does not affect code required





#### Non-material changes vs. material changes

Amended Construction Documents (ACD) materially alter the work

CAC 7-153 (a) Only changes that materially alter the work shall be submitted to the Office for review and approval as amended construction documents

1. Amended construction documents. Changes or alterations of the approved construction documents

#### Always compare the approved document with the ASI and ACD. See the difference





Which document needs to be issued for Material changes?

- Architect's Supplemental Instruction(ASI)
- Amended Construction Documents (ACD)





Which document needs to be issued for Material changes?

- Architect's Supplemental Instruction(ASI)
- Amended Construction Documents (ACD)





## **IORs and nonperformance**

- OSHPD field monitoring
- IOR suspension or revocation (CAC 7-214)





# IOR Knowledge

- The IOR should be thoroughly familiar with the following:
- Part I, Chapter 7 of the Administrative Codes
- Policy Intent Notices (PINs) appropriate for the project
- Applicable Code Application Notices (CANs)
- Contract Document requirements
- Project schedules
- **Project contracts**
- Applicable codes and standards
- Approved submittals
- All instructions or clarifications issued by the design Professional of Record
- Requirements for testing and inspections
- Hospital procedures for notifications and special requirements
- Temporary barriers and egress requirements as appropriate for the project





## IOR Knowledge

- Infection control policies and work practices to reduce risk of exposure to infectious organisms during demolition, remodel, and construction
- The various parties involved with the project
- Emergency procedures
- Safety requirements for construction and the facility
- All of the Authorities Having Jurisdiction (AHJs) associated with the project that require involvement through the project start-up, duration, close-out, and finalization
- All associated design professionals as appropriate for the project
- The geotechnical services and special testing lab for the project and how to notify and schedule required inspections and other testing as appropriate for the project
- The inspection request processes
- Approved program flexes
- Radiology physicist report
- Medical equipment
- Engineering judgments





# **IOR** Duties

## 7-145. Continuous inspection of the work.

The general duties of the IOR shall be as follows:

- The IOR shall have personal knowledge
   Continuous inspection
- 3. The IOR shall work under the direction DPOR.... in conformity with the approved construction documents.
- 4.The IOR shall maintain a file of approved construction documents on the job at all times including all reports

5. The IOR shall notify the Office: A. work is started or resumed B. At least 48 hours before completed foundation trenches C. At least 48 hours before the first placing of concrete. D. When work has been suspended for more than 2 weeks. 6. The IOR shall maintain field records 7. Keep All field records until completion (b) The IOR writing deviation to GC





## 7-147 Observation by the Office

(a) During the construction, of any health facility, the Office shall make such observation as in its judgment is necessary or proper for the enforcement of these regulations and all applicable parts of the *California Building Standards Code*. Whenever the Office finds a violation of these regulations and/or applicable parts of the *California Building Standards Code* that requires correction, the citation of the violation shall be issued to the hospital governing board or authority in writing and shall include a proper reference to the regulation or statute being violated.





#### **OSHPD** Field Monitoring

#### 7-213. Monitoring of the hospital inspector of record's performance.

When the Office determines that a Hospital Inspector of Record has violated a provision of these regulations or that the inspector is not competently or adequately providing inspection of a facility to ensure the hospital construction is in compliance with the construction documents, the Office will notify that inspector, the hospital governing board or authority, and the architect and/or engineer in responsible charge. The <u>written notification</u> will include the Office's findings, reference to the statute and/or regulation being violated, and statement of the Office's intent to issue a "stop work" order unless the violation ceases and is rectified immediately.





#### IORs and nonperformance

# IOR suspension or revocation (CAC 7-214)

#### • 7-214. Suspension or revocation of certification.

(a) A hospital inspector of record certification, issued by the Office, may be suspended or revoked...A certification may be suspended or revoked

#### (b) Grounds for suspension and/or revocation.

- (c) **Process for suspension and/or revocation.**
- (d) Suspension
- (e) Revocation
- (f) Appeal.





## IORs Good performance

- Be Responsible
- Be respectful
- Know the Code
- Know the project
- Know your duties
- Be collaborative/good communication with Owner Rep, OSHPD Field Staff, CM, GC, Designers
- Guide for Working on Projects Under OSHPD Jurisdiction





# Guest IOR David Karina





# Questions





